



PATRICK LINDSAY MEMORIAL & AMSCHEL ROTHSCHILD TROPHIES

RESULT - RACE 12

PI	No	CI	Name	Car	Year	Laps	Time	Behind	MPH	Best Lap on	MPH
1	23		Frederick HARPER	Kurtis Indy-Roadster	1957	13	14:59.12		85.31	1:07.67	11 87.19
2	26		Gareth BURNETT	Alta 2 Litre	1938/39	13	14:59.85	0.73	85.24	1:08.02	13 86.75
3	22		Simon DIFFEY	Connaught B Type	1955	13	15:05.21	6.09	84.74	1:07.87	12 86.94
4	38		Anthony BEST	Ferrari 246 F1	1960	13	15:20.95	21.83	83.29	1:08.34	8 86.34
5	3		Mark GILLIES	ERA R3A	1934	13	15:22.33	23.21	83.16	1:09.98	11 84.32 *
6	1		Duncan RICKETTS	ERA E-Type	1938	13	15:22.52	23.40	83.15	1:09.91	4 84.40
7	4		Nicholas TOPLISS	ERA R4A	1935	13	15:23.06	23.94	83.10	1:09.55	9 84.84
8	220		Michael HIBBERD	Lola MkII	1961	13	15:23.96	24.84	83.02	1:10.03	11 84.26
9	215		Crispian BESLEY	Cooper T56	1960	13	15:24.47	25.35	82.97	1:09.94	7 84.36
10	35		Paul GRANT	Cooper Bristol	1953	13	15:42.18	43.06	81.41	1:11.16	2 82.92
11	2		Tania PILKINGTON	Cooper T43	1957	13	15:55.98	56.86	80.24	1:12.43	9 81.46
12	311		Nick TAYLOR	Elva 100	1959	13	15:56.55	57.43	80.19	1:12.40	10 81.50
13	59		David WENMAN	Connaught A4	1952	13	16:08.63	1:09.51	79.19	1:13.17	8 80.64
14	29		William GRIMSHAW	Moorland Mk1	1959	13	16:08.94	1:09.82	79.16	1:12.98	12 80.85
15	121		Peter MULLEN	Osca FJ	1960	12	15:22.23	1 Lap	76.78	1:13.93	10 79.81
16	10		Robert COBDEN	Riley Falcon Special	1937	12	15:25.31	1 Lap	76.52	1:14.94	6 78.73
17	272		Nick GREWAL	Lola MkII FJ	1960	12	15:27.45	1 Lap	76.34	1:15.32	10 78.34
18	196		James RICKETTS	MG KN Special	1934	12	15:29.10	1 Lap	76.21	1:14.86	10 78.82
19	60		Julian WILTON	Cooper Bristol Mk II T23	1953	12	15:32.07	1 Lap	75.97	1:15.96	8 77.68
20	52		Craig McWILLIAM	Elva 100	1960	12	15:57.04	1 Lap	73.98	1:16.59	10 77.04
Not-Classified											
	47		Ralf EMMERLING	Gemini Mk II	1959	6	8:14.04	DNF	71.66	1:17.09	3 76.54
	224		Colin WARRINGTON	Alta Norris Special	1939	6	8:24.49	DNF	70.17	1:17.33	4 76.30

Fastest Lap

23	Frederick HARPER	Kurtis Indy-Roadster	1957						1:07.67	11	87.19
----	------------------	----------------------	------	--	--	--	--	--	---------	----	-------

*** = handicap winner

Start Time : 13:19

Silverstone

22 Apr 18 13:37


Clerk of Course:

Time Issued:


Chief Timekeeper:

THESE RESULTS ARE PROVISIONAL UNTIL THE CONCLUSION OF ANY JUDICIAL AND TECHNICAL MATTERS

Timing by HS Sports Ltd - Results and Lap Times at www.theresultslive.co.uk/vintage-sports-car-club



RACE GRID




PATRICK LINDSAY MEMORIAL & AMSCHEL ROTHSCHILD TROPHIES

RACE 12

ROW 12		196 01:23.270 James RICKETTS
ROW 11	52 01:21.780 Craig McWILLIAM	224 01:19.130 Colin WARRINGTON
ROW 10	272 01:18.810 Nick GREWAL	60 01:17.620 Julian WILTON
ROW 9	29 01:16.450 William GRIMSHAW	10 01:15.780 Robert COBDEN
ROW 8	47 01:15.640 Ralf EMMERLING	121 01:15.360 Peter MULLEN
ROW 7	59 01:14.920 David WENMAN	2 01:14.580 Tania PILKINGTON
ROW 6	311 01:14.480 Nick TAYLOR	58 01:13.940 Ian BAXTER
ROW 5	35 01:13.370 Paul GRANT	215 01:13.240 Crispian BESLEY
ROW 4	1 01:12.730 Duncan RICKETTS	220 01:12.490 Michael HIBBERD
ROW 3	3 01:11.320 Mark GILLIES	4 01:11.100 Nicholas TOPLISS
ROW 2	23 01:11.100 Frederick HARPER	26 01:10.490 Gareth BURNETT
ROW 1	38 01:10.280 Anthony BEST	22 01:10.040 Simon DIFFEY

Grid Used: Yellow Markings

POLE



PATRICK LINDSAY MEMORIAL & AMSCHEL ROTHSCHILD TROPHIES

LAP TIMES - RACE 12

1	Duncan RICKETTS									
Lap	1	2	3	4	5	6	7	8	9	10
1	1:14.33	1:11.08	1:10.57	1:09.91	1:10.50	1:10.70	1:10.43	1:10.65	1:10.38	1:10.22
11	1:10.22	1:11.99	1:11.54							
2	Tania PILKINGTON									
Lap	1	2	3	4	5	6	7	8	9	10
1	1:20.23	1:13.55	1:13.61	1:12.68	1:12.80	1:13.59	1:12.73	1:13.39	1:12.43	1:12.63
11	1:12.78	1:12.68	1:12.88							
3	Mark GILLIES									
Lap	1	2	3	4	5	6	7	8	9	10
1	1:15.56	1:10.41	1:11.30	1:10.43	1:10.04	1:10.22	1:10.36	1:10.19	1:10.29	1:10.38
11	1:09.98	1:12.01	1:11.16							
4	Nicholas TOPLISS									
Lap	1	2	3	4	5	6	7	8	9	10
1	1:15.94	1:10.58	1:09.97	1:10.08	1:10.20	1:10.74	1:10.77	1:11.92	1:09.55	1:09.98
11	1:10.23	1:12.00	1:11.10							
10	Robert COBDEN									
Lap	1	2	3	4	5	6	7	8	9	10
1	1:19.89	1:16.45	1:17.79	1:17.25	1:17.48	1:14.94	1:15.54	1:16.99	1:15.61	1:16.68
11	1:18.56	1:18.13								
22	Simon DIFFEY									
Lap	1	2	3	4	5	6	7	8	9	10
1	1:14.82	1:09.91	1:09.70	1:08.45	1:08.69	1:10.00	1:08.62	1:08.53	1:08.28	1:09.54
11	1:08.05	1:07.87	1:12.75							
23	Frederick HARPER									
Lap	1	2	3	4	5	6	7	8	9	10
1	1:11.54	1:11.70	1:10.27	1:09.71	1:08.90	1:08.56	1:08.81	1:09.19	1:08.28	1:08.39
11	1:07.67	1:07.71	1:08.39							
26	Gareth BURNETT									
Lap	1	2	3	4	5	6	7	8	9	10
1	1:12.46	1:10.43	1:09.17	1:08.88	1:08.83	1:08.88	1:09.39	1:08.56	1:08.58	1:09.39
11	1:08.20	1:09.06	1:08.02							
29	William GRIMSHAW									
Lap	1	2	3	4	5	6	7	8	9	10
1	1:21.09	1:15.45	1:14.92	1:14.86	1:14.73	1:13.63	1:13.27	1:13.91	1:13.95	1:13.38
11	1:13.69	1:12.98	1:13.08							
35	Paul GRANT									
Lap	1	2	3	4	5	6	7	8	9	10
1	1:17.21	1:11.16	1:11.73	1:11.90	1:12.13	1:11.93	1:11.95	1:12.18	1:11.95	1:12.39
11	1:12.41	1:12.45	1:12.79							

38	Anthony BEST									
Lap	1	2	3	4	5	6	7	8	9	10
1	1:14.76	1:09.38	1:09.92	1:09.58	1:09.06	1:08.97	1:08.92	1:08.34	1:08.37	1:09.69
11	1:08.52	1:24.88	1:10.56							
47	Ralf EMMERLING									
Lap	1	2	3	4	5	6	7	8	9	10
1	1:21.92	1:17.20	1:17.09	1:19.82	1:21.84	1:36.17				
52	Craig McWILLIAM									
Lap	1	2	3	4	5	6	7	8	9	10
1	1:30.69	1:20.83	1:19.41	1:19.09	1:19.49	1:20.70	1:20.49	1:17.27	1:18.30	1:16.59
11	1:16.70	1:17.48								
59	David WENMAN									
Lap	1	2	3	4	5	6	7	8	9	10
1	1:22.69	1:14.96	1:14.30	1:14.65	1:14.82	1:13.71	1:13.28	1:13.17	1:13.71	1:13.23
11	1:13.24	1:13.34	1:13.53							
60	Julian WILTON									
Lap	1	2	3	4	5	6	7	8	9	10
1	1:24.04	1:17.79	1:17.97	1:16.82	1:17.93	1:16.07	1:16.49	1:15.96	1:17.24	1:16.57
11	1:18.88	1:16.31								
121	Peter MULLEN									
Lap	1	2	3	4	5	6	7	8	9	10
1	1:26.85	1:18.22	1:17.10	1:16.72	1:17.60	1:15.25	1:14.85	1:15.29	1:16.61	1:13.93
11	1:14.54	1:15.27								
196	James RICKETTS									
Lap	1	2	3	4	5	6	7	8	9	10
1	1:25.93	1:18.31	1:16.30	1:16.39	1:17.96	1:17.17	1:15.96	1:15.49	1:17.53	1:14.86
11	1:17.27	1:15.93								
215	Crispian BESLEY									
Lap	1	2	3	4	5	6	7	8	9	10
1	1:16.89	1:10.80	1:10.73	1:10.48	1:11.03	1:10.87	1:09.94	1:10.55	1:10.52	1:10.46
11	1:10.04	1:10.97	1:11.19							
220	Michael HIBBERD									
Lap	1	2	3	4	5	6	7	8	9	10
1	1:17.40	1:10.98	1:10.80	1:10.23	1:10.09	1:10.22	1:10.28	1:10.59	1:10.59	1:10.63
11	1:10.03	1:10.70	1:11.42							
224	Colin WARRINGTON									
Lap	1	2	3	4	5	6	7	8	9	10
1	1:25.49	1:18.48	1:17.39	1:17.33	1:20.35	1:45.45				
272	Nick GREWAL									
Lap	1	2	3	4	5	6	7	8	9	10
1	1:24.72	1:16.84	1:17.19	1:16.11	1:17.32	1:16.39	1:17.24	1:15.85	1:17.13	1:15.32
11	1:16.90	1:16.44								
311	Nick TAYLOR									
Lap	1	2	3	4	5	6	7	8	9	10

1	1:20.63	1:13.55	1:13.45	1:12.84	1:12.62	1:13.64	1:12.69	1:13.46	1:12.59	1:12.40
11	1:12.67	1:12.92	1:13.09							

Lap Chart

PATRICK LINDSAY MEMORIAL & AMSCHEL ROTHSCHILD TROPHIES - RACE 12

Lap 1		Lap 2		Lap 3		Lap 4		Lap 5		Lap 6		Lap 7		Lap 8		Lap 9		Lap 10	
No	Time	No	Time	No	Time	No	Time	No	Time	No	Time	No	Time	No	Time	No	Time	No	Time
23	1:11.54	26	2:22.89	26	3:32.06	26	4:40.94	26	5:49.77	26	6:58.65	26	8:08.04	26	9:16.60	26	10:25.18	26	11:34.57
26	1:12.46	23	2:23.24	23	3:33.51	22	4:42.88	22	5:51.57	23	7:00.68	23	8:09.49	23	9:18.68	23	10:26.96	23	11:35.35
1	1:14.33	38	2:24.14	38	3:34.06	23	4:43.22	23	5:52.12	22	7:01.57	22	8:10.19	22	9:18.72	22	10:27.00	22	11:36.54
38	1:14.76	22	2:24.73	22	3:34.43	38	4:43.64	38	5:52.70	38	7:01.67	52	8:10.21 *1	38	9:18.93	38	10:27.30	38	11:36.99
22	1:14.82	1	2:25.41	1	3:35.98	1	4:45.89	1	5:56.39	1	7:07.09	38	8:10.59	1	9:28.17	1	10:38.55	121	11:38.49 *1
3	1:15.56	3	2:25.97	4	3:36.49	4	4:46.57	4	5:56.77	4	7:07.51	47	8:14.04 *1	3	9:28.51	3	10:38.80	272	11:38.79 *1
4	1:15.94	4	2:26.52	3	3:37.27	3	4:47.70	3	5:57.74	3	7:07.96	1	8:17.52	4	9:30.20	4	10:39.75	60	11:40.31 *1
215	1:16.89	215	2:27.69	215	3:38.42	215	4:48.90	220	5:59.50	220	7:09.72	4	8:18.28	220	9:30.59	220	10:41.18	196	11:41.04 *1
35	1:17.21	35	2:28.37	220	3:39.18	220	4:49.41	215	5:59.93	215	7:10.80	3	8:18.32	52	9:30.70 *1	215	10:41.81	1	11:48.77
220	1:17.40	220	2:28.38	35	3:40.10	35	4:52.00	35	6:04.13	35	7:16.06	220	8:20.00	215	9:31.29	52	10:47.97 *1	3	11:49.18
10	1:19.89	2	2:33.78	2	3:47.39	2	5:00.07	2	6:12.87	2	7:26.46	215	8:20.74	35	9:40.19	35	10:52.14	4	11:49.73
2	1:20.23	311	2:34.18	311	3:47.63	311	5:00.47	311	6:13.09	311	7:26.73	224	8:24.49 *1	2	9:52.58	2	11:05.01	220	11:51.81
311	1:20.63	10	2:36.34	29	3:51.46	29	5:06.32	29	6:21.05	29	7:34.68	35	8:28.01	311	9:52.88	311	11:05.47	215	11:52.27
29	1:21.09	29	2:36.54	59	3:51.95	59	5:06.60	59	6:21.42	59	7:35.13	2	8:39.19	59	10:01.58	59	11:15.29	35	12:04.53
47	1:21.92	59	2:37.65	10	3:54.13	10	5:11.38	10	6:28.86	10	7:43.80	311	8:39.42	29	10:01.86	29	11:15.81	52	12:06.27 *1
59	1:22.69	47	2:39.12	47	3:56.21	272	5:14.86	272	6:32.18	272	7:48.57	29	8:47.95	10	10:16.33	10	11:31.94	2	12:17.64
60	1:24.04	272	2:41.56	272	3:58.75	47	5:16.03	60	6:34.55	60	7:50.62	59	8:48.41	272	10:21.66			311	12:17.87
272	1:24.72	60	2:41.83	60	3:59.80	60	5:16.62	196	6:34.89	121	7:51.74	10	8:59.34	121	10:21.88			59	12:28.52
224	1:25.49	224	2:43.97	196	4:00.54	196	5:16.93	121	6:36.49	196	7:52.06	272	9:05.81	60	10:23.07			29	12:29.19
196	1:25.93	196	2:44.24	224	4:01.36	224	5:18.69	47	6:37.87			121	9:06.59	196	10:23.51				
121	1:26.85	121	2:45.07	121	4:02.17	121	5:18.89	224	6:39.04			60	9:07.11						
52	1:30.69	52	2:51.52	52	4:10.93	52	5:30.02	52	6:49.51			196	9:08.02						

Lap Chart

PATRICK LINDSAY MEMORIAL & AMSCHEL ROTHSCHILD TROPHIES - RACE 12

Lap 11		Lap 12		Lap 13		Lap 14		Lap 15		Lap 16		Lap 17		Lap 18		Lap 19		Lap 20	
No	Time	No	Time	No	Time	No	Time	No	Time	No	Time	No	Time	No	Time	No	Time	No	Time
26	12:42.77	23	13:50.73	23	14:59.12														
23	12:43.02	26	13:51.83	26	14:59.85														
22	12:44.59	22	13:52.46	22	15:05.21														
38	12:45.51	121	14:06.96 *1	38	15:20.95														
10	12:48.62 *1	10	14:07.18 *1	121	15:22.23 *1														
121	12:52.42 *1	38	14:10.39	3	15:22.33														
272	12:54.11 *1	1	14:10.98	1	15:22.52														
196	12:55.90 *1	272	14:11.01 *1	4	15:23.06														
60	12:56.88 *1	3	14:11.17	220	15:23.96														
1	12:58.99	4	14:11.96	215	15:24.47														
3	12:59.16	220	14:12.54	10	15:25.31 *1														
4	12:59.96	196	14:13.17 *1	272	15:27.45 *1														
220	13:01.84	215	14:13.28	196	15:29.10 *1														
215	13:02.31	60	14:15.76 *1	60	15:32.07 *1														
35	13:16.94	35	14:29.39	35	15:42.18														
52	13:22.86 *1	52	14:39.56 *1	2	15:55.98														
2	13:30.42	2	14:43.10	311	15:56.55														
311	13:30.54	311	14:43.46	52	15:57.04 *1														
59	13:41.76	59	14:55.10	59	16:08.63														
29	13:42.88	29	14:55.86	29	16:08.94														