



**DARLEY MOOR
MOTOR CYCLE
ROAD RACING CLUB**

RESULTS

6th MAY 2012

RESULTS BY



**HS Sports Ltd
Unit 5, Radnor Park Industrial Estate
Congleton, Cheshire CW12 4XN
Tel. +44 (0)1260 275708
Fax +44 (0)1260 278352
www.hssports.co.uk**



PEAK CUP RESULT - RACE 1

SUPPORTED BY ALLOY WHEEL CENTRE OF RUGELEY

Pl	No	Cl	Name	Machine	Laps	Time	Behind	MPH	Best Lap on	MPH
1	4	PC	Jim HODSON	Yamaha 1000	8	7:50.31		91.85	57.48	3 93.95
2	42	PC	Louis TURNER-LAURENT	BMW 1000	8	7:59.83	9.52	90.03	58.76	6 91.90
3	18	PC	Lee VERNON	BMW 1000	8	8:00.95	10.64	89.82	58.74	5 91.93
4	86	PC	Phil WORTHINGTON	Suzuki 1000	8	8:01.13	10.82	89.79	58.55	6 92.23
5	46	PC	Richard WARDLE	Kawasaki 600	8	8:06.16	15.85	88.86	58.89	5 91.70
6	44	PC	Rob HODSON	Yamaha 600	8	8:07.34	17.03	88.64	58.87	8 91.73
7	60	PC	Phil GIBBON	Honda 600	8	8:19.17	28.86	86.54	59.44	5 90.85
8	36	PC	Jamie PEARSON	Honda 1000	8	8:19.34	29.03	86.51	59.88	8 90.18
9	337	PC	Jamie MEDHURST	Kawasaki 1000	8	8:22.12	31.81	86.04	1:01.12	5 88.35
10	6	PC	Jim BARNETT	Suzuki 600	8	8:28.76	38.45	84.91	1:01.95	2 87.17
11	911	PC	Adam SHERIFF	Yamaha 1000	8	8:29.31	39.00	84.82	1:01.77	3 87.42
12	27	PC	Adam REDDING	Suzuki 600	8	8:29.93	39.62	84.72	1:02.06	5 87.01
13	16	PC	Dean CULLEY	Yamaha 1000	8	8:30.63	40.32	84.60	1:01.60	7 87.66
14	80	PC	Jarvis ADAMS	Honda 600	8	8:31.42	41.11	84.47	1:02.23	3 86.77
15	26	PC	Steve MELLOR	Kawasaki 600	8	8:39.36	49.05	83.18	1:03.37	6 85.21
16	176	PC	Ian MORGAN	Yamaha 1000	8	8:39.42	49.11	83.17	1:02.33	3 86.64
17	9	PC	Gavin HEATH	Yamaha 1000	P9	8:39.99	49.68	83.08	1:02.92	2 85.82
18	11	PC	Anthony PORTER	Honda 600	8	8:41.86	51.55	82.78	1:02.58	8 86.29
19	2	PC	Ashley MEDHURST	Yamaha 1000	8	8:55.24	1:04.93	80.71	1:04.03	2 84.34
20	24	PC	Tom FEELEY	Kawasaki	8	8:55.84	1:05.53	80.62	1:04.92	2 83.18
21	96	PC	Simon GIBBONS	Honda 1000	7	7:55.77	1 Lap	79.45	1:04.63	7 83.55
22	69	PC	Richard ANDREWS	Kawasaki 600	7	7:59.57	1 Lap	78.82	1:06.17	6 81.61
23	122	PC	Brian SUDDS	Yamaha 600	7	8:08.64	1 Lap	77.36	1:06.20	6 81.57
Not-Classified										
20	PC	Jamie HODSON	Yamaha 600	5	5:30.37	DNF	81.73	1:02.23	5	86.77
95	PC	Danny SMITH	Yamaha 1000	3	3:09.36	DNF	85.55	1:00.43	2	89.36
78	PC	Steve HALL	Suzuki 600	1	1:15.27	DNF	71.74	1:08.64	1	78.67
67	PC	Steven GALLIMORE	Honda 600	1	1:18.27	DNF	68.99	1:11.45	1	75.58
Fastest Lap										
4	PC	Jim HODSON	Yamaha 1000						57.48	3 93.95

Race Qualifying Time - 8:37.34 (PC)

Start Time : 11:27

HS Sports Timing and Results Systems - www.hssports.co.uk

07 May 12 11:37

Clerk of Course :

Time Issued :

Chief Timekeeper : Ken Cooper

THESE RESULTS REMAIN PROVISIONAL FOR A MINIMUM OF 30 MINUTES FROM THE TIME OF ISSUE

PEAK CUP

LAP TIMES - RACE 1

2	Ashley MEDHURST										
	Lap	1	2	3	4	5	6	7	8	9	10
	1	1:14.28	1:04.03	1:04.84	1:05.13	1:04.72	1:05.55	1:04.42	1:05.43		
4	Jim HODSON										
	Lap	1	2	3	4	5	6	7	8	9	10
	1	59.03	57.74	57.48	57.60	57.94	58.17	58.61	58.52		
6	Jim BARNETT										
	Lap	1	2	3	4	5	6	7	8	9	10
	1	1:06.31	1:01.95	1:02.06	1:02.27	1:02.45	1:02.39	1:02.79	1:02.56		
9	Gavin HEATH										
	Lap	1	2	3	4	5	6	7	8	9	10
	1	1:09.08	1:02.92	1:03.03	1:03.30	1:03.58	1:03.37	1:04.55	1:03.50		
11	Anthony PORTER										
	Lap	1	2	3	4	5	6	7	8	9	10
	1	1:10.80	1:03.89	1:03.70	1:03.91	1:04.24	1:02.75	1:03.43	1:02.58		
16	Dean CULLEY										
	Lap	1	2	3	4	5	6	7	8	9	10
	1	1:06.78	1:03.98	1:03.31	1:02.73	1:02.74	1:01.71	1:01.60	1:01.97		
18	Lee VERNON										
	Lap	1	2	3	4	5	6	7	8	9	10
	1	1:01.12	59.82	59.26	58.91	58.74	58.78	59.20	59.47		
20	Jamie HODSON										
	Lap	1	2	3	4	5	6	7	8	9	10
	1	1:14.15	1:02.94	1:02.24	1:02.76	1:02.23					
24	Tom FEELEY										
	Lap	1	2	3	4	5	6	7	8	9	10
	1	1:10.68	1:04.92	1:05.39	1:05.41	1:05.66	1:04.94	1:05.51	1:06.22		
26	Steve MELLOR										
	Lap	1	2	3	4	5	6	7	8	9	10
	1	1:07.62	1:03.61	1:03.66	1:03.41	1:03.65	1:03.37	1:03.96	1:03.99		
27	Adam REDDING										
	Lap	1	2	3	4	5	6	7	8	9	10
	1	1:06.56	1:02.74	1:02.37	1:02.47	1:02.06	1:02.12	1:02.18	1:03.28		
36	Jamie PEARSON										
	Lap	1	2	3	4	5	6	7	8	9	10
	1	1:04.55	1:01.71	1:01.04	1:01.85	1:01.96	1:01.05	1:01.39	59.88		
42	Louis TURNER-LAURENT										
	Lap	1	2	3	4	5	6	7	8	9	10
	1	1:00.62	59.54	59.25	59.20	59.04	58.76	59.18	58.91		

44	Rob HODSON										
	Lap	1	2	3	4	5	6	7	8	9	10
	1	1:02.20	1:00.66	1:00.76	1:00.39	1:00.14	59.73	59.11	58.87		
46	Richard WARDLE										
	Lap	1	2	3	4	5	6	7	8	9	10
	1	1:02.47	1:00.06	1:00.33	59.14	58.89	59.60	59.76	1:00.36		
60	Phil GIBBON										
	Lap	1	2	3	4	5	6	7	8	9	10
	1	1:07.80	1:01.71	1:02.52	1:00.07	59.44	59.77	1:00.76	59.82		
67	Steven GALLIMORE										
	Lap	1	2	3	4	5	6	7	8	9	10
	1	1:11.45									
69	Richard ANDREWS										
	Lap	1	2	3	4	5	6	7	8	9	10
	1	1:12.45	1:06.89	1:06.80	1:06.90	1:06.76	1:06.17	1:06.63			
78	Steve HALL										
	Lap	1	2	3	4	5	6	7	8	9	10
	1	1:08.64									
80	Jarvis ADAMS										
	Lap	1	2	3	4	5	6	7	8	9	10
	1	1:06.75	1:03.34	1:02.23	1:02.36	1:02.69	1:02.27	1:02.87	1:02.61		
86	Phil WORTHINGTON										
	Lap	1	2	3	4	5	6	7	8	9	10
	1	1:01.86	59.53	59.22	59.13	58.82	58.55	58.95	59.47		
95	Danny SMITH										
	Lap	1	2	3	4	5	6	7	8	9	10
	1	1:01.17	1:00.43	1:02.62							
96	Simon GIBBONS										
	Lap	1	2	3	4	5	6	7	8	9	10
	1	1:14.35	1:06.79	1:05.84	1:05.53	1:05.86	1:05.12	1:04.63			
122	Brian SUDDS										
	Lap	1	2	3	4	5	6	7	8	9	10
	1	1:13.86	1:08.42	1:08.13	1:09.42	1:07.66	1:06.20	1:07.84			
176	Ian MORGAN										
	Lap	1	2	3	4	5	6	7	8	9	10
	1	1:09.81	1:02.96	1:02.33	1:03.14	1:03.62	1:03.33	1:03.68	1:03.69		
337	Jamie MEDHURST										
	Lap	1	2	3	4	5	6	7	8	9	10
	1	1:03.62	1:02.29	1:01.67	1:01.92	1:01.12	1:01.23	1:02.42	1:01.99		
911	Adam SHERIFF										
	Lap	1	2	3	4	5	6	7	8	9	10
	1	1:05.76	1:02.99	1:01.77	1:02.68	1:01.90	1:02.40	1:02.50	1:03.06		

Lap Chart

PEAK CUP - RACE 1

Lap 1		Lap 2		Lap 3		Lap 4		Lap 5		Lap 6		Lap 7		Lap 8		Lap 9		Lap 10	
No	Time	No	Time	No	Time	No	Time	No	Time	No	Time	No	Time	No	Time	No	Time	No	Time
4	1:04.25	4	2:01.99	4	2:59.47	4	3:57.07	4	4:55.01	4	5:53.18	4	6:51.79	4	7:50.31				
42	1:05.95	42	2:05.49	42	3:04.74	42	4:03.94	42	5:02.98	122	5:54.60 *1	69	6:52.94 *1	96	7:55.77 *1				
95	1:06.31	18	2:06.59	18	3:05.85	18	4:04.76	18	5:03.50	42	6:01.74	122	7:00.80 *1	69	7:59.57 *1				
18	1:06.77	95	2:06.74	86	3:06.21	86	4:05.34	86	5:04.16	18	6:02.28	42	7:00.92	42	7:59.83				
86	1:07.46	86	2:06.99	46	3:08.41	46	4:07.55	46	5:06.44	86	6:02.71	18	7:01.48	18	8:00.95				
44	1:07.68	46	2:08.08	44	3:09.10	44	4:09.49	44	5:09.63	46	6:06.04	86	7:01.66	86	8:01.13				
46	1:08.02	44	2:08.34	95	3:09.36	36	4:15.06	337	5:16.48	44	6:09.36	46	7:05.80	46	8:06.16				
337	1:09.48	337	2:11.77	36	3:13.21	337	4:15.36	36	5:17.02	337	6:17.71	44	7:08.47	44	8:07.34				
36	1:10.46	36	2:12.17	337	3:13.44	6	4:18.57	60	5:18.82	36	6:18.07	60	7:19.35	122	8:08.64 *1				
911	1:12.01	6	2:14.24	6	3:16.30	60	4:19.38	6	5:21.02	60	6:18.59	36	7:19.46	60	8:19.17				
6	1:12.29	911	2:15.00	911	3:16.77	911	4:19.45	911	5:21.35	6	6:23.41	337	7:20.13	36	8:19.34				
16	1:12.59	27	2:15.45	27	3:17.82	27	4:20.29	27	5:22.35	911	6:23.75	6	7:26.20	337	8:22.12				
27	1:12.71	80	2:16.39	80	3:18.62	80	4:20.98	80	5:23.67	27	6:24.47	911	7:26.25	6	8:28.76				
80	1:13.05	16	2:16.57	60	3:19.31	16	4:22.61	16	5:25.35	80	6:25.94	27	7:26.65	911	8:29.31				
26	1:13.71	60	2:16.79	16	3:19.88	26	4:24.39	26	5:28.04	16	6:27.06	16	7:28.66	27	8:29.93				
60	1:15.08	26	2:17.32	26	3:20.98	9	4:24.99	9	5:28.57	26	6:31.41	80	7:28.81	16	8:30.63				
78	1:15.27	9	2:18.66	9	3:21.69	176	4:25.10	176	5:28.72	9	6:31.94	26	7:35.37	80	8:31.42				
9	1:15.74	176	2:19.63	176	3:21.96	20	4:28.14	20	5:30.37	176	6:32.05	176	7:35.73	26	8:39.36				
176	1:16.67	11	2:21.25	11	3:24.95	11	4:28.86	11	5:33.10	11	6:35.85	9	7:36.49	176	8:39.42				
11	1:17.36	24	2:22.71	20	3:25.38	24	4:33.51	24	5:39.17	24	6:44.11	11	7:39.28	9	8:39.99				
24	1:17.79	20	2:23.14	24	3:28.10	2	4:35.12	2	5:39.84	2	6:45.39	24	7:49.62	11	8:41.86				
67	1:18.27	2	2:25.15	2	3:29.99	69	4:40.01	96	5:46.02	96	6:51.14	2	7:49.81	2	8:55.24				
69	1:19.42	69	2:26.31	69	3:33.11	96	4:40.16	69	5:46.77					24	8:55.84				
20	1:20.20	96	2:28.79	96	3:34.63	122	4:46.94												
122	1:20.97	122	2:29.39	122	3:37.52														
2	1:21.12																		
96	1:22.00																		



LIGHTWEIGHTS & 125cc

RESULT - RACE 2 / 2A

SUPPORTED BY GRAHAM THOMAS & LUSCOMBE CONSULTING

Pl	No	Cl	Name	Machine	Laps	Time	Behind	MPH	Best Lap on	MPH
1	35	LW	Adam HOARE	Honda	8	8:33.71		84.09	1:02.32	7 86.65
2	72	GP	Ricky TARREN	Honda 125	8	8:57.06	23.35	80.44	1:04.97	6 83.12
3	55	GP	Lee SHALLCROSS	Honda 125	8	9:03.47	29.76	79.49	1:06.12	5 81.67
4	43	LW	Ben PALMER	Kawasaki	8	9:07.81	34.10	78.86	1:06.48	8 81.23
5	17	GP	Paul HEDISON	Honda	8	9:09.69	35.98	78.59	1:06.74	4 80.91
6	52	LW	Ron SOAR	Kawasaki	8	9:29.45	55.74	75.86	1:09.19	4 78.05
7	17	LW	Dave HEDISON	Honda 250	8	9:48.60	1:14.89	73.39	1:11.00	1 76.06
8	81	LW	Wez PEARCE	Yamaha	7	8:36.70	1 Lap	73.16	1:10.87	5 76.20
9	112	125	James NAGY	Aprilia 125	7	8:37.94	1 Lap	72.98	1:11.63	7 75.39
10	1	125	David CARSON	Aprilia	7	8:38.13	1 Lap	72.95	1:11.80	6 75.21
11	153	LW	Peter HENWOOD	Kawasaki 400	7	8:56.04	1 Lap	70.52	1:13.22	6 73.75
12	22	125	Jordan RUSHBY	Aprilia	7	9:02.54	1 Lap	69.67	1:13.54	7 73.43
13	28	125	Kennan ARMSTRONG	Aprilia	7	9:02.81	1 Lap	69.64	1:15.42	7 71.60
14	79	LW	Matthew BURROWS	Honda	7	9:12.69	1 Lap	68.39	1:16.68	2 70.42
15	58	125	Cameron LEE	Aprilia	7	9:13.88	1 Lap	68.25	1:15.89	5 71.16
16	74	125	Joey THOMPSON	Aprilia 125	7	9:22.84	1 Lap	67.16	1:17.43	2 69.74
17	85	GP	Kane HUDSON	Honda	7	9:44.38	1 Lap	64.68	1:19.94	7 67.55
18	7	125	Christopher TAYLOR	Conti 80	7	9:45.53	1 Lap	64.56	1:19.26	7 68.13
19	303	125	Aiden WALKER	Aprilia	7	9:45.69	1 Lap	64.54	1:19.66	6 67.79
20	77	125	Graham GREEN	Aprilia 125	5	9:11.36	3 Laps	48.97	1:42.11	3 52.88

Not-Classified

30	125	William GREEN	Aprilia	0		Starter
----	-----	---------------	---------	---	--	---------

Fastest Lap

35	LW	Adam HOARE	Honda			1:02.32	7	86.65
72	GP	Ricky TARREN	Honda 125			1:04.97	6	83.12
112	125	James NAGY	Aprilia 125			1:11.63	7	75.39

Race Qualifying Time - 9:25.08 (LW)

Race Qualifying Time - 9:50.77 (GP)

Start Time : 11:42

HS Sports Timing and Results Systems - www.hssports.co.uk

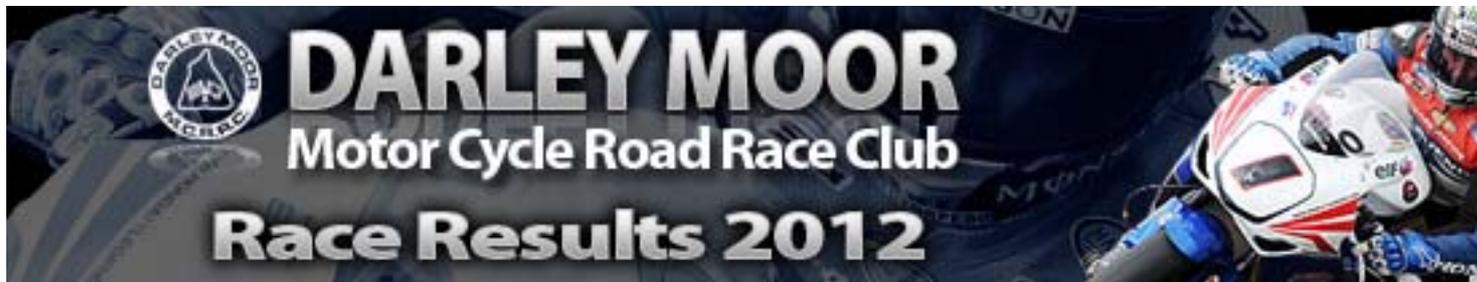
07 May 12 11:55

Clerk of Course :

Time Issued :

Chief Timekeeper : Ken Cooper

THESE RESULTS REMAIN PROVISIONAL FOR A MINIMUM OF 30 MINUTES FROM THE TIME OF ISSUE



CLASS RESULT - RACE 2 / 2A

FORMULA 125

SUPPORTED BY GRAHAM THOMAS & LUSCOMBE CONSULTING

PI	No	CI	Name	Machine	Laps	Time	MPH	Best Lap on	MPH
1	112	125	James NAGY	Aprilia 125	7	8:37.94	72.98	1:11.63	7 75.39
2	1	125	David CARSON	Aprilia	7	8:38.13	72.95	1:11.80	6 75.21
3	22	125	Jordan RUSHBY	Aprilia	7	9:02.54	69.67	1:13.54	7 73.43
4	28	125	Kennan ARMSTRONG	Aprilia	7	9:02.81	69.64	1:15.42	7 71.60
5	58	125	Cameron LEE	Aprilia	7	9:13.88	68.25	1:15.89	5 71.16
6	74	125	Joey THOMPSON	Aprilia 125	7	9:22.84	67.16	1:17.43	2 69.74
7	7	125	Christopher TAYLOR	Conti 80	7	9:45.53	64.56	1:19.26	7 68.13
8	303	125	Aiden WALKER	Aprilia	7	9:45.69	64.54	1:19.66	6 67.79
9	77	125	Graham GREEN	Aprilia 125	5	9:11.36	48.97	1:42.11	3 52.88

Not-Classified

30	125	William GREEN	Aprilia	0	Starter
----	-----	---------------	---------	---	---------

Fastest Lap

112	125	James NAGY	Aprilia 125		1:11.63	7 75.39
-----	-----	------------	-------------	--	---------	---------

Start Time : 11:42

HS Sports Timing and Results Systems - www.hssports.co.uk

07 May 12 11:56

Clerk of Course :

Time Issued :

Chief Timekeeper : Ken Cooper

THESE RESULTS REMAIN PROVISIONAL FOR A MINIMUM OF 30 MINUTES FROM THE TIME OF ISSUE



CLASS RESULT - RACE 2 / 2A

LIGHTWEIGHTS

SUPPORTED BY GRAHAM THOMAS & LUSCOMBE CONSULTING

PI	No	Cl	Name	Machine	Laps	Time	MPH	Best Lap on	MPH
1	35	LW	Adam HOARE	Honda	8	8:33.71	84.09	1:02.32	7 86.65
2	43	LW	Ben PALMER	Kawasaki	8	9:07.81	78.86	1:06.48	8 81.23
3	52	LW	Ron SOAR	Kawasaki	8	9:29.45	75.86	1:09.19	4 78.05
4	17	LW	Dave HEDISON	Honda 250	8	9:48.60	73.39	1:11.00	1 76.06
5	81	LW	Wez PEARCE	Yamaha	7	8:36.70	73.16	1:10.87	5 76.20
6	153	LW	Peter HENWOOD	Kawasaki 400	7	8:56.04	70.52	1:13.22	6 73.75
7	79	LW	Mattew BURROWS	Honda	7	9:12.69	68.39	1:16.68	2 70.42

Fastest Lap

35 LW Adam HOARE Honda 1:02.32 7 86.65

Race Qualifying Time - 9:25.08

Start Time : 11:42

HS Sports Timing and Results Systems - www.hssports.co.uk

07 May 12 11:56

Clerk of Course :

Time Issued :

Chief Timekeeper : Ken Cooper

THESE RESULTS REMAIN PROVISIONAL FOR A MINIMUM OF 30 MINUTES FROM THE TIME OF ISSUE

LIGHTWEIGHTS & 125cc

LAP TIMES - RACE 2 / 2A

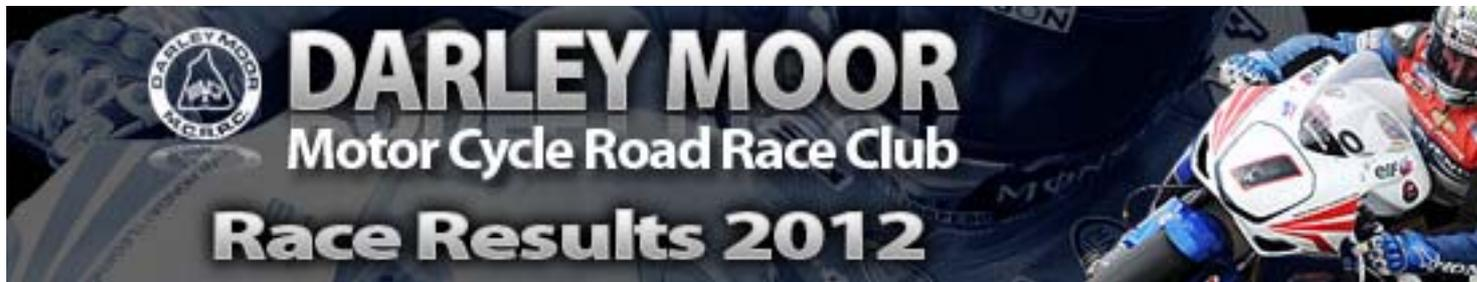
1	David CARSON									
Lap	1	2	3	4	5	6	7	8	9	10
1	1:16.46	1:12.89	1:12.55	1:12.93	1:11.84	1:11.80	1:12.40			
7	Christopher TAYLOR									
Lap	1	2	3	4	5	6	7	8	9	10
1	1:24.64	1:23.28	1:23.80	1:23.68	1:22.15	1:20.67	1:19.26			
17	Paul HEDISON									
Lap	1	2	3	4	5	6	7	8	9	10
1	1:10.78	1:06.81	1:07.29	1:06.74	1:07.25	1:09.48	1:07.39	1:07.59		
17	Dave HEDISON									
Lap	1	2	3	4	5	6	7	8	9	10
1	1:11.00	1:11.40	1:11.88	1:12.99	1:13.27	1:12.78	1:14.44	1:14.86		
22	Jordan RUSHBY									
Lap	1	2	3	4	5	6	7	8	9	10
1	1:20.61	1:15.44	1:18.33	1:17.02	1:15.26	1:14.90	1:13.54			
28	Kennan ARMSTRONG									
Lap	1	2	3	4	5	6	7	8	9	10
1	1:18.00	1:15.82	1:16.18	1:17.46	1:17.42	1:15.43	1:15.42			
35	Adam HOARE									
Lap	1	2	3	4	5	6	7	8	9	10
1	1:05.43	1:03.42	1:02.70	1:02.46	1:03.24	1:04.19	1:02.32	1:04.09		
43	Ben PALMER									
Lap	1	2	3	4	5	6	7	8	9	10
1	1:08.09	1:07.46	1:08.46	1:07.23	1:07.00	1:09.71	1:07.41	1:06.48		
52	Ron SOAR									
Lap	1	2	3	4	5	6	7	8	9	10
1	1:12.11	1:10.46	1:10.65	1:09.19	1:10.02	1:10.69	1:10.22	1:10.11		
55	Lee SHALLCROSS									
Lap	1	2	3	4	5	6	7	8	9	10
1	1:10.35	1:06.65	1:06.52	1:06.21	1:06.12	1:07.21	1:06.97	1:07.08		
58	Cameron LEE									
Lap	1	2	3	4	5	6	7	8	9	10
1	1:23.71	1:17.11	1:17.16	1:16.97	1:15.89	1:16.42	1:18.66			
72	Ricky TARREN									
Lap	1	2	3	4	5	6	7	8	9	10
1	1:10.76	1:07.00	1:05.46	1:05.06	1:05.27	1:04.97	1:05.01	1:07.03		
74	Joey THOMPSON									
Lap	1	2	3	4	5	6	7	8	9	10
1	1:25.09	1:17.43	1:17.83	1:19.06	1:19.35	1:19.09	1:17.53			

77	Graham GREEN									
Lap	1	2	3	4	5	6	7	8	9	10
1	1:49.34	1:43.39	1:42.11	1:49.57	1:54.64					
79	Matthew BURROWS									
Lap	1	2	3	4	5	6	7	8	9	10
1	1:18.61	1:16.68	1:19.54	1:17.63	1:16.82	1:17.66	1:18.16			
81	Wez PEARCE									
Lap	1	2	3	4	5	6	7	8	9	10
1	1:16.05	1:11.66	1:12.04	1:13.57	1:10.87	1:11.89	1:13.45			
85	Kane HUDSON									
Lap	1	2	3	4	5	6	7	8	9	10
1	1:23.21	1:22.86	1:23.05	1:23.08	1:21.65	1:20.49	1:19.94			
112	James NAGY									
Lap	1	2	3	4	5	6	7	8	9	10
1	1:14.28	1:13.83	1:13.39	1:13.98	1:12.07	1:11.79	1:11.63			
153	Peter HENWOOD									
Lap	1	2	3	4	5	6	7	8	9	10
1	1:22.48	1:13.72	1:17.04	1:13.58	1:13.77	1:13.22	1:14.04			
303	Aiden WALKER									
Lap	1	2	3	4	5	6	7	8	9	10
1	1:27.77	1:21.73	1:23.93	1:22.87	1:21.77	1:19.66	1:20.21			

Lap Chart

LIGHTWEIGHTS & 125cc - RACE 2 / 2A

Lap 1		Lap 2		Lap 3		Lap 4		Lap 5		Lap 6		Lap 7		Lap 8		Lap 9		Lap 10	
No	Time	No	Time	No	Time	No	Time	No	Time	No	Time	No	Time	No	Time	No	Time	No	Time
35	1:11.29	35	2:14.71	35	3:17.41	35	4:19.87	35	5:23.11	35	6:27.30	35	7:29.62	35	8:33.71				
43	1:14.06	43	2:21.52	72	3:29.72	303	4:21.18 *1	74	5:26.87 *1	153	6:28.78 *1	153	7:42.00 *1	17	8:33.74 *1				
55	1:16.71	55	2:23.36	55	3:29.88	72	4:34.78	77	5:27.15 *2	28	6:31.96 *1	28	7:47.39 *1	81	8:36.70 *1				
17	1:16.98	17	2:23.95	43	3:29.98	55	4:36.09	72	5:40.05	22	6:34.10 *1	22	7:49.00 *1	112	8:37.94 *1				
17	1:17.14	72	2:24.26	17	3:31.24	43	4:37.21	55	5:42.21	79	6:36.87 *1	72	7:50.03	1	8:38.13 *1				
72	1:17.26	17	2:28.38	52	3:39.22	17	4:37.98	85	5:42.30 *1	58	6:38.80 *1	79	7:54.53 *1	153	8:56.04 *1				
52	1:18.11	52	2:28.57	17	3:40.26	52	4:48.41	7	5:43.45 *1	72	6:45.02	58	7:55.22 *1	72	8:57.06				
112	1:21.25	81	2:34.88	77	3:45.04 *1	17	4:53.25	303	5:44.05 *1	74	6:46.22 *1	55	7:56.39	22	9:02.54 *1				
81	1:23.22	112	2:35.08	81	3:46.92	81	5:00.49	43	5:44.21	55	6:49.42	43	8:01.33	28	9:02.81 *1				
1	1:23.72	1	2:36.61	112	3:48.47	1	5:02.09	17	5:45.23	43	6:53.92	17	8:02.10	55	9:03.47				
28	1:25.08	28	2:40.90	1	3:49.16	112	5:02.45	52	5:58.43	17	6:54.71	74	8:05.31 *1	43	9:07.81				
79	1:26.20	79	2:42.88	28	3:57.08	28	5:14.54	17	6:06.52	85	7:03.95 *1	52	8:19.34	17	9:09.69				
22	1:28.05	22	2:43.49	153	4:01.43	153	5:15.01	81	6:11.36	7	7:05.60 *1	85	8:24.44 *1	77	9:11.36 *3				
153	1:30.67	153	2:44.39	22	4:01.82	22	5:18.84	1	6:13.93	303	7:05.82 *1	303	8:25.48 *1	79	9:12.69 *1				
58	1:31.67	58	2:48.78	79	4:02.42	79	5:20.05	112	6:14.52	52	7:09.12	7	8:26.27 *1	58	9:13.88 *1				
74	1:32.55	74	2:49.98	58	4:05.94	58	5:22.91			77	7:16.72 *2			74	9:22.84 *1				
7	1:32.69	7	2:55.97	74	4:07.81					17	7:19.30			52	9:29.45				
85	1:33.31	85	2:56.17	85	4:19.22					81	7:23.25			85	9:44.38 *1				
303	1:35.52	303	2:57.25	7	4:19.77					1	7:25.73			7	9:45.53 *1				
77	2:01.65									112	7:26.31			303	9:45.69 *1				
														17	9:48.60				



PRE 98's

RESULT - RACE 3

SUPPORTED BY

PI	No	CI	Name	Machine	Laps	Time	Behind	MPH	Best Lap on	MPH
1	176	P9	Ian MORGAN	Yamaha 1000	8	8:33.77		84.08	1:02.25	3 86.75
2	16	P9	Stu RILEY	Yamaha 600	8	8:48.81	15.04	81.69	1:04.23	6 84.07
3	41	P9	Alex GALLEMORE	Honda 600	8	8:51.98	18.21	81.21	1:04.34	8 83.93
4	169	P9	Dave HAYDOCK	Yamaha 1000	8	8:55.95	22.18	80.60	1:05.07	6 82.99
5	29	P9	Dean EPHGRAVE	Honda 600	8	9:03.31	29.54	79.51	1:05.99	8 81.83
6	76	P9	Mark SUMNER	Honda 600	8	9:03.93	30.16	79.42	1:05.84	7 82.02
7	121	P9	Rob MITCHEL - HILL	Yamaha 998	8	9:07.03	33.26	78.97	1:06.82	8 80.81
8	53	P9	Tim SAYERS	Yamaha 400	8	9:32.18	58.41	75.50	1:08.94	2 78.33
9	75	P9	Robert GARMORY	Kawasaki 400	7	8:36.63	1 Lap	73.17	1:11.44	3 75.59
10	153	P9	Peter HENWOOD	Kawasaki 400	7	8:39.92	1 Lap	72.70	1:11.50	2 75.52
11	3	P9	James FORD	Ducati 750	7	8:48.33	1 Lap	71.55	1:12.85	5 74.12

Not-Classified

48	P9	Tim VERNALL	Aermacchi 349	6	8:30.58	DNF	63.46	1:22.57	5 65.40
81	P9	Wez PEARCE	Yamaha 400	5	6:05.19	DNF	73.93	1:09.25	5 77.98
79	P9	Matthew BURROWS	Honda 400	3	4:02.93	DNF	66.69	1:17.54	2 69.64
9	P9	Gavin HEATH	Yamaha 1000	0		Starter			

Fastest Lap

176	P9	Ian MORGAN	Yamaha 1000					1:02.25	3 86.75
-----	----	------------	-------------	--	--	--	--	---------	---------

Race Qualifying Time - 9:25.15 (P9)

Start Time : 11:57

HS Sports Timing and Results Systems - www.hssports.co.uk

07 May 12 12:19

Clerk of Course :

Time Issued :

Chief Timekeeper : Ken Cooper

THESE RESULTS REMAIN PROVISIONAL FOR A MINIMUM OF 30 MINUTES FROM THE TIME OF ISSUE

PRE 98's

LAP TIMES - RACE 8

3	James FORD										
	Lap	1	2	3	4	5	6	7	8	9	10
	1	1:17.93	1:14.34	1:13.25	1:13.75	1:12.85	1:15.49	1:13.62			
16	Stu RILEY										
	Lap	1	2	3	4	5	6	7	8	9	10
	1	1:08.45	1:05.61	1:04.70	1:04.35	1:05.37	1:04.23	1:05.86	1:04.61		
29	Dean EPHGRAVE										
	Lap	1	2	3	4	5	6	7	8	9	10
	1	1:09.54	1:07.61	1:07.17	1:07.03	1:06.91	1:06.52	1:06.60	1:05.99		
41	Alex GALLEMORE										
	Lap	1	2	3	4	5	6	7	8	9	10
	1	1:08.84	1:07.99	1:04.47	1:06.01	1:05.17	1:04.61	1:04.60	1:04.34		
48	Tim VERNALL										
	Lap	1	2	3	4	5	6	7	8	9	10
	1	1:27.11	1:22.82	1:22.63	1:22.77	1:22.57	1:24.56				
53	Tim SAYERS										
	Lap	1	2	3	4	5	6	7	8	9	10
	1	1:13.05	1:08.94	1:09.10	1:09.61	1:09.21	1:09.39	1:12.82	1:13.09		
75	Robert GARMORY										
	Lap	1	2	3	4	5	6	7	8	9	10
	1	1:14.25	1:11.75	1:11.44	1:12.35	1:11.56	1:13.92	1:15.58			
76	Mark SUMNER										
	Lap	1	2	3	4	5	6	7	8	9	10
	1	1:10.76	1:06.81	1:07.46	1:06.99	1:06.86	1:06.78	1:05.84	1:06.45		
79	Matthew BURROWS										
	Lap	1	2	3	4	5	6	7	8	9	10
	1	1:19.49	1:17.54	1:18.58							
81	Wez PEARCE										
	Lap	1	2	3	4	5	6	7	8	9	10
	1	1:18.16	1:10.98	1:09.58	1:09.52	1:09.25					
121	Rob MITCHEL - HILL										
	Lap	1	2	3	4	5	6	7	8	9	10
	1	1:09.97	1:07.31	1:07.40	1:07.03	1:06.88	1:07.17	1:08.28	1:06.82		
153	Peter HENWOOD										
	Lap	1	2	3	4	5	6	7	8	9	10
	1	1:15.87	1:11.50	1:11.81	1:11.87	1:12.69	1:16.84	1:12.78			
169	Dave HAYDOCK										
	Lap	1	2	3	4	5	6	7	8	9	10
	1	1:09.23	1:06.82	1:05.53	1:05.76	1:05.96	1:05.07	1:06.36	1:05.82		

176 Ian MORGAN

Lap	1	2	3	4	5	6	7	8	9	10
1	1:02.92	1:02.60	1:02.25	1:02.85	1:03.22	1:03.14	1:05.43	1:06.07		

Lap Chart

PRE 98's - RACE 8

Lap 1		Lap 2		Lap 3		Lap 4		Lap 5		Lap 6		Lap 7		Lap 8		Lap 9		Lap 10		
No	Time	No	Time	No	Time	No	Time	No	Time	No	Time	No	Time	No	Time	No	Time	No	Time	
176	1:08.21	176	2:10.81	176	3:13.06	176	4:15.91	176	5:19.13	176	6:22.27	176	7:27.70	176	8:33.77					
16	1:14.08	16	2:19.69	16	3:24.39	48	4:20.68 *1	16	5:34.11	16	6:38.34	3	7:34.71 *1	75	8:36.63 *1					
169	1:14.63	169	2:21.45	169	3:26.98	16	4:28.74	41	5:38.43	41	6:43.04	16	7:44.20	153	8:39.92 *1					
41	1:14.79	41	2:22.78	41	3:27.25	169	4:32.74	169	5:38.70	169	6:43.77	41	7:47.64	3	8:48.33 *1					
29	1:15.48	29	2:23.09	29	3:30.26	41	4:33.26	48	5:43.45 *1	29	6:50.72	169	7:50.13	16	8:48.81					
121	1:16.14	121	2:23.45	121	3:30.85	29	4:37.29	29	5:44.20	76	6:51.64	29	7:57.32	41	8:51.98					
76	1:16.74	76	2:23.55	76	3:31.01	121	4:37.88	121	5:44.76	121	6:51.93	76	7:57.48	169	8:55.95					
53	1:20.02	53	2:28.96	53	3:38.06	76	4:38.00	76	5:44.86	48	7:06.02 *1	121	8:00.21	29	9:03.31					
75	1:20.03	75	2:31.78	75	3:43.22	53	4:47.67	53	5:56.88	53	7:06.27	53	8:19.09	76	9:03.93					
153	1:22.43	153	2:33.93	153	3:45.74	75	4:55.57	81	6:05.19	75	7:21.05	48	8:30.58 *1	121	9:07.03					
3	1:25.03	81	2:36.84	81	3:46.42	81	4:55.94	75	6:07.13	153	7:27.14			53	9:32.18					
81	1:25.86	3	2:39.37	3	3:52.62	153	4:57.61	153	6:10.30											
79	1:26.81	79	2:44.35	79	4:02.93	3	5:06.37	3	6:19.22											
48	1:35.23	48	2:58.05																	



SOUND OF THUNDER

RESULT - RACE 4

SUPPORTED BY PENNINE TEA AND COFFEE LTD OF HALIFAX

Pl	No	Cl	Name	Machine	Laps	Time	Behind	MPH	Best Lap on	MPH
1	48	ST	Chris GARDNER	Triumph 675	8	8:49.91		81.52	1:04.92	8 83.18
2	18	MT	Lee VERNON	Kawasaki 650	8	8:51.90	1.99	81.22	1:04.95	7 83.14
3	17	ST	Martyn GREEN	Triumph 675	8	9:00.14	10.23	79.98	1:04.91	6 83.19
4	24	MT	Phil JOHNSON	Suzuki SV 650	8	9:03.71	13.80	79.45	1:05.14	6 82.90
5	36	MT	Gary DANGERFIELD	Suzuki SV 650	8	9:04.11	14.20	79.40	1:05.95	8 81.88
6	711	ST	Gary HENRIKSEN	Aprilia 1000	8	9:13.69	23.78	78.02	1:07.20	5 80.36
7	144	MT	Keith SHEPHERD	Suzuki SV650	8	9:21.18	31.27	76.98	1:07.97	8 79.45
8	771	MT	Dominic HERBERTSON	Suzuki SV650	8	9:21.32	31.41	76.96	1:07.41	8 80.11
9	153	MT	Martin HARVEY	Kawasaki ER650	8	9:33.89	43.98	75.28	1:08.57	6 78.75
10	88	MT	David CARSON	Suzuki SV 650	8	9:34.32	44.41	75.22	1:08.90	8 78.37
11	2	MT	Simon PERKIN	Suzuki SV650	8	9:50.71	1:00.80	73.13	1:11.41	8 75.62
12	4	MT	Daniel CROZIER	Suzuki SV 650	8	9:56.41	1:06.50	72.43	1:11.51	8 75.51
13	30	ST	William GREEN	Suzuki 1000	7	9:19.61	1 Lap	67.55	1:16.15	7 70.91
14	17	MT	Paul NOLAN	Kawasaki ER 650	7	9:19.90	1 Lap	67.51	1:16.07	7 70.99
15	22	MT	Michael OLDKNOW	Honda CB 500	7	9:24.56	1 Lap	66.95	1:15.96	7 71.09

Not-Classified

57 ST Toby WHITTINGHAM Suzuki 1000 0 Starter

Fastest Lap

17	ST	Martyn GREEN	Triumph 675	1:04.91	6	83.19
18	MT	Lee VERNON	Kawasaki 650	1:04.95	7	83.14

Race Qualifying Time - 9:42.90 (ST)

Race Qualifying Time - 9:45.09 (MT)

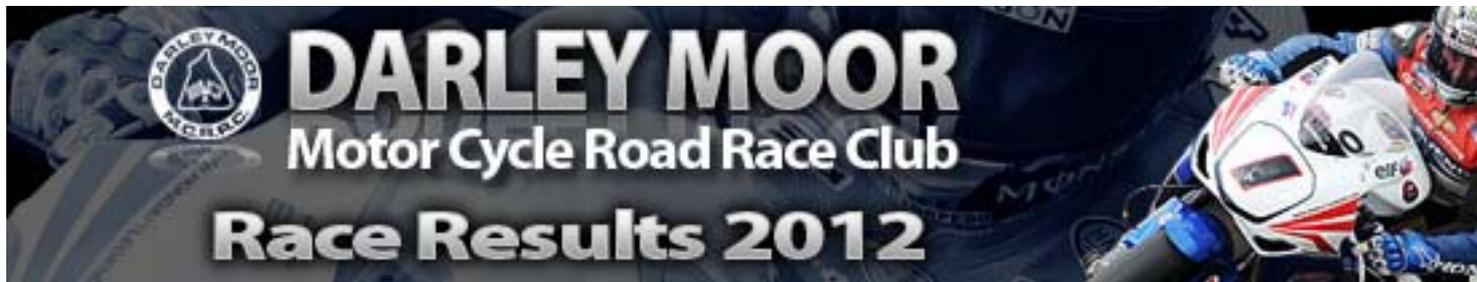
Start Time : 12:11

HS Sports Timing and Results Systems - www.hssports.co.uk

07 May 12 12:21

Clerk of Course :	Time Issued :	Chief Timekeeper : Ken Cooper
-------------------	---------------	-------------------------------

THESE RESULTS REMAIN PROVISIONAL FOR A MINIMUM OF 30 MINUTES FROM THE TIME OF ISSUE



CLASS RESULT - RACE 4

SOUND OF THUNDER

SUPPORTED BY PENNINE TEA AND COFFEE LTD OF HALIFAX

PI	No	Cl	Name	Machine	Laps	Time	MPH	Best Lap on	MPH
1	48	ST	Chris GARDNER	Triumph 675	8	8:49.91	81.52	1:04.92	8 83.18
2	17	ST	Martyn GREEN	Triumph 675	8	9:00.14	79.98	1:04.91	6 83.19
3	711	ST	Gary HENRIKSEN	Aprilia 1000	8	9:13.69	78.02	1:07.20	5 80.36
4	30	ST	William GREEN	Suzuki 1000	7	9:19.61	67.55	1:16.15	7 70.91

Not-Classified

57	ST	Toby WHITTINGHAM	Suzuki 1000	0	Starter
----	----	------------------	-------------	---	---------

Fastest Lap

17	ST	Martyn GREEN	Triumph 675		1:04.91	6	83.19
----	----	--------------	-------------	--	---------	---	-------

Race Qualifying Time - 9:42.90

Start Time : 12:11

HS Sports Timing and Results Systems - www.hssports.co.uk

07 May 12 12:22

Clerk of Course :

Time Issued :

Chief Timekeeper : Ken Cooper

THESE RESULTS REMAIN PROVISIONAL FOR A MINIMUM OF 30 MINUTES FROM THE TIME OF ISSUE

SOUND OF THUNDER

LAP TIMES - RACE 4

2	Simon PERKIN									
Lap	1	2	3	4	5	6	7	8	9	10
1	1:16.73	1:13.14	1:13.09	1:12.12	1:12.76	1:12.90	1:12.07	1:11.41		
4	Daniel CROZIER									
Lap	1	2	3	4	5	6	7	8	9	10
1	1:18.99	1:13.80	1:14.42	1:14.24	1:12.79	1:11.99	1:11.75	1:11.51		
17	Paul NOLAN									
Lap	1	2	3	4	5	6	7	8	9	10
1	1:22.89	1:19.14	1:20.26	1:18.89	1:17.55	1:17.72	1:16.07			
17	Martyn GREEN									
Lap	1	2	3	4	5	6	7	8	9	10
1	1:12.30	1:07.70	1:06.77	1:06.19	1:05.73	1:04.91	1:05.66	1:05.29		
18	Lee VERNON									
Lap	1	2	3	4	5	6	7	8	9	10
1	1:06.79	1:06.02	1:05.37	1:05.31	1:05.34	1:07.06	1:04.95	1:05.68		
22	Michael OLDKNOW									
Lap	1	2	3	4	5	6	7	8	9	10
1	1:26.15	1:25.05	1:18.05	1:17.66	1:18.28	1:16.21	1:15.96			
24	Phil JOHNSON									
Lap	1	2	3	4	5	6	7	8	9	10
1	1:12.68	1:07.46	1:07.31	1:05.93	1:05.75	1:05.14	1:08.57	1:05.21		
30	William GREEN									
Lap	1	2	3	4	5	6	7	8	9	10
1	1:21.29	1:20.00	1:20.67	1:18.37	1:18.76	1:18.05	1:16.15			
36	Gary DANGERFIELD									
Lap	1	2	3	4	5	6	7	8	9	10
1	1:08.35	1:07.81	1:08.34	1:06.98	1:06.49	1:06.28	1:08.43	1:05.95		
48	Chris GARDNER									
Lap	1	2	3	4	5	6	7	8	9	10
1	1:05.62	1:05.48	1:06.01	1:05.06	1:06.41	1:05.98	1:04.97	1:04.92		
88	David CARSON									
Lap	1	2	3	4	5	6	7	8	9	10
1	1:16.74	1:12.95	1:10.89	1:10.43	1:09.71	1:09.37	1:09.06	1:08.90		
144	Keith SHEPHERD									
Lap	1	2	3	4	5	6	7	8	9	10
1	1:15.20	1:09.39	1:08.53	1:08.70	1:08.99	1:08.42	1:08.10	1:07.97		
153	Martin HARVEY									
Lap	1	2	3	4	5	6	7	8	9	10
1	1:15.73	1:12.80	1:10.82	1:10.39	1:10.27	1:08.57	1:09.52	1:10.12		

711 Gary HENRIKSEN

Lap	1	2	3	4	5	6	7	8	9	10
1	1:13.81	1:08.15	1:07.30	1:07.69	1:07.20	1:07.23	1:07.40	1:09.07		

771 Dominic HERBERTSON

Lap	1	2	3	4	5	6	7	8	9	10
1	1:15.73	1:09.71	1:08.35	1:08.43	1:08.82	1:08.40	1:08.45	1:07.41		

Lap Chart

SOUND OF THUNDER - RACE 4

Lap 1		Lap 2		Lap 3		Lap 4		Lap 5		Lap 6		Lap 7		Lap 8		Lap 9		Lap 10	
No	Time	No	Time	No	Time	No	Time	No	Time	No	Time	No	Time	No	Time	No	Time	No	Time
48	1:11.08	48	2:16.56	48	3:22.57	48	4:27.63	48	5:34.04	48	6:40.02	48	7:44.99	48	8:49.91				
18	1:12.17	18	2:18.19	18	3:23.56	18	4:28.87	22	5:34.11 *1	18	6:41.27	18	7:46.22	18	8:51.90				
36	1:13.83	36	2:21.64	36	3:29.98	36	4:36.96	18	5:34.21	30	6:45.41 *1	17	7:54.85	17	9:00.14				
17	1:17.89	17	2:25.59	17	3:32.36	17	4:38.55	36	5:43.45	17	6:46.11 *1	36	7:58.16	24	9:03.71				
24	1:18.34	24	2:25.80	24	3:33.11	24	4:39.04	17	5:44.28	17	6:49.19	24	7:58.50	36	9:04.11				
711	1:19.65	711	2:27.80	711	3:35.10	711	4:42.79	24	5:44.79	36	6:49.73	30	8:03.46 *1	711	9:13.69				
144	1:21.08	144	2:30.47	144	3:39.00	144	4:47.70	711	5:49.99	24	6:49.93	17	8:03.83 *1	30	9:19.61 *1				
153	1:21.40	771	2:31.46	771	3:39.81	771	4:48.24	144	5:56.69	22	6:52.39 *1	711	8:04.62	17	9:19.90 *1				
771	1:21.75	153	2:34.20	153	3:45.02	153	4:55.41	771	5:57.06	711	6:57.22	22	8:08.60 *1	144	9:21.18				
88	1:23.01	88	2:35.96	88	3:46.85	88	4:57.28	153	6:05.68	144	7:05.11	144	8:13.21	771	9:21.32				
2	1:23.22	2	2:36.36	2	3:49.45	2	5:01.57	88	6:06.99	771	7:05.46	771	8:13.91	22	9:24.56 *1				
4	1:25.91	4	2:39.71	4	3:54.13	4	5:08.37	2	6:14.33	153	7:14.25	153	8:23.77	153	9:33.89				
30	1:27.61	30	2:47.61	30	4:08.28	30	5:26.65	4	6:21.16	88	7:16.36	88	8:25.42	88	9:34.32				
17	1:30.27	17	2:49.41	17	4:09.67	17	5:28.56			2	7:27.23	2	8:39.30	2	9:50.71				
22	1:33.35	22	2:58.40	22	4:16.45					4	7:33.15	4	8:44.90	4	9:56.41				



LONG CIRCUIT RACING KART CLUB

RESULT - RACE 5

SUPPORTED BY

Pl	No	Cl	Name	Machine	Laps	Time	Behind	MPH	Best Lap on	MPH
1	86	K	Lionel SIFLEET	Honda Anderson	8	9:34.19		75.24	1:10.02	4 77.12
2	30	K	Andy DEAN	Honda SGH	8	10:17.91	43.72	69.91	1:14.04	8 72.93
3	65	K	Duncan MARSHALL	Pavesi F1	8	10:27.36	53.17	68.86	1:16.52	6 70.57
4	36	K	Paul WALLEY	Honda Anderson	8	10:37.96	1:03.77	67.72	1:15.73	6 71.31
5	155	K	Richard WATTS	Honda Anderson	7	9:36.27	1 Lap	65.59	1:17.66	7 69.53
6	75	K	Daniel TOWLE	Honda Anderson	7	9:36.52	1 Lap	65.57	1:19.42	7 67.99
7	25	K	Mark TILLEY	Honda Anderson	7	9:46.21	1 Lap	64.48	1:20.99	3 66.67
8	66	K	Neil GOLDTHORPE	Honda SGM	7	9:55.48	1 Lap	63.48	1:21.37	4 66.36
9	91	K	Phil ENDEAN	TM KV CRG	7	10:52.70	1 Lap	57.91	1:30.29	7 59.81
Not-Classified										
	10	K	Mark NEWTON	Honda Anderson	7	9:06.79	DNF	69.13	1:15.46	6 71.56
	68	K	Aaron SIFLEET	Honda Anderson	6	7:15.36	DNF	74.42	1:11.59	3 75.43
	17	K	Aaron CROWE	Honda Anderson	0		Starter			
Fastest Lap										
	86	K	Lionel SIFLEET	Honda Anderson					1:10.02	4 77.12

Race Qualifying Time - 10:31.61 (K)

Start Time : 12:25

HS Sports Timing and Results Systems - www.hssports.co.uk

07 May 12 12:38

Clerk of Course :

Time Issued :

Chief Timekeeper : Ken Cooper

THESE RESULTS REMAIN PROVISIONAL FOR A MINIMUM OF 30 MINUTES FROM THE TIME OF ISSUE

LONG CIRCUIT RACING KART CLUB

LAP TIMES - RACE 5

10	Mark NEWTON										
	Lap	1	2	3	4	5	6	7	8	9	10
	1	1:19.34	1:20.18	1:18.98	1:17.41	1:17.76	1:15.46	1:15.95			

25	Mark TILLEY										
	Lap	1	2	3	4	5	6	7	8	9	10
	1	1:27.88	1:22.37	1:20.99	1:24.33	1:24.08	1:22.39	1:21.57			

30	Andy DEAN										
	Lap	1	2	3	4	5	6	7	8	9	10
	1	1:15.08	1:16.17	1:17.64	1:19.49	1:17.43	1:19.39	1:17.91	1:14.04		

36	Paul WALLEY										
	Lap	1	2	3	4	5	6	7	8	9	10
	1	1:23.15	1:19.18	1:18.16	1:17.06	1:18.78	1:15.73	1:17.44	1:27.62		

65	Duncan MARSHALL										
	Lap	1	2	3	4	5	6	7	8	9	10
	1	1:20.97	1:19.53	1:18.51	1:18.63	1:17.64	1:16.52	1:17.43	1:16.54		

66	Neil GOLDTHORPE										
	Lap	1	2	3	4	5	6	7	8	9	10
	1	1:26.19	1:27.25	1:23.94	1:21.37	1:23.27	1:24.51	1:25.13			

68	Aaron SIFLEET										
	Lap	1	2	3	4	5	6	7	8	9	10
	1	1:14.22	1:12.38	1:11.59	1:12.08	1:12.29	1:12.11				

75	Daniel TOWLE										
	Lap	1	2	3	4	5	6	7	8	9	10
	1	1:25.06	1:25.43	1:21.26	1:20.31	1:22.12	1:20.65	1:19.42			

86	Lionel SIFLEET										
	Lap	1	2	3	4	5	6	7	8	9	10
	1	1:13.53	1:12.63	1:11.63	1:10.02	1:12.39	1:10.61	1:10.88	1:12.03		

91	Phil ENDEAN										
	Lap	1	2	3	4	5	6	7	8	9	10
	1	1:33.40	1:35.14	1:34.01	1:31.44	1:31.63	1:32.93	1:30.29			

155	Richard WATTS										
	Lap	1	2	3	4	5	6	7	8	9	10
	1	1:28.06	1:23.89	1:20.25	1:23.18	1:21.91	1:18.65	1:17.66			

Lap Chart

LONG CIRCUIT RACING KART CLUB - RACE 5

Lap 1		Lap 2		Lap 3		Lap 4		Lap 5		Lap 6		Lap 7		Lap 8		Lap 9		Lap 10	
No	Time	No	Time	No	Time	No	Time	No	Time	No	Time	No	Time	No	Time	No	Time	No	Time
86	1:14.00	86	2:26.63	86	3:38.26	86	4:48.28	86	6:00.67	86	7:11.28	86	8:22.16	86	9:34.19				
68	1:14.91	68	2:27.29	68	3:38.88	68	4:50.96	68	6:03.25	68	7:15.36	25	8:24.64 *1	155	9:36.27 *1				
30	1:15.84	30	2:32.01	30	3:49.65	30	5:09.14	91	6:17.85 *1	30	7:45.96	66	8:30.35 *1	75	9:36.52 *1				
10	1:21.05	10	2:41.23	10	4:00.21	10	5:17.62	30	6:26.57	91	7:49.48 *1	30	9:03.87	25	9:46.21 *1				
65	1:22.56	65	2:42.09	65	4:00.60	36	5:18.39	10	6:35.38	10	7:50.84	10	9:06.79	66	9:55.48 *1				
36	1:23.99	36	2:43.17	36	4:01.33	65	5:19.23	65	6:36.87	36	7:52.90	36	9:10.34	30	10:17.91				
75	1:27.33	75	2:52.76	25	4:13.84	75	5:34.33	36	6:37.17	65	7:53.39	65	9:10.82	65	10:27.36				
66	1:30.01	25	2:52.85	75	4:14.02	155	5:38.05	75	6:56.45	75	8:17.10	91	9:22.41 *1	36	10:37.96				
25	1:30.48	155	2:54.62	155	4:14.87	25	5:38.17	155	6:59.96	155	8:18.61			91	10:52.70 *1				
155	1:30.73	66	2:57.26	66	4:21.20	66	5:42.57	25	7:02.25										
91	1:37.26	91	3:12.40	91	4:46.41			66	7:05.84										



STEEL FRAME 600 & PRE INJECTION 600

RESULT - RACE 6 / 6A

SUPPORTED BY LEE MARSH DESIGN OF CHESTERFIELD

PI	No	CI	Name	Machine	Laps	Time	Behind	MPH	Best Lap on	MPH
1	16	PI	Stu RILEY	Yamaha	6	7:20.32		73.58	1:11.12	5 75.93
2	63	PI	Jon SKELSON	Suzuki	6	7:22.50	2.18	73.22	1:11.81	5 75.20
3	87	SF	Steve PRICE	Honda	6	7:23.20	2.88	73.10	1:12.00	4 75.00
4	110	SF	Stephen SMITH	Honda	6	7:24.72	4.40	72.85	1:10.54	5 76.55
5	23	SF	Lloyd HARRISON	Honda	6	7:25.52	5.20	72.72	1:12.03	5 74.97
6	29	SF	Dean EPHGRAVE	Honda	6	8:06.39	46.07	66.61	1:18.94	4 68.41
7	27	PI	Marcus GOOSE	Yamaha	6	8:09.16	48.84	66.24	1:18.04	4 69.20
8	11	PI	Anthony PORTER	Honda	5	7:21.97	1 Lap	61.09	1:24.30	2 64.06
9	22	PI	Richard SHIPLEY	Yamaha	5	7:22.60	1 Lap	61.00	1:25.43	3 63.21
Not-Classified										
	30	SF	David SUTTON	Honda	5	7:13.57	DNF	62.27	1:23.11	5 64.97
	76	SF	Mark SUMNER	Honda	4	5:22.09	DNF	67.06	1:17.60	3 69.59
Fastest Lap										
	110	SF	Stephen SMITH	Honda					1:10.54	5 76.55
	16	PI	Stu RILEY	Yamaha					1:11.12	5 75.93

Race Qualifying Time - 8:04.35 (PI)

Race Qualifying Time - 8:07.52 (SF)

Start Time : 13:03

HS Sports Timing and Results Systems - www.hssports.co.uk

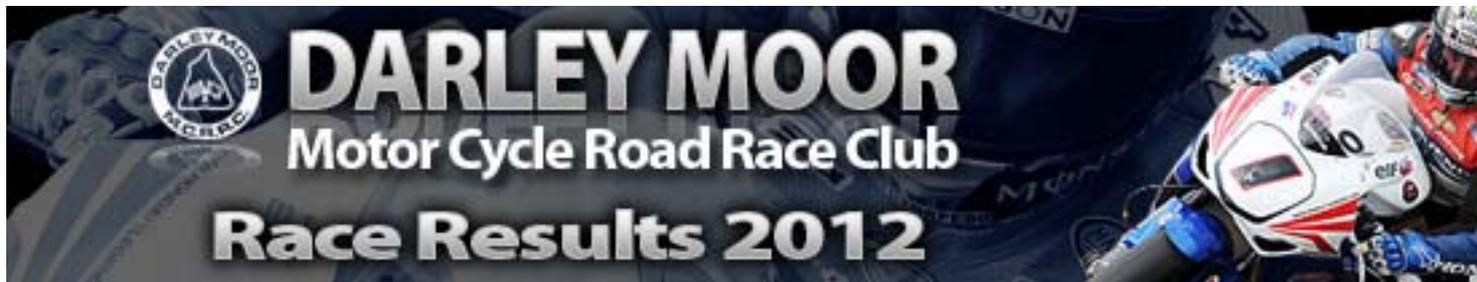
07 May 12 13:17

Clerk of Course :

Time Issued :

Chief Timekeeper : Ken Cooper

THESE RESULTS REMAIN PROVISIONAL FOR A MINIMUM OF 30 MINUTES FROM THE TIME OF ISSUE



CLASS RESULT - RACE 6 / 6A

PRE INJECTION 600

SUPPORTED BY LEE MARSH DESIGN OF CHESTERFIELD

PI	No	CI	Name	Machine	Laps	Time	MPH	Best Lap on	MPH
1	16	PI	Stu RILEY	Yamaha	6	7:20.32	73.58	1:11.12	5 75.93
2	63	PI	Jon SKELSON	Suzuki	6	7:22.50	73.22	1:11.81	5 75.20
3	27	PI	Marcus GOOSE	Yamaha	6	8:09.16	66.24	1:18.04	4 69.20
4	11	PI	Anthony PORTER	Honda	5	7:21.97	61.09	1:24.30	2 64.06
5	22	PI	Richard SHIPLEY	Yamaha	5	7:22.60	61.00	1:25.43	3 63.21

Fastest Lap

16 PI Stu RILEY Yamaha 1:11.12 5 75.93

Race Qualifying Time - 8:04.35

Start Time : 13:03

HS Sports Timing and Results Systems - www.hssports.co.uk

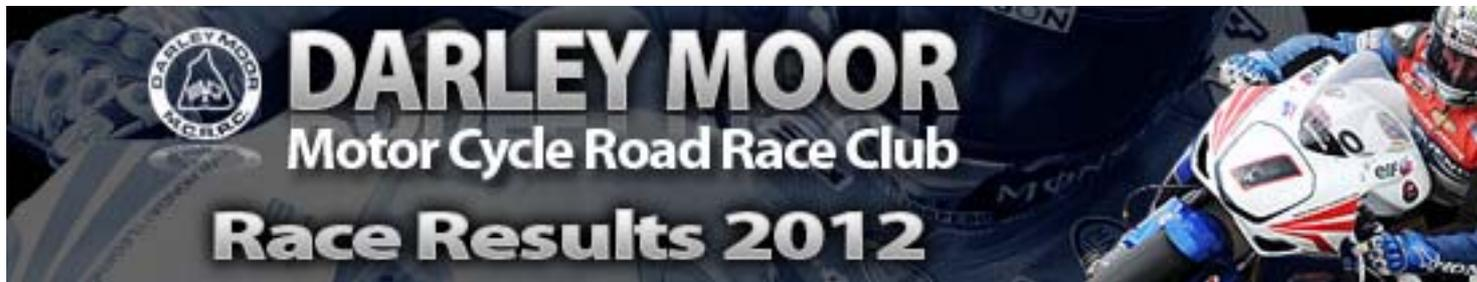
07 May 12 13:18

Clerk of Course :

Time Issued :

Chief Timekeeper : Ken Cooper

THESE RESULTS REMAIN PROVISIONAL FOR A MINIMUM OF 30 MINUTES FROM THE TIME OF ISSUE



CLASS RESULT - RACE 6 / 6A

STEEL FRAME 600

SUPPORTED BY LEE MARSH DESIGN OF CHESTERFIELD

PI	No	Cl	Name	Machine	Laps	Time	MPH	Best Lap on	MPH
1	87	SF	Steve PRICE	Honda	6	7:23.20	73.10	1:12.00	4 75.00
2	110	SF	Stephen SMITH	Honda	6	7:24.72	72.85	1:10.54	5 76.55
3	23	SF	Lloyd HARRISON	Honda	6	7:25.52	72.72	1:12.03	5 74.97
4	29	SF	Dean EPHGRAVE	Honda	6	8:06.39	66.61	1:18.94	4 68.41
<u>Not-Classified</u>									
	30	SF	David SUTTON	Honda	5	7:13.57	DNF	62.27	1:23.11 5 64.97
	76	SF	Mark SUMNER	Honda	4	5:22.09	DNF	67.06	1:17.60 3 69.59
<u>Fastest Lap</u>									
	110	SF	Stephen SMITH	Honda				1:10.54	5 76.55

Race Qualifying Time - 8:07.52

Start Time : 13:03

HS Sports Timing and Results Systems - www.hssports.co.uk

07 May 12 13:18

Clerk of Course :

Time Issued :

Chief Timekeeper : Ken Cooper

THESE RESULTS REMAIN PROVISIONAL FOR A MINIMUM OF 30 MINUTES FROM THE TIME OF ISSUE

STEEL FRAME 600 & PRE INJECTION 600

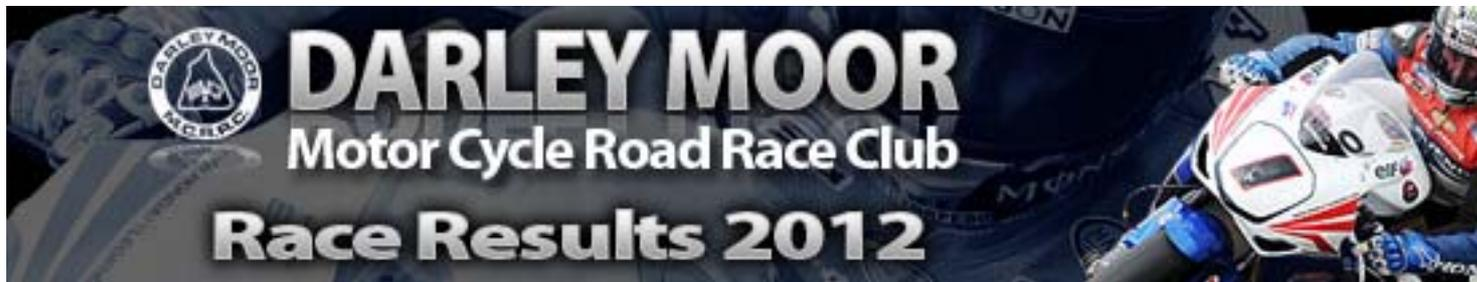
LAP TIMES - RACE 6 / 6A

11	Anthony PORTER										
	Lap	1	2	3	4	5	6	7	8	9	10
	1	1:28.22	1:24.30	1:25.27	1:27.88	1:29.60					
16	Stu RILEY										
	Lap	1	2	3	4	5	6	7	8	9	10
	1	1:14.13	1:12.72	1:12.72	1:11.96	1:11.12	1:11.63				
22	Richard SHIPLEY										
	Lap	1	2	3	4	5	6	7	8	9	10
	1	1:30.51	1:27.33	1:25.43	1:26.65	1:25.85					
23	Lloyd HARRISON										
	Lap	1	2	3	4	5	6	7	8	9	10
	1	1:15.26	1:12.74	1:12.72	1:12.61	1:12.03	1:13.56				
27	Marcus GOOSE										
	Lap	1	2	3	4	5	6	7	8	9	10
	1	1:26.29	1:20.47	1:18.68	1:18.04	1:20.33	1:18.70				
29	Dean EPHGRAVE										
	Lap	1	2	3	4	5	6	7	8	9	10
	1	1:22.72	1:20.07	1:19.08	1:18.94	1:19.93	1:19.30				
30	David SUTTON										
	Lap	1	2	3	4	5	6	7	8	9	10
	1	1:30.79	1:24.92	1:23.61	1:24.15	1:23.11					
63	Jon SKELSON										
	Lap	1	2	3	4	5	6	7	8	9	10
	1	1:13.84	1:13.01	1:12.62	1:13.09	1:11.81	1:12.33				
76	Mark SUMNER										
	Lap	1	2	3	4	5	6	7	8	9	10
	1	1:19.90	1:18.20	1:17.60	1:19.94						
87	Steve PRICE										
	Lap	1	2	3	4	5	6	7	8	9	10
	1	1:15.19	1:12.96	1:12.64	1:12.00	1:12.26	1:12.26				
110	Stephen SMITH										
	Lap	1	2	3	4	5	6	7	8	9	10
	1	1:18.27	1:12.30	1:12.90	1:11.21	1:10.54	1:12.71				

Lap Chart

STEEL FRAME 600 & PRE INJECTION 600 - RACE 6 / 6A

Lap 1		Lap 2		Lap 3		Lap 4		Lap 5		Lap 6		Lap 7		Lap 8		Lap 9		Lap 10	
No	Time	No	Time	No	Time	No	Time	No	Time	No	Time	No	Time	No	Time	No	Time	No	Time
63	1:19.64	63	2:32.65	63	3:45.27	16	4:57.57	16	6:08.69	16	7:20.32								
16	1:20.17	16	2:32.89	16	3:45.61	63	4:58.36	63	6:10.17	11	7:21.97	*1							
87	1:21.08	87	2:34.04	87	3:46.68	87	4:58.68	87	6:10.94	63	7:22.50								
23	1:21.86	23	2:34.60	23	3:47.32	23	4:59.93	23	6:11.96	22	7:22.60	*1							
110	1:25.06	110	2:37.36	110	3:50.26	110	5:01.47	110	6:12.01	87	7:23.20								
76	1:26.35	76	2:44.55	76	4:02.15	76	5:22.09	29	6:47.09	110	7:24.72								
29	1:29.07	29	2:49.14	29	4:08.22	29	5:27.16	27	6:50.46	23	7:25.52								
27	1:32.94	27	2:53.41	27	4:12.09	27	5:30.13	30	7:13.57	29	8:06.39								
11	1:34.92	11	2:59.22	11	4:24.49	30	5:50.46			27	8:09.16								
22	1:37.34	30	3:02.70	30	4:26.31	11	5:52.37												
30	1:37.78	22	3:04.67	22	4:30.10	22	5:56.75												



OPEN SOLOS RESULT - RACE 7

SUPPORTED BY TWO WHEEL CENTRE & PROTYRE LTD

Pl	No	Cl	Name	Machine	Laps	Time	Behind	MPH	Best Lap on	MPH
1	4	OP	Jim HODSON	Yamaha	8	8:36.56		83.63	1:02.92	3 85.82
2	36	OP	Jamie PEARSON	Honda	8	9:03.32	26.76	79.51	1:05.17	7 82.86
3	42	OP	Louis TURNER-LAURENT	BMW 1000	8	9:03.41	26.85	79.50	1:06.00	7 81.82
4	86	OP	Phil WORTHINGTON	Suzuki	8	9:11.65	35.09	78.31	1:05.62	8 82.29
5	95	OP	Danny SMITH	Yamaha	8	9:12.10	35.54	78.25	1:07.50	8 80.00
6	12	OP	Peter SYMES	Suzuki 750	8	9:18.95	42.39	77.29	1:08.15	5 79.24
7	10	OP	James PROFFITT	Yamaha	8	9:35.30	58.74	75.09	1:09.73	5 77.44
8	337	OP	Jamie MEDHURST	Kawasaki	8	9:35.97	59.41	75.00	1:09.43	5 77.78
9	16	OP	Dean CULLEY	Yamaha	8	9:42.74	1:06.18	74.13	1:10.94	4 76.12
10	96	OP	Simon GIBBONS	Honda	7	8:47.41	1 Lap	71.67	1:11.83	6 75.18
11	78	OP	Mark MEAKIN	Suzuki	7	9:06.32	1 Lap	69.19	1:15.39	6 71.63

Fastest Lap

4	OP	Jim HODSON	Yamaha	1:02.92	3	85.82
---	----	------------	--------	---------	---	-------

Race Qualifying Time - 9:28.22 (OP)

Start Time : 13:16

HS Sports Timing and Results Systems - www.hssports.co.uk

07 May 12 13:26

Clerk of Course :

Time Issued :

Chief Timekeeper : Ken Cooper

THESE RESULTS REMAIN PROVISIONAL FOR A MINIMUM OF 30 MINUTES FROM THE TIME OF ISSUE

OPEN SOLOS

LAP TIMES - RACE 7

4	Jim HODSON										
	Lap	1	2	3	4	5	6	7	8	9	10
	1	1:04.59	1:03.50	1:02.92	1:03.92	1:03.80	1:04.74	1:03.55	1:04.31		

10	James PROFFITT										
	Lap	1	2	3	4	5	6	7	8	9	10
	1	1:16.10	1:12.47	1:10.16	1:10.80	1:09.73	1:10.27	1:09.77	1:09.81		

12	Peter SYMES										
	Lap	1	2	3	4	5	6	7	8	9	10
	1	1:11.14	1:09.45	1:09.37	1:08.36	1:08.15	1:08.66	1:08.38	1:09.84		

16	Dean CULLEY										
	Lap	1	2	3	4	5	6	7	8	9	10
	1	1:15.77	1:12.54	1:11.92	1:10.94	1:11.37	1:11.23	1:11.52	1:11.33		

36	Jamie PEARSON										
	Lap	1	2	3	4	5	6	7	8	9	10
	1	1:11.49	1:08.69	1:06.88	1:05.67	1:05.98	1:06.53	1:05.17	1:07.17		

42	Louis TURNER-LAURENT										
	Lap	1	2	3	4	5	6	7	8	9	10
	1	1:09.09	1:07.23	1:07.46	1:07.23	1:06.48	1:06.95	1:06.00	1:07.37		

78	Mark MEAKIN										
	Lap	1	2	3	4	5	6	7	8	9	10
	1	1:21.06	1:16.71	1:15.91	1:15.94	1:18.12	1:15.39	1:16.36			

86	Phil WORTHINGTON										
	Lap	1	2	3	4	5	6	7	8	9	10
	1	1:12.82	1:09.46	1:08.37	1:07.73	1:08.23	1:06.71	1:06.72	1:05.62		

95	Danny SMITH										
	Lap	1	2	3	4	5	6	7	8	9	10
	1	1:10.14	1:09.08	1:08.28	1:08.68	1:07.79	1:07.65	1:07.56	1:07.50		

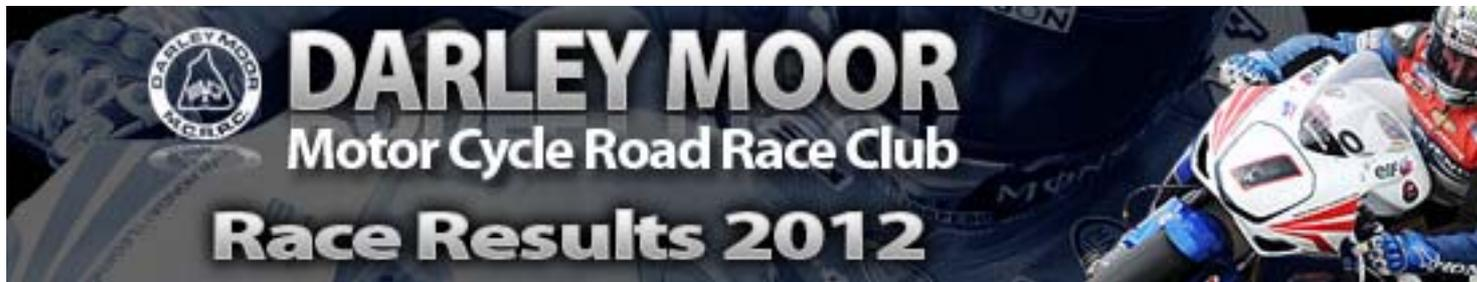
96	Simon GIBBONS										
	Lap	1	2	3	4	5	6	7	8	9	10
	1	1:20.02	1:14.98	1:12.74	1:13.83	1:12.33	1:11.83	1:14.14			

337	Jamie MEDHURST										
	Lap	1	2	3	4	5	6	7	8	9	10
	1	1:14.52	1:11.04	1:11.77	1:09.82	1:09.43	1:11.14	1:11.37	1:11.03		

Lap Chart

OPEN SOLOS - RACE 7

Lap 1		Lap 2		Lap 3		Lap 4		Lap 5		Lap 6		Lap 7		Lap 8		Lap 9		Lap 10	
No	Time	No	Time	No	Time	No	Time	No	Time	No	Time	No	Time	No	Time	No	Time	No	Time
4	1:09.82	4	2:13.32	4	3:16.24	4	4:20.16	4	5:23.96	4	6:28.70	4	7:32.25	4	8:36.56				
42	1:14.69	42	2:21.92	42	3:29.38	42	4:36.61	42	5:43.09	78	6:34.57 *1	96	7:33.27 *1	96	8:47.41 *1				
95	1:15.56	95	2:24.64	36	3:32.80	36	4:38.47	36	5:44.45	42	6:50.04	78	7:49.96 *1	36	9:03.32				
12	1:16.74	36	2:25.92	95	3:32.92	95	4:41.60	95	5:49.39	36	6:50.98	42	7:56.04	42	9:03.41				
36	1:17.23	12	2:26.19	12	3:35.56	12	4:43.92	12	5:52.07	95	6:57.04	36	7:56.15	78	9:06.32 *1				
86	1:18.81	86	2:28.27	86	3:36.64	86	4:44.37	86	5:52.60	86	6:59.31	95	8:04.60	86	9:11.65				
337	1:20.37	337	2:31.41	337	3:43.18	337	4:53.00	337	6:02.43	12	7:00.73	86	8:06.03	95	9:12.10				
16	1:21.89	16	2:34.43	10	3:44.92	10	4:55.72	10	6:05.45	337	7:13.57	12	8:09.11	12	9:18.95				
10	1:22.29	10	2:34.76	16	3:46.35	16	4:57.29	16	6:08.66	10	7:15.72	337	8:24.94	10	9:35.30				
96	1:27.56	96	2:42.54	96	3:55.28	96	5:09.11	96	6:21.44	16	7:19.89	10	8:25.49	337	9:35.97				
78	1:27.89	78	2:44.60	78	4:00.51	78	5:16.45					16	8:31.41	16	9:42.74				



FORMULA 600 & FORMULA DARLEY

RESULT - RACE 8 / 8A

SUPPORTED BY HEATHYARDS LTD & BROOKSIDE PRESS DESIGN & PRINT LTD

Pl	No	Cl	Name	Machine	Laps	Time	Behind	MPH	Best Lap on	MPH
1	4	F6	Jim HODSON	Yamaha	8	8:48.16		81.79	1:04.07	3 84.28
2	44	F6	Rob HODSON	Yamaha	8	8:54.85	6.69	80.77	1:04.81	4 83.32
3	60	F6	Phil GIBBON	Honda	8	9:05.66	17.50	79.17	1:05.61	7 82.30
4	46	F6	Richard WARDLE	Kawasaki	8	9:05.89	17.73	79.14	1:05.67	7 82.23
5	80	F6	Jarvis ADAMS	Honda	8	9:38.61	50.45	74.66	1:09.38	8 77.83
6	24	FD	Phil JOHNSON	Suzuki SV 650	8	9:52.71	1:04.55	72.89	1:11.15	7 75.90
7	27	F6	Adam REDDING	Suzuki	8	10:00.08	1:11.92	71.99	1:12.11	7 74.89
8	36	FD	Gary DANGERFIELD	Suzuki SV 650	8	10:02.57	1:14.41	71.69	1:12.45	6 74.53
9	78	F6	Steve HALL	Suzuki	7	8:50.28	1 Lap	71.28	1:13.25	7 73.72
10	6	F6	Jim BARNETT	Suzuki	7	8:53.29	1 Lap	70.88	1:13.01	7 73.96
11	88	FD	David CARSON	Suzuki SV 650	7	8:55.00	1 Lap	70.65	1:13.69	6 73.28
12	24	F6	Tom FEELEY	Kawasaki	7	8:55.17	1 Lap	70.63	1:13.78	6 73.19
13	26	F6	Steve MELLOR	Kawasaki	7	8:58.77	1 Lap	70.16	1:13.57	7 73.40
14	27	FD	Gary GITTINS	Suzuki SV 650	7	9:09.23	1 Lap	68.82	1:15.11	6 71.89
15	144	FD	Keith SHEPHERD	Suzuki SV650	7	9:09.77	1 Lap	68.76	1:13.39	7 73.58
16	77	FD	Kev CARRINGTON	Hornet 600	7	9:09.79	1 Lap	68.75	1:14.69	6 72.30
17	153	FD	Martin HARVEY	Kawasaki ER650	7	9:10.48	1 Lap	68.67	1:13.71	7 73.26
18	771	FD	Dominic HERBERTSON	Suzuki SV650	7	9:18.61	1 Lap	67.67	1:15.59	3 71.44
19	22	FD	Michael OLDKNOW	Honda CB 500	7	9:37.85	1 Lap	65.41	1:18.57	6 68.73
20	71	F6	Adam SMITH	Suzuki	7	9:57.04	1 Lap	63.31	1:20.95	6 66.71

Not-Classified

20	F6	Jamie HODSON	Yamaha	3	3:29.85	DNF	77.20	1:07.13	3	80.44
----	----	--------------	--------	---	---------	-----	-------	---------	---	-------

Fastest Lap

4	F6	Jim HODSON	Yamaha					1:04.07	3	84.28
24	FD	Phil JOHNSON	Suzuki SV 650					1:11.15	7	75.90

No. 144 - Time includes a 10 second jump start penalty

Race Qualifying Time - 9:40.98 (F6)

Race Qualifying Time - 10:51.98 (FD)

Start Time : 13:30

HS Sports Timing and Results Systems - www.hssports.co.uk

07 May 12 13:43

Clerk of Course :	Time Issued :	Chief Timekeeper : Ken Cooper
-------------------	---------------	-------------------------------

THESE RESULTS REMAIN PROVISIONAL FOR A MINIMUM OF 30 MINUTES FROM THE TIME OF ISSUE



CLASS RESULT - RACE 8 / 8A

FORMULA 600

SUPPORTED BY HEATHYARDS LTD & BROOKSIDE PRESS DESIGN & PRINT LTD

PI	No	Cl	Name	Machine	Laps	Time	MPH	Best Lap on	MPH
1	4	F6	Jim HODSON	Yamaha	8	8:48.16	81.79	1:04.07	3 84.28
2	44	F6	Rob HODSON	Yamaha	8	8:54.85	80.77	1:04.81	4 83.32
3	60	F6	Phil GIBBON	Honda	8	9:05.66	79.17	1:05.61	7 82.30
4	46	F6	Richard WARDLE	Kawasaki	8	9:05.89	79.14	1:05.67	7 82.23
5	80	F6	Jarvis ADAMS	Honda	8	9:38.61	74.66	1:09.38	8 77.83
6	27	F6	Adam REDDING	Suzuki	8	10:00.08	71.99	1:12.11	7 74.89
7	78	F6	Steve HALL	Suzuki	7	8:50.28	71.28	1:13.25	7 73.72
8	6	F6	Jim BARNETT	Suzuki	7	8:53.29	70.88	1:13.01	7 73.96
9	24	F6	Tom FEELEY	Kawasaki	7	8:55.17	70.63	1:13.78	6 73.19
10	26	F6	Steve MELLOR	Kawasaki	7	8:58.77	70.16	1:13.57	7 73.40
11	71	F6	Adam SMITH	Suzuki	7	9:57.04	63.31	1:20.95	6 66.71

Not-Classified

20	F6	Jamie HODSON	Yamaha	3	3:29.85	DNF	77.20	1:07.13	3 80.44
----	----	--------------	--------	---	---------	-----	-------	---------	---------

Fastest Lap

4	F6	Jim HODSON	Yamaha					1:04.07	3 84.28
---	----	------------	--------	--	--	--	--	---------	---------

No. 144 - Time includes a 10 second jump start penalty

Race Qualifying Time - 9:40.98

Start Time : 13:30

HS Sports Timing and Results Systems - www.hssports.co.uk

07 May 12 13:44

Clerk of Course :

Time Issued :

Chief Timekeeper : Ken Cooper

THESE RESULTS REMAIN PROVISIONAL FOR A MINIMUM OF 30 MINUTES FROM THE TIME OF ISSUE



CLASS RESULT - RACE 8 / 8A

FORMULA DARLEY

SUPPORTED BY HEATHYARDS LTD & BROOKSIDE PRESS DESIGN & PRINT LTD

PI	No	CI	Name	Machine	Laps	Time	MPH	Best Lap on	MPH
1	24	FD	Phil JOHNSON	Suzuki SV 650	8	9:52.71	72.89	1:11.15	7 75.90
2	36	FD	Gary DANGERFIELD	Suzuki SV 650	8	10:02.57	71.69	1:12.45	6 74.53
3	88	FD	David CARSON	Suzuki SV 650	7	8:55.00	70.65	1:13.69	6 73.28
4	27	FD	Gary GITTINS	Suzuki SV 650	7	9:09.23	68.82	1:15.11	6 71.89
5	144	FD	Keith SHEPHERD	Suzuki SV650	7	9:09.77	68.76	1:13.39	7 73.58
6	77	FD	Kev CARRINGTON	Hornet 600	7	9:09.79	68.75	1:14.69	6 72.30
7	153	FD	Martin HARVEY	Kawasaki ER650	7	9:10.48	68.67	1:13.71	7 73.26
8	771	FD	Dominic HERBERTSON	Suzuki SV650	7	9:18.61	67.67	1:15.59	3 71.44
9	22	FD	Michael OLDKNOW	Honda CB 500	7	9:37.85	65.41	1:18.57	6 68.73

Fastest Lap

24 FD Phil JOHNSON Suzuki SV 650 1:11.15 7 75.90

No. 144 - Time includes a 10 second jump start penalty

Race Qualifying Time - 10:51.98

Start Time : 13:30

HS Sports Timing and Results Systems - www.hssports.co.uk

07 May 12 13:44

Clerk of Course :

Time Issued :

Chief Timekeeper : Ken Cooper

THESE RESULTS REMAIN PROVISIONAL FOR A MINIMUM OF 30 MINUTES FROM THE TIME OF ISSUE

FORMULA 600 & FORMULA DARLEY

LAP TIMES - RACE 8 / 8A

4 Jim HODSON

Lap	1	2	3	4	5	6	7	8	9	10
1	1:06.60	1:04.83	1:04.07	1:05.02	1:04.49	1:05.44	1:05.40	1:06.88		

6 Jim BARNETT

Lap	1	2	3	4	5	6	7	8	9	10
1	1:20.71	1:15.61	1:15.44	1:15.43	1:13.48	1:13.48	1:13.01			

20 Jamie HODSON

Lap	1	2	3	4	5	6	7	8	9	10
1	1:09.52	1:07.50	1:07.13							

22 Michael OLDKNOW

Lap	1	2	3	4	5	6	7	8	9	10
1	1:29.35	1:22.14	1:20.93	1:19.56	1:20.23	1:18.57	1:19.38			

24 Tom FEELEY

Lap	1	2	3	4	5	6	7	8	9	10
1	1:19.32	1:16.14	1:15.14	1:15.19	1:14.05	1:13.78	1:15.34			

24 Phil JOHNSON

Lap	1	2	3	4	5	6	7	8	9	10
1	1:19.00	1:13.99	1:12.67	1:13.23	1:12.59	1:11.74	1:11.15	1:12.02		

26 Steve MELLOR

Lap	1	2	3	4	5	6	7	8	9	10
1	1:22.64	1:15.86	1:15.69	1:15.60	1:14.72	1:14.23	1:13.57			

27 Adam REDDING

Lap	1	2	3	4	5	6	7	8	9	10
1	1:18.28	1:14.87	1:15.39	1:15.28	1:13.55	1:12.35	1:12.11	1:12.13		

27 Gary GITTINS

Lap	1	2	3	4	5	6	7	8	9	10
1	1:24.28	1:18.79	1:16.00	1:16.32	1:16.29	1:15.11	1:15.86			

36 Gary DANGERFIELD

Lap	1	2	3	4	5	6	7	8	9	10
1	1:19.29	1:15.09	1:13.49	1:14.85	1:12.66	1:12.45	1:13.25	1:15.04		

44 Rob HODSON

Lap	1	2	3	4	5	6	7	8	9	10
1	1:07.83	1:06.39	1:05.76	1:04.81	1:04.84	1:05.69	1:07.94	1:06.24		

46 Richard WARDLE

Lap	1	2	3	4	5	6	7	8	9	10
1	1:10.94	1:08.14	1:06.93	1:07.79	1:06.45	1:07.83	1:05.67	1:06.38		

60 Phil GIBBON

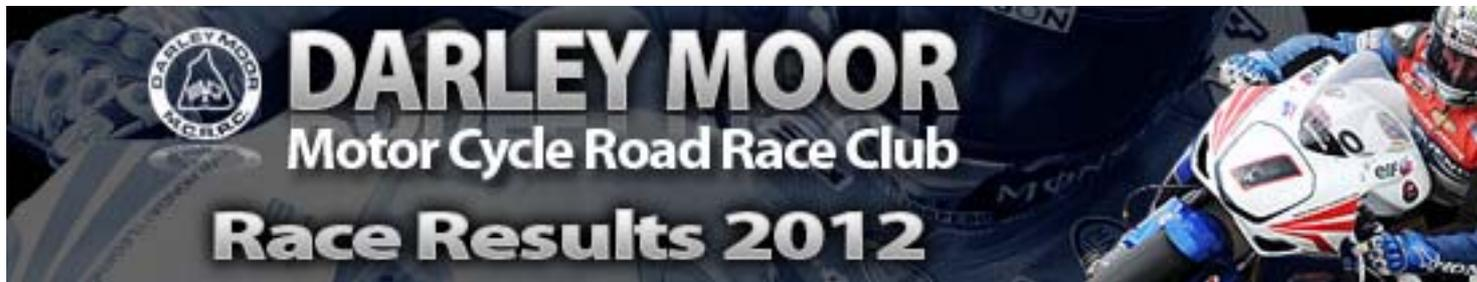
Lap	1	2	3	4	5	6	7	8	9	10
1	1:11.53	1:07.07	1:06.46	1:08.52	1:06.27	1:07.39	1:05.61	1:06.86		

71	Adam SMITH										
	Lap	1	2	3	4	5	6	7	8	9	10
	1	1:31.97	1:25.16	1:25.51	1:22.73	1:21.61	1:20.95	1:21.77			
77	Kev CARRINGTON										
	Lap	1	2	3	4	5	6	7	8	9	10
	1	1:25.39	1:18.22	1:16.13	1:15.99	1:16.37	1:14.69	1:16.12			
78	Steve HALL										
	Lap	1	2	3	4	5	6	7	8	9	10
	1	1:16.53	1:16.46	1:14.71	1:15.47	1:14.12	1:14.03	1:13.25			
80	Jarvis ADAMS										
	Lap	1	2	3	4	5	6	7	8	9	10
	1	1:16.27	1:11.35	1:12.21	1:12.17	1:10.23	1:10.24	1:10.78	1:09.38		
88	David CARSON										
	Lap	1	2	3	4	5	6	7	8	9	10
	1	1:20.19	1:16.47	1:14.68	1:15.37	1:13.73	1:13.69	1:13.97			
144	Keith SHEPHERD										
	Lap	1	2	3	4	5	6	7	8	9	10
	1	1:23.17	1:18.58	1:15.55	1:15.34	1:13.51	1:13.80	1:13.39			
153	Martin HARVEY										
	Lap	1	2	3	4	5	6	7	8	9	10
	1	1:26.31	1:18.09	1:16.34	1:16.56	1:16.63	1:16.09	1:13.71			
771	Dominic HERBERTSON										
	Lap	1	2	3	4	5	6	7	8	9	10
	1	1:25.81	1:17.98	1:15.59	1:16.66	1:17.50	1:19.18	1:19.13			

Lap Chart

FORMULA 600 & FORMULA DARLEY - RACE 8 / 8A

Lap 1		Lap 2		Lap 3		Lap 4		Lap 5		Lap 6		Lap 7		Lap 8		Lap 9		Lap 10	
No	Time	No	Time	No	Time	No	Time	No	Time	No	Time	No	Time	No	Time	No	Time	No	Time
4	1:12.03	4	2:16.86	4	3:20.93	4	4:25.95	4	5:30.44	4	6:35.88	4	7:41.28	4	8:48.16				
44	1:13.18	44	2:19.57	44	3:25.33	71	4:29.98 *1	44	5:34.98	27	6:38.26 *1	26	7:45.20 *1	78	8:50.28 *1				
20	1:15.22	20	2:22.72	20	3:29.85	44	4:30.14	22	5:39.67 *1	77	6:38.98 *1	144	7:46.38 *1	6	8:53.29 *1				
46	1:16.70	60	2:24.55	60	3:31.01	60	4:39.53	60	5:45.80	771	6:40.30 *1	44	7:48.61	44	8:54.85				
60	1:17.48	46	2:24.84	46	3:31.77	46	4:39.56	46	5:46.01	44	6:40.67	27	7:53.37 *1	88	8:55.00 *1				
78	1:22.24	80	2:33.60	80	3:45.81	80	4:57.98	71	5:52.71 *1	153	6:40.68 *1	77	7:53.67 *1	24	8:55.17 *1				
80	1:22.25	78	2:38.70	24	3:51.98	24	5:05.21	80	6:08.21	60	6:53.19	153	7:56.77 *1	26	8:58.77 *1				
27	1:24.40	27	2:39.27	78	3:53.41	78	5:08.88	24	6:17.80	46	6:53.84	60	7:58.80	60	9:05.66				
24	1:25.32	24	2:39.31	36	3:54.32	36	5:09.17	36	6:21.83	22	6:59.90 *1	771	7:59.48 *1	46	9:05.89				
24	1:25.53	36	2:40.83	27	3:54.66	27	5:09.94	78	6:23.00	71	7:14.32 *1	46	7:59.51	27	9:09.23 *1				
36	1:25.74	24	2:41.67	24	3:56.81	24	5:12.00	27	6:23.49	80	7:18.45	22	8:18.47 *1	144	9:09.77 *1				
6	1:26.84	6	2:42.45	6	3:57.89	6	5:13.32	24	6:26.05	24	7:29.54	80	8:29.23	77	9:09.79 *1				
88	1:27.09	88	2:43.56	88	3:58.24	88	5:13.61	6	6:26.80	36	7:34.28	71	8:35.27 *1	153	9:10.48 *1				
26	1:29.10	26	2:44.96	26	4:00.65	26	5:16.25	88	6:27.34	27	7:35.84	24	8:40.69	771	9:18.61 *1				
144	1:29.60	144	2:48.18	144	4:03.73	144	5:19.07	26	6:30.97	78	7:37.03	36	8:47.53	22	9:37.85 *1				
27	1:30.86	27	2:49.65	27	4:05.65	27	5:21.97	144	6:32.58	24	7:39.83	27	8:47.95	80	9:38.61				
77	1:32.27	77	2:50.49	771	4:06.14	77	5:22.61			6	7:40.28			24	9:52.71				
771	1:32.57	771	2:50.55	77	4:06.62	771	5:22.80			88	7:41.03			71	9:57.04 *1				
153	1:33.06	153	2:51.15	153	4:07.49	153	5:24.05							27	10:00.08				
22	1:37.04	22	2:59.18	22	4:20.11									36	10:02.57				
71	1:39.31	71	3:04.47																



SIDECARS

RESULT - RACE 9

SUPPORTED BY THE DARLEY DINER & WILLOW CATERING

Pl	No	Cl	Name	Machine	Laps	Time	Behind	MPH	Best Lap on	MPH
1	4	SC	HANKS/ HANKS-ELLIOTT	Molyneux Rose 600	8	9:50.37		73.17	1:11.81	3 75.20
2	75	SC	SHIPLEY/ CUNLIFFE	Suzuki 600	8	9:59.86	9.49	72.02	1:12.89	2 74.08
3	36	SC	THOMAS/ ASLAKSEN	REA 1000	8	10:01.09	10.72	71.87	1:12.48	7 74.50
4	46	SC	EADES/ GREENSMITH	Greenant 1000	8	10:04.22	13.85	71.50	1:12.25	8 74.74
5	128	SC	HORTON/ GASSON	Suzuki 600	8	10:10.37	20.00	70.78	1:14.04	7 72.93
6	6	SC	WILLIAMS/ WILLIAMS	MRE Kawasaki 600	8	10:18.21	27.84	69.88	1:14.54	8 72.44
7	13	SC	BROADSTOCK/ TRUMAN	STR 1000	8	10:24.15	33.78	69.21	1:14.74	8 72.25
8	11	SC	ALFLATT/ LANE	Baker 600	8	10:46.50	56.13	66.82	1:18.40	4 68.88

Fastest Lap

4	SC	HANKS/ HANKS-ELLIOTT	Molyneux Rose 600						1:11.81	3 75.20
---	----	----------------------	-------------------	--	--	--	--	--	---------	---------

Race Qualifying Time - 10:49.41 (SC)

Start Time : 13:45

HS Sports Timing and Results Systems - www.hssports.co.uk

07 May 12 13:56

Clerk of Course :

Time Issued :

Chief Timekeeper : Ken Cooper

THESE RESULTS REMAIN PROVISIONAL FOR A MINIMUM OF 30 MINUTES FROM THE TIME OF ISSUE

SIDECARS

LAP TIMES - RACE 9

4	HANKS/ HANKS-ELLIOTT									
Lap	1	2	3	4	5	6	7	8	9	10
1	1:14.13	1:12.49	1:11.81	1:12.68	1:12.33	1:12.89	1:13.58	1:13.54		

6	WILLIAMS/ WILLIAMS									
Lap	1	2	3	4	5	6	7	8	9	10
1	1:20.04	1:18.04	1:16.83	1:16.46	1:15.18	1:14.98	1:14.57	1:14.54		

11	ALFLATT/ LANE									
Lap	1	2	3	4	5	6	7	8	9	10
1	1:23.83	1:21.40	1:18.64	1:18.40	1:18.55	1:18.88	1:19.90	1:19.10		

13	BROADSTOCK/ TRUMAN									
Lap	1	2	3	4	5	6	7	8	9	10
1	1:23.05	1:16.14	1:16.60	1:15.76	1:16.35	1:16.50	1:16.83	1:14.74		

36	THOMAS/ ASLAKSEN									
Lap	1	2	3	4	5	6	7	8	9	10
1	1:16.70	1:15.09	1:14.83	1:14.27	1:14.34	1:13.26	1:12.48	1:12.83		

46	EADES/ GREENSMITH									
Lap	1	2	3	4	5	6	7	8	9	10
1	1:18.02	1:16.02	1:14.91	1:14.21	1:13.86	1:13.68	1:13.73	1:12.25		

75	SHIPLEY/ CUNLIFFE									
Lap	1	2	3	4	5	6	7	8	9	10
1	1:15.78	1:12.89	1:13.77	1:13.35	1:14.32	1:13.89	1:14.43	1:14.58		

128	HORTON/ GASSON									
Lap	1	2	3	4	5	6	7	8	9	10
1	1:16.20	1:16.53	1:17.15	1:15.57	1:15.20	1:14.40	1:14.04	1:14.24		

Lap Chart

SIDECARS - RACE 9

Lap 1		Lap 2		Lap 3		Lap 4		Lap 5		Lap 6		Lap 7		Lap 8		Lap 9		Lap 10	
No	Time	No	Time	No	Time	No	Time	No	Time	No	Time	No	Time	No	Time	No	Time	No	Time
4	1:21.05	4	2:33.54	4	3:45.35	4	4:58.03	4	6:10.36	4	7:23.25	4	8:36.83	4	9:50.37				
75	1:22.63	75	2:35.52	75	3:49.29	75	5:02.64	75	6:16.96	75	7:30.85	75	8:45.28	75	9:59.86				
128	1:23.24	36	2:39.08	36	3:53.91	36	5:08.18	36	6:22.52	36	7:35.78	36	8:48.26	36	10:01.09				
36	1:23.99	128	2:39.77	46	3:56.49	46	5:10.70	46	6:24.56	46	7:38.24	46	8:51.97	46	10:04.22				
46	1:25.56	46	2:41.58	128	3:56.92	128	5:12.49	128	6:27.69	128	7:42.09	128	8:56.13	128	10:10.37				
6	1:27.61	6	2:45.65	6	4:02.48	6	5:18.94	6	6:34.12	6	7:49.10	6	9:03.67	6	10:18.21				
13	1:31.23	13	2:47.37	13	4:03.97	13	5:19.73	13	6:36.08	13	7:52.58	13	9:09.41	13	10:24.15				
11	1:31.63	11	2:53.03	11	4:11.67	11	5:30.07	11	6:48.62	11	8:07.50	11	9:27.40	11	10:46.50				



PEAK CUP RESULT - RACE 10

SUPPORTED BY ALLOY WHEEL CENTRE OF RUGELEY

Pl	No	Cl	Name	Machine	Laps	Time	Behind	MPH	Best Lap on	MPH
1	4	PC	Jim HODSON	Yamaha 1000	10	10:31.27		85.54	1:01.48	3 87.83
2	44	PC	Rob HODSON	Yamaha 600	10	10:44.15	12.88	83.83	1:02.66	9 86.18
3	36	PC	Jamie PEARSON	Honda 1000	10	10:49.85	18.58	83.10	1:02.32	7 86.65
4	46	PC	Richard WARDLE	Kawasaki 600	10	10:50.91	19.64	82.96	1:02.27	8 86.72
5	60	PC	Phil GIBBON	Honda 600	10	10:55.21	23.94	82.42	1:03.10	10 85.58
6	86	PC	Phil WORTHINGTON	Suzuki 1000	10	10:57.15	25.88	82.17	1:03.48	10 85.07
7	42	PC	Louis TURNER-LAURENT	BMW 1000	10	10:58.46	27.19	82.01	1:04.27	10 84.02
8	95	PC	Danny SMITH	Yamaha 1000	10	11:07.06	35.79	80.95	1:04.10	8 84.24
9	6	PC	Jim BARNETT	Suzuki 600	10	11:25.18	53.91	78.81	1:06.39	10 81.34
10	27	PC	Adam REDDING	Suzuki 600	10	11:35.98	1:04.71	77.59	1:07.83	8 79.61
11	16	PC	Dean CULLEY	Yamaha 1000	9	10:40.06	1 Lap	75.93	1:08.94	9 78.33
12	176	PC	Ian MORGAN	Yamaha 1000	9	10:46.53	1 Lap	75.17	1:09.57	2 77.62
13	26	PC	Steve MELLOR	Kawasaki 600	9	10:49.24	1 Lap	74.86	1:09.50	8 77.70
14	78	PC	Steve HALL	Suzuki 600	9	10:50.41	1 Lap	74.72	1:08.74	7 78.56
15	24	PC	Tom FEELEY	Kawasaki	9	11:04.24	1 Lap	73.17	1:11.37	5 75.66
16	96	PC	Simon GIBBONS	Honda 1000	9	11:10.39	1 Lap	72.50	1:11.20	5 75.84
17	122	PC	Brian SUDDS	Yamaha 600	8	10:32.77	2 Laps	68.27	1:14.77	7 72.22
Not-Classified										
	80	PC	Jarvis ADAMS	Honda 600	2	2:28.04	DNF	72.95	1:10.32	2 76.79
	11	PC	Anthony PORTER	Honda 600	2	2:52.82	DNF	62.49	1:19.66	2 67.79
Fastest Lap										
	4	PC	Jim HODSON	Yamaha 1000					1:01.48	3 87.83

Race Qualifying Time - 11:34.40 (PC)

Start Time : 14:38

HS Sports Timing and Results Systems - www.hssports.co.uk

07 May 12 14:51

Clerk of Course :

Time Issued :

Chief Timekeeper : Ken Cooper

THESE RESULTS REMAIN PROVISIONAL FOR A MINIMUM OF 30 MINUTES FROM THE TIME OF ISSUE

PEAK CUP

LAP TIMES - RACE 10

4	Jim HODSON										
	Lap	1	2	3	4	5	6	7	8	9	10
	1	1:03.92	1:02.25	1:01.48	1:02.13	1:02.15	1:01.87	1:03.35	1:03.20	1:03.16	1:02.50
6	Jim BARNETT										
	Lap	1	2	3	4	5	6	7	8	9	10
	1	1:10.89	1:07.68	1:08.01	1:08.61	1:07.99	1:07.60	1:07.49	1:07.41	1:07.11	1:06.39
11	Anthony PORTER										
	Lap	1	2	3	4	5	6	7	8	9	10
	1	1:25.99	1:19.66								
16	Dean CULLEY										
	Lap	1	2	3	4	5	6	7	8	9	10
	1	1:15.31	1:10.08	1:10.45	1:10.45	1:09.78	1:09.86	1:09.57	1:09.23	1:08.94	
24	Tom FEELEY										
	Lap	1	2	3	4	5	6	7	8	9	10
	1	1:17.96	1:12.82	1:13.01	1:12.45	1:11.37	1:13.01	1:13.35	1:11.59	1:12.14	
26	Steve MELLOR										
	Lap	1	2	3	4	5	6	7	8	9	10
	1	1:17.20	1:11.62	1:12.17	1:11.88	1:10.76	1:10.59	1:09.59	1:09.50	1:09.50	
27	Adam REDDING										
	Lap	1	2	3	4	5	6	7	8	9	10
	1	1:11.82	1:09.71	1:09.22	1:09.19	1:08.53	1:08.19	1:08.15	1:07.83	1:08.66	1:08.61
36	Jamie PEARSON										
	Lap	1	2	3	4	5	6	7	8	9	10
	1	1:07.12	1:04.50	1:04.42	1:03.98	1:03.64	1:04.74	1:02.32	1:03.85	1:03.38	1:06.35
42	Louis TURNER-LAURENT										
	Lap	1	2	3	4	5	6	7	8	9	10
	1	1:07.70	1:05.63	1:04.43	1:04.77	1:05.00	1:04.78	1:04.29	1:05.19	1:06.84	1:04.27
44	Rob HODSON										
	Lap	1	2	3	4	5	6	7	8	9	10
	1	1:06.76	1:03.67	1:04.30	1:04.04	1:03.55	1:03.71	1:03.35	1:03.81	1:02.66	1:02.88
46	Richard WARDLE										
	Lap	1	2	3	4	5	6	7	8	9	10
	1	1:07.91	1:05.89	1:04.37	1:04.71	1:04.84	1:04.96	1:03.59	1:02.27	1:04.01	1:02.65
60	Phil GIBBON										
	Lap	1	2	3	4	5	6	7	8	9	10
	1	1:09.22	1:05.84	1:04.87	1:04.02	1:04.61	1:04.37	1:04.13	1:04.25	1:05.08	1:03.10
78	Steve HALL										
	Lap	1	2	3	4	5	6	7	8	9	10
	1	1:16.72	1:13.74	1:11.74	1:12.20	1:10.38	1:09.29	1:08.74	1:11.18	1:10.17	

80	Jarvis ADAMS										
	Lap	1	2	3	4	5	6	7	8	9	10
	1	1:11.64	1:10.32								
86	Phil WORTHINGTON										
	Lap	1	2	3	4	5	6	7	8	9	10
	1	1:09.58	1:05.90	1:04.69	1:04.59	1:04.74	1:04.47	1:04.12	1:04.11	1:05.57	1:03.48
95	Danny SMITH										
	Lap	1	2	3	4	5	6	7	8	9	10
	1	1:07.48	1:06.60	1:05.95	1:04.98	1:05.38	1:05.52	1:04.82	1:04.10	1:04.63	1:12.30
96	Simon GIBBONS										
	Lap	1	2	3	4	5	6	7	8	9	10
	1	1:22.67	1:13.70	1:11.93	1:11.83	1:11.20	1:11.74	1:12.25	1:13.50	1:13.95	
122	Brian SUDDS										
	Lap	1	2	3	4	5	6	7	8	9	10
	1	1:22.48	1:18.91	1:17.57	1:17.36	1:20.18	1:17.88	1:14.77	1:16.40		
176	Ian MORGAN										
	Lap	1	2	3	4	5	6	7	8	9	10
	1	1:14.10	1:09.57	1:10.38	1:11.22	1:09.99	1:10.35	1:09.67	1:14.03	1:10.90	

Lap Chart

PEAK CUP - RACE 10

Lap 1		Lap 2		Lap 3		Lap 4		Lap 5		Lap 6		Lap 7		Lap 8		Lap 9		Lap 10	
No	Time	No	Time	No	Time	No	Time	No	Time	No	Time	No	Time	No	Time	No	Time	No	Time
4	1:09.18	4	2:11.43	4	3:12.91	4	4:15.04	4	5:17.19	4	6:19.06	4	7:22.41	4	8:25.61	4	9:28.77	4	10:31.27
44	1:12.18	44	2:15.85	44	3:20.15	44	4:24.19	122	5:23.54 *1	44	6:31.45	24	7:27.16 *1	78	8:29.06 *1	16	9:31.12 *1	122	10:32.77 *2
36	1:12.67	36	2:17.17	36	3:21.59	36	4:25.57	44	5:27.74	36	6:33.95	96	7:30.69 *1	26	8:30.24 *1	176	9:35.63 *1	16	10:40.06 *1
95	1:12.78	42	2:18.89	42	3:23.32	42	4:28.09	36	5:29.21	42	6:37.87	44	7:34.80	44	8:38.61	26	9:39.74 *1	44	10:44.15
42	1:13.26	95	2:19.38	46	3:23.88	46	4:28.59	42	5:33.09	46	6:38.39	36	7:36.27	36	8:40.12	78	9:40.24 *1	176	10:46.53 *1
46	1:13.62	46	2:19.51	95	3:25.33	60	4:29.67	46	5:33.43	60	6:38.65	46	7:41.98	24	8:40.51 *1	44	9:41.27	26	10:49.24 *1
60	1:14.94	60	2:20.78	60	3:25.65	95	4:30.31	60	5:34.28	86	6:39.87	42	7:42.16	96	8:42.94 *1	36	9:43.50	36	10:49.85
86	1:15.48	86	2:21.38	86	3:26.07	86	4:30.66	86	5:35.40	95	6:41.21	60	7:42.78	46	8:44.25	46	9:48.26	78	10:50.41 *1
6	1:16.89	6	2:24.57	6	3:32.58	6	4:41.19	95	5:35.69	122	6:43.72 *1	86	7:43.99	60	8:47.03	24	9:52.10 *1	46	10:50.91
80	1:17.72	27	2:27.60	27	3:36.82	27	4:46.01	6	5:49.18	6	6:56.78	95	7:46.03	42	8:47.35	60	9:52.11	60	10:55.21
27	1:17.89	80	2:28.04	176	3:40.37	176	4:51.59	27	5:54.54	27	7:02.73	122	8:01.60 *1	86	8:48.10	86	9:53.67	86	10:57.15
176	1:20.42	176	2:29.99	16	3:42.23	16	4:52.68	176	6:01.58	176	7:11.93	6	8:04.27	95	8:50.13	42	9:54.19	42	10:58.46
16	1:21.70	16	2:31.78	26	3:47.42	26	4:59.30	16	6:02.46	16	7:12.32	27	8:10.88	6	9:11.68	95	9:54.76	24	11:04.24 *1
78	1:22.97	26	2:35.25	78	3:48.45	78	5:00.65	26	6:10.06	78	7:20.32	176	8:21.60	122	9:16.37 *1	96	9:56.44 *1	95	11:07.06
26	1:23.63	78	2:36.71	24	3:50.33	24	5:02.78	78	6:11.03	26	7:20.65	16	8:21.89	27	9:18.71	6	10:18.79	96	11:10.39 *1
24	1:24.50	24	2:37.32	96	3:55.92	96	5:07.75	24	6:14.15							27	10:27.37	6	11:25.18
122	1:29.70	96	2:43.99	122	4:06.18			96	6:18.95									27	11:35.98
96	1:30.29	122	2:48.61																
11	1:33.16	11	2:52.82																



LIGHTWEIGHTS & 125cc

RESULT - RACE 11 / 11A

SUPPORTED BY GRAHAM THOMAS & LUSCOMBE CONSULTING

Pl	No	Cl	Name	Machine	Laps	Time	Behind	MPH	Best Lap on	MPH
1	35	LW	Adam HOARE	Honda	8	9:00.62		79.91	1:05.14	7 82.90
2	72	GP	Ricky TARREN	Honda 125	8	9:25.69	25.07	76.37	1:08.59	8 78.73
3	17	GP	Paul HEDISON	Honda	8	10:05.27	1:04.65	71.37	1:13.65	5 73.32
4	17	LW	Dave HEDISON	Honda 250	8	10:07.25	1:06.63	71.14	1:13.56	7 73.41
5	4	GP	Jamie EDWARDS	Aprilia	8	10:11.63	1:11.01	70.63	1:13.89	8 73.08
6	112	125	James NAGY	Aprilia 125	7	9:13.38	1 Lap	68.31	1:16.02	5 71.03
7	1	125	David CARSON	Aprilia	7	9:13.42	1 Lap	68.30	1:16.57	7 70.52
8	28	125	Kennan ARMSTRONG	Aprilia	7	9:13.92	1 Lap	68.24	1:16.51	5 70.58
9	22	125	Jordan RUSHBY	Aprilia	7	9:22.11	1 Lap	67.25	1:17.44	6 69.73
10	74	125	Joey THOMPSON	Aprilia 125	7	9:39.54	1 Lap	65.22	1:20.26	7 67.28
11	303	125	Aiden WALKER	Aprilia	7	9:39.98	1 Lap	65.17	1:18.63	7 68.68
12	30	125	William GREEN	Aprilia	7	10:00.62	1 Lap	62.93	1:23.29	7 64.83

Not-Classified

55	GP	Lee SHALLCROSS	Honda 125	5	6:00.47	DNF	74.90	1:08.97	5 78.29
65	125	Joshua OWENS	Honda 80	0		Starter			
85	GP	Kane HUDSON	Honda	0		Starter			

Fastest Lap

35	LW	Adam HOARE	Honda					1:05.14	7 82.90
72	GP	Ricky TARREN	Honda 125					1:08.59	8 78.73
112	125	James NAGY	Aprilia 125					1:16.02	5 71.03

Race Qualifying Time - 9:54.68 (LW)

Race Qualifying Time - 10:22.26 (GP)

Start Time : 14:55

HS Sports Timing and Results Systems - www.hssports.co.uk

07 May 12 15:05

Clerk of Course :	Time Issued :	Chief Timekeeper : Ken Cooper
-------------------	---------------	-------------------------------

THESE RESULTS REMAIN PROVISIONAL FOR A MINIMUM OF 30 MINUTES FROM THE TIME OF ISSUE



CLASS RESULT - RACE 11 / 11A

FORMULA 125

SUPPORTED BY GRAHAM THOMAS & LUSCOMBE CONSULTING

PI	No	CI	Name	Machine	Laps	Time	MPH	Best Lap on	MPH
1	112	125	James NAGY	Aprilia 125	7	9:13.38	68.31	1:16.02	5 71.03
2	1	125	David CARSON	Aprilia	7	9:13.42	68.30	1:16.57	7 70.52
3	28	125	Kennan ARMSTRONG	Aprilia	7	9:13.92	68.24	1:16.51	5 70.58
4	22	125	Jordan RUSHBY	Aprilia	7	9:22.11	67.25	1:17.44	6 69.73
5	74	125	Joey THOMPSON	Aprilia 125	7	9:39.54	65.22	1:20.26	7 67.28
6	303	125	Aiden WALKER	Aprilia	7	9:39.98	65.17	1:18.63	7 68.68
7	30	125	William GREEN	Aprilia	7	10:00.62	62.93	1:23.29	7 64.83

Not-Classified

65	125	Joshua OWENS	Honda 80	0	Starter
----	-----	--------------	----------	---	---------

Fastest Lap

112	125	James NAGY	Aprilia 125	1:16.02	5 71.03
-----	-----	------------	-------------	---------	---------

Start Time : 14:55

HS Sports Timing and Results Systems - www.hssports.co.uk

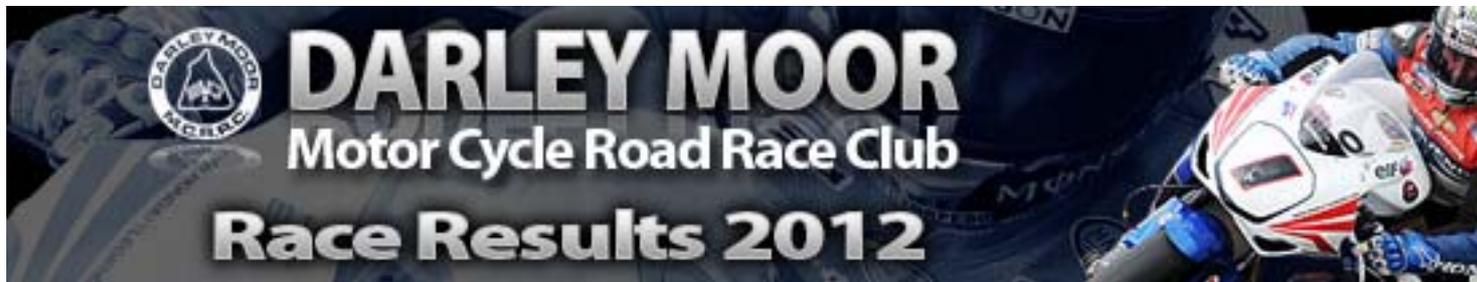
07 May 12 15:06

Clerk of Course :

Time Issued :

Chief Timekeeper : Ken Cooper

THESE RESULTS REMAIN PROVISIONAL FOR A MINIMUM OF 30 MINUTES FROM THE TIME OF ISSUE



CLASS RESULT - RACE 11 / 11A

125cc GRAND PRIX

SUPPORTED BY GRAHAM THOMAS & LUSCOMBE CONSULTING

Pl	No	Cl	Name	Machine	Laps	Time	MPH	Best Lap on	MPH
1	72	GP	Ricky TARREN	Honda 125	8	9:25.69	76.37	1:08.59	8 78.73
2	17	GP	Paul HEDISON	Honda	8	10:05.27	71.37	1:13.65	5 73.32
3	4	GP	Jamie EDWARDS	Aprilia	8	10:11.63	70.63	1:13.89	8 73.08

Not-Classified

55	GP	Lee SHALLCROSS	Honda 125	5	6:00.47	DNF	74.90	1:08.97	5 78.29
85	GP	Kane HUDSON	Honda	0		Starter			

Fastest Lap

72	GP	Ricky TARREN	Honda 125					1:08.59	8 78.73
----	----	--------------	-----------	--	--	--	--	---------	---------

Race Qualifying Time - 10:22.26

Start Time : 14:55

HS Sports Timing and Results Systems - www.hssports.co.uk

07 May 12 15:06

Clerk of Course :

Time Issued :

Chief Timekeeper : Ken Cooper

THESE RESULTS REMAIN PROVISIONAL FOR A MINIMUM OF 30 MINUTES FROM THE TIME OF ISSUE



CLASS RESULT - RACE 11 / 11A

LIGHTWEIGHTS

SUPPORTED BY GRAHAM THOMAS & LUSCOMBE CONSULTING

PI	No	Cl	Name	Machine	Laps	Time	MPH	Best Lap on	MPH
1	35	LW	Adam HOARE	Honda	8	9:00.62	79.91	1:05.14	7 82.90
2	17	LW	Dave HEDISON	Honda 250	8	10:07.25	71.14	1:13.56	7 73.41

Fastest Lap

35	LW	Adam HOARE	Honda	1:05.14	7	82.90
----	----	------------	-------	---------	---	-------

Race Qualifying Time - 9:54.68

Start Time : 14:55

HS Sports Timing and Results Systems - www.hssports.co.uk

07 May 12 15:06

Clerk of Course :

Time Issued :

Chief Timekeeper : Ken Cooper

THESE RESULTS REMAIN PROVISIONAL FOR A MINIMUM OF 30 MINUTES FROM THE TIME OF ISSUE

LIGHTWEIGHTS & 125cc

LAP TIMES - RACE 11 / 11A

1	David CARSON									
Lap	1	2	3	4	5	6	7	8	9	10
1	1:21.88	1:18.16	1:18.31	1:17.39	1:16.76	1:17.05	1:16.57			
4	Jamie EDWARDS									
Lap	1	2	3	4	5	6	7	8	9	10
1	1:19.30	1:16.07	1:15.48	1:15.67	1:14.28	1:15.04	1:14.69	1:13.89		
17	Paul HEDISON									
Lap	1	2	3	4	5	6	7	8	9	10
1	1:17.04	1:15.97	1:14.68	1:14.51	1:13.65	1:14.25	1:14.40	1:14.34		
17	Dave HEDISON									
Lap	1	2	3	4	5	6	7	8	9	10
1	1:16.99	1:15.72	1:15.14	1:15.81	1:15.21	1:14.76	1:13.56	1:14.02		
22	Jordan RUSHBY									
Lap	1	2	3	4	5	6	7	8	9	10
1	1:23.70	1:19.69	1:18.42	1:18.14	1:17.92	1:17.44	1:19.49			
28	Kennan ARMSTRONG									
Lap	1	2	3	4	5	6	7	8	9	10
1	1:22.71	1:19.18	1:18.08	1:16.60	1:16.51	1:17.09	1:16.80			
30	William GREEN									
Lap	1	2	3	4	5	6	7	8	9	10
1	1:27.59	1:24.42	1:23.87	1:24.37	1:24.15	1:24.33	1:23.29			
35	Adam HOARE									
Lap	1	2	3	4	5	6	7	8	9	10
1	1:10.99	1:07.87	1:06.47	1:06.13	1:06.22	1:05.93	1:05.14	1:06.15		
55	Lee SHALLCROSS									
Lap	1	2	3	4	5	6	7	8	9	10
1	1:13.63	1:12.00	1:10.18	1:09.33	1:08.97					
72	Ricky TARREN									
Lap	1	2	3	4	5	6	7	8	9	10
1	1:12.93	1:09.71	1:09.69	1:09.60	1:09.77	1:09.70	1:09.23	1:08.59		
74	Joey THOMPSON									
Lap	1	2	3	4	5	6	7	8	9	10
1	1:24.26	1:21.89	1:21.79	1:21.65	1:21.39	1:20.63	1:20.26			
112	James NAGY									
Lap	1	2	3	4	5	6	7	8	9	10
1	1:22.45	1:19.13	1:18.71	1:17.15	1:16.02	1:16.79	1:16.25			
303	Aiden WALKER									
Lap	1	2	3	4	5	6	7	8	9	10
1	1:26.90	1:22.83	1:22.10	1:21.26	1:21.19	1:19.13	1:18.63			

Lap Chart

LIGHTWEIGHTS & 125cc - RACE 11 / 11A

Lap 1		Lap 2		Lap 3		Lap 4		Lap 5		Lap 6		Lap 7		Lap 8		Lap 9		Lap 10	
No	Time	No	Time	No	Time	No	Time	No	Time	No	Time	No	Time	No	Time	No	Time	No	Time
35	1:16.71	35	2:24.58	35	3:31.05	35	4:37.18	35	5:43.40	35	6:49.33	35	7:54.47	35	9:00.62				
72	1:19.40	72	2:29.11	72	3:38.80	72	4:48.40	30	5:48.85 *1	74	6:58.65 *1	1	7:56.85 *1	112	9:13.38 *1				
55	1:19.99	55	2:31.99	55	3:42.17	55	4:51.50	72	5:58.17	303	7:02.22 *1	28	7:57.12 *1	1	9:13.42 *1				
17	1:23.03	17	2:38.75	17	3:53.89	17	5:08.63	55	6:00.47	72	7:07.87	112	7:57.13 *1	28	9:13.92 *1				
17	1:23.47	17	2:39.44	17	3:54.12	17	5:09.70	17	6:22.28	30	7:13.00 *1	22	8:02.62 *1	22	9:22.11 *1				
4	1:26.51	4	2:42.58	4	3:58.06	4	5:13.73	17	6:24.91	17	7:36.53	72	8:17.10	72	9:25.69				
1	1:29.18	1	2:47.34	1	4:05.65	1	5:23.04	4	6:28.01	17	7:39.67	74	8:19.28 *1	74	9:39.54 *1				
112	1:29.33	112	2:48.46	28	4:06.92	28	5:23.52	1	6:39.80	4	7:43.05	303	8:21.35 *1	303	9:39.98 *1				
28	1:29.66	28	2:48.84	112	4:07.17	112	5:24.32	28	6:40.03			30	8:37.33 *1	30	10:00.62 *1				
22	1:31.01	22	2:50.70	22	4:09.12	22	5:27.26	112	6:40.34			17	8:50.93	17	10:05.27				
74	1:31.93	74	2:53.82	74	4:15.61	74	5:37.26	22	6:45.18			17	8:53.23	17	10:07.25				
303	1:34.84	303	2:57.67	303	4:19.77	303	5:41.03					4	8:57.74	4	10:11.63				
30	1:36.19	30	3:00.61	30	4:24.48														



PRE 98's

RESULT - RACE 12

SUPPORTED BY

Pl	No	Cl	Name	Machine	Laps	Time	Behind	MPH	Best Lap on	MPH
1	176	P9	Ian MORGAN	Yamaha 1000	8	9:15.92		77.71	1:07.00	2 80.60
2	16	P9	Stu RILEY	Yamaha 600	8	9:24.03	8.11	76.59	1:08.76	7 78.53
3	41	P9	Alex GALLEMORE	Honda 600	8	9:40.19	24.27	74.46	1:09.69	7 77.49
4	29	P9	Dean EPHGRAVE	Honda 600	8	9:46.82	30.90	73.62	1:11.41	8 75.62
5	53	P9	Tim SAYERS	Yamaha 400	8	10:10.24	54.32	70.79	1:13.49	6 73.48
6	76	P9	Mark SUMNER	Honda 600	8	10:27.07	1:11.15	68.89	1:15.89	2 71.16
7	75	P9	Robert GARMORY	Kawasaki 400	7	9:45.80	1 Lap	64.53	1:20.71	2 66.91
Not-Classified										
	169	P9	Dave HAYDOCK	Yamaha 1000	5	6:37.21	DNF	67.97	1:15.01	3 71.99
	27	P9	Marcus GOOSE	Aprilia 1000	4	5:19.08	DNF	67.69	1:16.81	2 70.30
Fastest Lap										
	176	P9	Ian MORGAN	Yamaha 1000					1:07.00	2 80.60

Race Qualifying Time - 10:11.51 (P9)

Start Time : 15:09

HS Sports Timing and Results Systems - www.hssports.co.uk

07 May 12 15:20

Clerk of Course :

Time Issued :

Chief Timekeeper : Ken Cooper

THESE RESULTS REMAIN PROVISIONAL FOR A MINIMUM OF 30 MINUTES FROM THE TIME OF ISSUE

PRE 98's

LAP TIMES - RACE 12

16	Stu RILEY										
	Lap	1	2	3	4	5	6	7	8	9	10
	1	1:11.59	1:09.64	1:09.74	1:10.00	1:09.63	1:09.11	1:08.76	1:09.72		

27	Marcus GOOSE										
	Lap	1	2	3	4	5	6	7	8	9	10
	1	1:19.74	1:16.81	1:17.63	1:18.42						

29	Dean EPHGRAVE										
	Lap	1	2	3	4	5	6	7	8	9	10
	1	1:15.04	1:13.41	1:13.28	1:11.68	1:12.50	1:11.99	1:11.46	1:11.41		

41	Alex GALLEMORE										
	Lap	1	2	3	4	5	6	7	8	9	10
	1	1:14.95	1:13.40	1:13.01	1:09.82	1:10.43	1:10.88	1:09.69	1:11.82		

53	Tim SAYERS										
	Lap	1	2	3	4	5	6	7	8	9	10
	1	1:16.52	1:15.10	1:16.39	1:16.63	1:14.94	1:13.49	1:15.37	1:15.17		

75	Robert GARMORY										
	Lap	1	2	3	4	5	6	7	8	9	10
	1	1:21.35	1:20.71	1:22.28	1:23.37	1:23.53	1:24.17	1:23.62			

76	Mark SUMNER										
	Lap	1	2	3	4	5	6	7	8	9	10
	1	1:17.71	1:15.89	1:16.36	1:17.85	1:16.96	1:18.41	1:18.87	1:18.70		

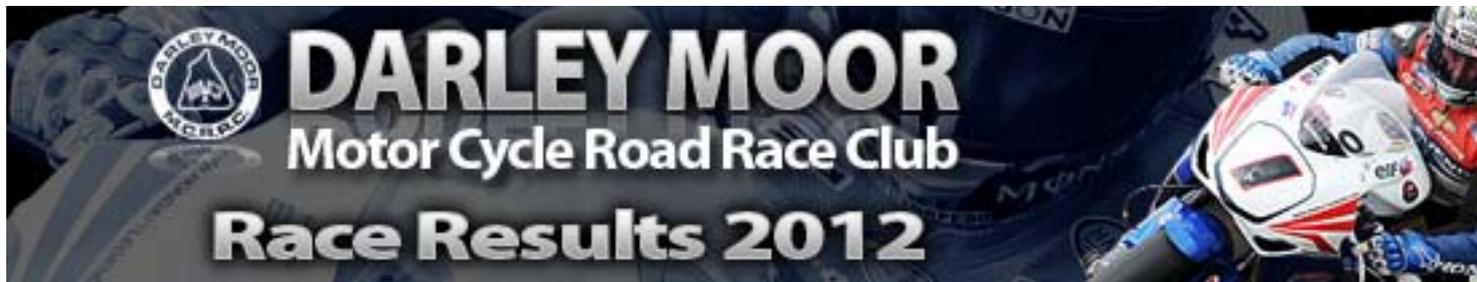
169	Dave HAYDOCK										
	Lap	1	2	3	4	5	6	7	8	9	10
	1	1:22.81	1:16.45	1:15.01	1:16.08	1:18.98					

176	Ian MORGAN										
	Lap	1	2	3	4	5	6	7	8	9	10
	1	1:07.40	1:07.00	1:07.73	1:08.51	1:09.24	1:09.68	1:09.72	1:11.26		

Lap Chart

PRE 98's - RACE 12

Lap 1		Lap 2		Lap 3		Lap 4		Lap 5		Lap 6		Lap 7		Lap 8		Lap 9		Lap 10	
No	Time	No	Time	No	Time	No	Time	No	Time	No	Time	No	Time	No	Time	No	Time	No	Time
176	1:12.78	176	2:19.78	176	3:27.51	176	4:36.02	176	5:45.26	176	6:54.94	176	8:04.66	176	9:15.92				
16	1:17.43	16	2:27.07	16	3:36.81	16	4:46.81	16	5:56.44	75	6:58.01 *1	16	8:14.31	16	9:24.03				
29	1:21.09	29	2:34.50	41	3:47.55	41	4:57.37	41	6:07.80	16	7:05.55	75	8:22.18 *1	41	9:40.19				
41	1:21.14	41	2:34.54	29	3:47.78	29	4:59.46	29	6:11.96	41	7:18.68	41	8:28.37	75	9:45.80 *1				
53	1:23.15	53	2:38.25	53	3:54.64	53	5:11.27	53	6:26.21	29	7:23.95	29	8:35.41	29	9:46.82				
76	1:24.03	76	2:39.92	76	3:56.28	76	5:14.13	76	6:31.09	53	7:39.70	53	8:55.07	53	10:10.24				
27	1:26.22	27	2:43.03	27	4:00.66	169	5:18.23	169	6:37.21	76	7:49.50	76	9:08.37	76	10:27.07				
75	1:28.12	169	2:47.14	169	4:02.15	27	5:19.08												
169	1:30.69	75	2:48.83	75	4:11.11	75	5:34.48												



SOUND OF THUNDER

RESULT - RACE 13

SUPPORTED BY PENNINE TEA AND COFFEE LTD OF HALIFAX

Pl	No	Cl	Name	Machine	Laps	Time	Behind	MPH	Best Lap on	MPH
1	17	ST	Martyn GREEN	Triumph 675	8	9:06.24		79.09	1:05.86	7 81.99
2	48	ST	Chris GARDNER	Triumph 675	8	9:06.57	0.33	79.04	1:06.22	7 81.55
3	41	ST	Mark TOMKINSON	Triumph 675	8	9:09.52	3.28	78.61	1:05.61	6 82.30
4	18	MT	Lee VERNON	Kawasaki 650	8	9:16.15	9.91	77.68	1:07.65	6 79.82
5	36	MT	Gary DANGERFIELD	Suzuki SV 650	8	9:16.92	10.68	77.57	1:07.61	8 79.87
6	24	MT	Phil JOHNSON	Suzuki SV 650	8	9:28.58	22.34	75.98	1:09.18	6 78.06
7	88	MT	David CARSON	Suzuki SV 650	8	9:36.60	30.36	74.92	1:09.76	6 77.41
8	771	MT	Dominic HERBERTSON	Suzuki SV650	8	9:36.80	30.56	74.90	1:09.57	6 77.62
9	144	MT	Keith SHEPHERD	Suzuki SV650	8	9:37.29	31.05	74.83	1:09.87	7 77.29
10	153	MT	Martin HARVEY	Kawasaki ER650	8	9:37.54	31.30	74.80	1:09.61	8 77.58
11	711	ST	Gary HENRIKSEN	Aprilia 1000	8	10:02.70	56.46	71.68	1:13.13	3 73.84
12	22	MT	Michael OLDKNOW	Honda CB 500	7	9:36.31	1 Lap	65.59	1:19.36	7 68.04

Fastest Lap

41	ST	Mark TOMKINSON	Triumph 675	1:05.61	6	82.30
36	MT	Gary DANGERFIELD	Suzuki SV 650	1:07.61	8	79.87

Race Qualifying Time - 10:00.86 (ST)

Race Qualifying Time - 10:11.77 (MT)

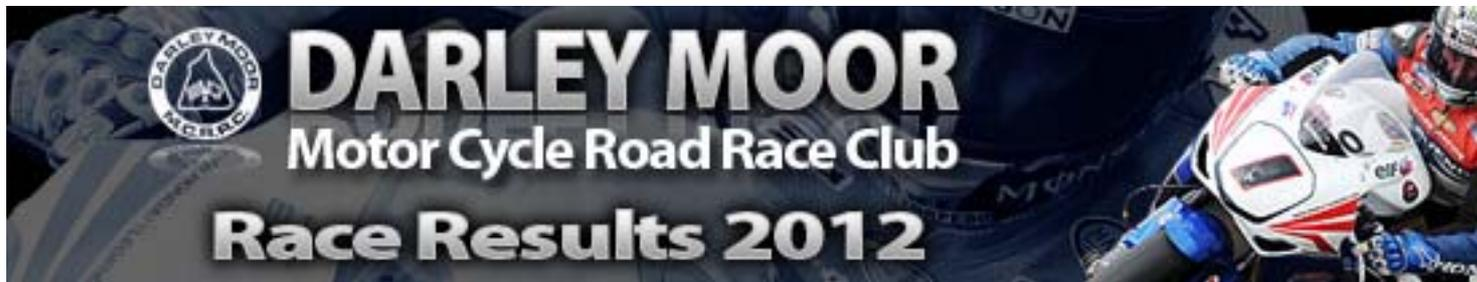
Start Time : 15:24

HS Sports Timing and Results Systems - www.hssports.co.uk

07 May 12 15:34

Clerk of Course :	Time Issued :	Chief Timekeeper : Ken Cooper
-------------------	---------------	-------------------------------

THESE RESULTS REMAIN PROVISIONAL FOR A MINIMUM OF 30 MINUTES FROM THE TIME OF ISSUE



CLASS RESULT - RACE 13

SOUND OF THUNDER

SUPPORTED BY PENNINE TEA AND COFFEE LTD OF HALIFAX

PI	No	Cl	Name	Machine	Laps	Time	MPH	Best Lap on	MPH
1	17	ST	Martyn GREEN	Triumph 675	8	9:06.24	79.09	1:05.86	7 81.99
2	48	ST	Chris GARDNER	Triumph 675	8	9:06.57	79.04	1:06.22	7 81.55
3	41	ST	Mark TOMKINSON	Triumph 675	8	9:09.52	78.61	1:05.61	6 82.30
4	711	ST	Gary HENRIKSEN	Aprilia 1000	8	10:02.70	71.68	1:13.13	3 73.84

Fastest Lap

41	ST	Mark TOMKINSON	Triumph 675	1:05.61	6	82.30
----	----	----------------	-------------	---------	---	-------

Race Qualifying Time - 10:00.86

Start Time : 15:24

HS Sports Timing and Results Systems - www.hssports.co.uk

07 May 12 15:35

Clerk of Course :

Time Issued :

Chief Timekeeper : Ken Cooper

THESE RESULTS REMAIN PROVISIONAL FOR A MINIMUM OF 30 MINUTES FROM THE TIME OF ISSUE

SOUND OF THUNDER

LAP TIMES - RACE 13

17 Martyn GREEN

Lap	1	2	3	4	5	6	7	8	9	10
1	1:14.29	1:07.75	1:06.57	1:05.95	1:06.21	1:06.71	1:05.86	1:06.97		

18 Lee VERNON

Lap	1	2	3	4	5	6	7	8	9	10
1	1:12.45	1:08.11	1:07.91	1:09.71	1:08.71	1:07.65	1:07.84	1:07.99		

22 Michael OLDKNOW

Lap	1	2	3	4	5	6	7	8	9	10
1	1:24.67	1:21.02	1:20.78	1:21.64	1:20.82	1:20.88	1:19.36			

24 Phil JOHNSON

Lap	1	2	3	4	5	6	7	8	9	10
1	1:14.72	1:10.47	1:10.19	1:10.06	1:09.42	1:09.18	1:09.18	1:09.50		

36 Gary DANGERFIELD

Lap	1	2	3	4	5	6	7	8	9	10
1	1:09.76	1:08.95	1:09.35	1:10.02	1:08.93	1:08.76	1:08.02	1:07.61		

41 Mark TOMKINSON

Lap	1	2	3	4	5	6	7	8	9	10
1	1:14.26	1:08.64	1:07.87	1:07.74	1:07.05	1:05.61	1:06.56	1:06.02		

48 Chris GARDNER

Lap	1	2	3	4	5	6	7	8	9	10
1	1:11.59	1:08.15	1:07.21	1:06.88	1:06.65	1:06.67	1:06.22	1:07.59		

88 David CARSON

Lap	1	2	3	4	5	6	7	8	9	10
1	1:16.17	1:11.13	1:11.10	1:10.70	1:10.64	1:09.76	1:10.39	1:10.57		

144 Keith SHEPHERD

Lap	1	2	3	4	5	6	7	8	9	10
1	1:16.73	1:11.12	1:11.27	1:10.48	1:10.90	1:10.29	1:09.87	1:10.44		

153 Martin HARVEY

Lap	1	2	3	4	5	6	7	8	9	10
1	1:18.16	1:11.21	1:11.42	1:10.39	1:11.27	1:09.69	1:09.71	1:09.61		

711 Gary HENRIKSEN

Lap	1	2	3	4	5	6	7	8	9	10
1	1:20.81	1:13.26	1:13.13	1:14.76	1:13.46	1:13.49	1:13.29	1:14.34		

771 Dominic HERBERTSON

Lap	1	2	3	4	5	6	7	8	9	10
1	1:17.23	1:11.61	1:11.16	1:10.31	1:10.41	1:09.57	1:09.77	1:10.71		

Lap Chart

SOUND OF THUNDER - RACE 13

Lap 1		Lap 2		Lap 3		Lap 4		Lap 5		Lap 6		Lap 7		Lap 8		Lap 9		Lap 10	
No	Time	No	Time	No	Time	No	Time	No	Time	No	Time	No	Time	No	Time	No	Time	No	Time
36	1:15.28	36	2:24.23	48	3:32.56	48	4:39.44	48	5:46.09	48	6:52.76	48	7:58.98	17	9:06.24				
48	1:17.20	48	2:25.35	36	3:33.58	17	4:40.49	17	5:46.70	17	6:53.41	17	7:59.27	48	9:06.57				
18	1:18.23	18	2:26.34	18	3:34.25	36	4:43.60	41	5:51.33	22	6:56.07 *1	41	8:03.50	41	9:09.52				
41	1:20.03	17	2:27.97	17	3:34.54	18	4:43.96	36	5:52.53	41	6:56.94	18	8:08.16	18	9:16.15				
17	1:20.22	41	2:28.67	41	3:36.54	41	4:44.28	18	5:52.67	18	7:00.32	36	8:09.31	36	9:16.92				
24	1:20.58	24	2:31.05	24	3:41.24	24	4:51.30	24	6:00.72	36	7:01.29	22	8:16.95 *1	24	9:28.58				
88	1:22.31	88	2:33.44	88	3:44.54	88	4:55.24	88	6:05.88	24	7:09.90	24	8:19.08	22	9:36.31 *1				
144	1:22.92	144	2:34.04	144	3:45.31	144	4:55.79	144	6:06.69	88	7:15.64	88	8:26.03	88	9:36.60				
771	1:23.26	771	2:34.87	771	3:46.03	771	4:56.34	771	6:06.75	771	7:16.32	771	8:26.09	771	9:36.80				
153	1:24.24	153	2:35.45	153	3:46.87	153	4:57.26	153	6:08.53	144	7:16.98	144	8:26.85	144	9:37.29				
711	1:26.97	711	2:40.23	711	3:53.36	711	5:08.12	711	6:21.58	153	7:18.22	153	8:27.93	153	9:37.54				
22	1:31.81	22	2:52.83	22	4:13.61	22	5:35.25			711	7:35.07	711	8:48.36	711	10:02.70				



LONG CIRCUIT RACING KART CLUB

RESULT - RACE 14

SUPPORTED BY

Pl	No	Cl	Name	Machine	Laps	Time	Behind	MPH	Best Lap on	MPH
1	68	K	Aaron SIFLEET	Honda Anderson	8	9:07.72		78.87	1:06.26	8 81.50
2	30	K	Andy DEAN	Honda SGH	8	9:18.23	10.51	77.39	1:08.46	7 78.88
3	155	K	Richard WATTS	Honda Anderson	8	9:28.52	20.80	75.99	1:07.97	7 79.45
4	10	K	Mark NEWTON	Honda Anderson	8	9:29.08	21.36	75.91	1:09.66	4 77.52
5	65	K	Duncan MARSHALL	Pavesi F1	8	9:30.37	22.65	75.74	1:09.59	7 77.60
6	75	K	Daniel TOWLE	Honda Anderson	8	9:52.26	44.54	72.94	1:11.80	8 75.21
7	25	K	Mark TILLEY	Honda Anderson	8	10:01.43	53.71	71.83	1:11.07	7 75.98
8	91	K	Phil ENDEAN	TM KV CRG	7	9:55.31	1 Lap	63.50	1:20.71	6 66.91
Not-Classified										
	66	K	Neil GOLDTHORPE	Honda SGM	7	9:06.21	DNF	69.20	1:14.50	5 72.48
	17	K	Aaron CROWE	Honda Anderson	2	2:22.11	DNF	76.00	1:09.43	2 77.78
	86	K	Lionel SIFLEET	Honda Anderson	1	1:06.78	DNF	80.86	1:06.51	1 81.19
	36	K	Paul WALLEY	Honda Anderson	0		Starter			
Fastest Lap										
	68	K	Aaron SIFLEET	Honda Anderson					1:06.26	8 81.50

Race Qualifying Time - 10:02.49 (K)

Start Time : 15:38

HS Sports Timing and Results Systems - www.hssports.co.uk

07 May 12 15:49

Clerk of Course :

Time Issued :

Chief Timekeeper : Ken Cooper

THESE RESULTS REMAIN PROVISIONAL FOR A MINIMUM OF 30 MINUTES FROM THE TIME OF ISSUE

LONG CIRCUIT RACING KART CLUB

LAP TIMES - RACE 14

10	Mark NEWTON										
	Lap	1	2	3	4	5	6	7	8	9	10
	1	1:15.52	1:11.58	1:10.75	1:09.66	1:09.78	1:10.25	1:09.79	1:10.08		

17	Aaron CROWE										
	Lap	1	2	3	4	5	6	7	8	9	10
	1	1:11.40	1:09.43								

25	Mark TILLEY										
	Lap	1	2	3	4	5	6	7	8	9	10
	1	1:23.86	1:17.58	1:15.54	1:13.41	1:12.42	1:13.71	1:11.07	1:11.14		

30	Andy DEAN										
	Lap	1	2	3	4	5	6	7	8	9	10
	1	1:11.30	1:10.49	1:09.05	1:10.15	1:09.15	1:10.08	1:08.46	1:09.14		

65	Duncan MARSHALL										
	Lap	1	2	3	4	5	6	7	8	9	10
	1	1:14.64	1:11.46	1:10.89	1:10.70	1:11.54	1:11.20	1:09.59	1:09.63		

66	Neil GOLDTHORPE										
	Lap	1	2	3	4	5	6	7	8	9	10
	1	1:24.88	1:18.43	1:16.54	1:16.26	1:14.50	1:16.83	1:17.12			

68	Aaron SIFLEET										
	Lap	1	2	3	4	5	6	7	8	9	10
	1	1:14.39	1:08.24	1:08.00	1:08.34	1:07.18	1:06.93	1:06.36	1:06.26		

75	Daniel TOWLE										
	Lap	1	2	3	4	5	6	7	8	9	10
	1	1:19.47	1:14.21	1:12.99	1:13.84	1:13.26	1:12.53	1:12.51	1:11.80		

86	Lionel SIFLEET										
	Lap	1	2	3	4	5	6	7	8	9	10
	1	1:06.51									

91	Phil ENDEAN										
	Lap	1	2	3	4	5	6	7	8	9	10
	1	1:29.31	1:24.88	1:26.35	1:24.55	1:24.24	1:20.71	1:22.36			

155	Richard WATTS										
	Lap	1	2	3	4	5	6	7	8	9	10
	1	1:18.10	1:12.69	1:11.79	1:11.06	1:09.51	1:08.15	1:07.97	1:08.01		

Lap Chart

LONG CIRCUIT RACING KART CLUB - RACE 14

Lap 1		Lap 2		Lap 3		Lap 4		Lap 5		Lap 6		Lap 7		Lap 8		Lap 9		Lap 10	
No	Time	No	Time	No	Time	No	Time	No	Time	No	Time	No	Time	No	Time	No	Time	No	Time
86	1:06.78	17	2:22.11	30	3:31.25	68	4:40.99	68	5:48.17	68	6:55.10	68	8:01.46	68	9:07.72				
30	1:11.71	30	2:22.20	68	3:32.65	30	4:41.40	30	5:50.55	30	7:00.63	30	8:09.09	30	9:18.23				
17	1:12.68	68	2:24.65	65	3:37.71	65	4:48.41	10	5:58.96	10	7:09.21	10	8:19.00	155	9:28.52				
65	1:15.36	65	2:26.82	10	3:39.52	10	4:49.18	65	5:59.95	65	7:11.15	155	8:20.51	10	9:29.08				
68	1:16.41	10	2:28.77	155	3:43.82	155	4:54.88	155	6:04.39	91	7:12.24 *1	65	8:20.74	65	9:30.37				
10	1:17.19	155	2:32.03	75	3:48.32	75	5:02.16	75	6:15.42	155	7:12.54	91	8:32.95 *1	75	9:52.26				
155	1:19.34	75	2:35.33	25	3:59.68	25	5:13.09	25	6:25.51	75	7:27.95	75	8:40.46	91	9:55.31 *1				
75	1:21.12	25	2:44.14	66	4:01.50	66	5:17.76	66	6:32.26	25	7:39.22	25	8:50.29	25	10:01.43				
66	1:26.53	66	2:44.96	91	4:23.45	91	5:48.00			66	7:49.09	66	9:06.21						
25	1:26.56	91	2:57.10																
91	1:32.22																		



STEEL FRAME 600 & PRE INJECTION 600

RESULT - RACE 15 / 15A

SUPPORTED BY LEE MARSH DESIGN OF CHESTERFIELD

PI	No	CI	Name	Machine	Laps	Time	Behind	MPH	Best Lap on	MPH
1	41	SF	Alex GALLEMORE	Honda	8	9:29.02		75.92	1:09.13	6 78.11
2	16	PI	Stu RILEY	Yamaha	8	9:32.26	3.24	75.49	1:09.02	5 78.24
3	29	SF	Dean EPHGRAVE	Honda	8	9:36.35	7.33	74.95	1:09.77	8 77.40
4	87	SF	Steve PRICE	Honda	8	9:36.42	7.40	74.95	1:09.96	6 77.19
5	22	PI	Richard SHIPLEY	Yamaha	8	9:43.68	14.66	74.01	1:09.97	7 77.18
6	63	PI	Jon SKELSON	Suzuki	8	9:47.56	18.54	73.52	1:12.31	4 74.68
7	122	PI	Brian SUDDS	Yamaha	8	9:53.67	24.65	72.77	1:11.83	7 75.18
8	110	SF	Stephen SMITH	Honda	8	9:56.90	27.88	72.37	1:11.03	7 76.02
9	18	PI	Justin STEPHENSON	Yamaha	8	10:03.75	34.73	71.55	1:12.31	6 74.68
10	23	SF	Lloyd HARRISON	Honda	8	10:09.47	40.45	70.88	1:14.08	7 72.89
11	11	PI	Anthony PORTER	Honda	8	10:26.27	57.25	68.98	1:15.73	3 71.31
12	76	SF	Mark SUMNER	Honda	8	10:36.81	1:07.79	67.84	1:15.89	3 71.16
13	30	SF	David SUTTON	Honda	8	10:42.84	1:13.82	67.20	1:18.09	4 69.15
14	27	PI	Marcus GOOSE	Yamaha	7	9:36.26	1 Lap	65.60	1:20.08	7 67.43

Fastest Lap

16	PI	Stu RILEY	Yamaha	1:09.02	5	78.24
41	SF	Alex GALLEMORE	Honda	1:09.13	6	78.11

Race Qualifying Time - 10:25.92 (SF)

Race Qualifying Time - 10:29.49 (PI)

Start Time : 15:55

HS Sports Timing and Results Systems - www.hssports.co.uk

07 May 12 16:06

Clerk of Course :	Time Issued :	Chief Timekeeper : Ken Cooper
-------------------	---------------	-------------------------------

THESE RESULTS REMAIN PROVISIONAL FOR A MINIMUM OF 30 MINUTES FROM THE TIME OF ISSUE



CLASS RESULT - RACE 15 / 15A

PRE INJECTION 600

SUPPORTED BY LEE MARSH DESIGN OF CHESTERFIELD

PI	No	CI	Name	Machine	Laps	Time	MPH	Best Lap on	MPH
1	16	PI	Stu RILEY	Yamaha	8	9:32.26	75.49	1:09.02	5 78.24
2	22	PI	Richard SHIPLEY	Yamaha	8	9:43.68	74.01	1:09.97	7 77.18
3	63	PI	Jon SKELSON	Suzuki	8	9:47.56	73.52	1:12.31	4 74.68
4	122	PI	Brian SUDDS	Yamaha	8	9:53.67	72.77	1:11.83	7 75.18
5	18	PI	Justin STEPHENSON	Yamaha	8	10:03.75	71.55	1:12.31	6 74.68
6	11	PI	Anthony PORTER	Honda	8	10:26.27	68.98	1:15.73	3 71.31
7	27	PI	Marcus GOOSE	Yamaha	7	9:36.26	65.60	1:20.08	7 67.43

Fastest Lap

16 PI Stu RILEY Yamaha 1:09.02 5 78.24

Race Qualifying Time - 10:29.49

Start Time : 15:55

HS Sports Timing and Results Systems - www.hssports.co.uk

07 May 12 16:07

Clerk of Course :

Time Issued :

Chief Timekeeper : Ken Cooper

THESE RESULTS REMAIN PROVISIONAL FOR A MINIMUM OF 30 MINUTES FROM THE TIME OF ISSUE



CLASS RESULT - RACE 15 / 15A

STEEL FRAME 600

SUPPORTED BY LEE MARSH DESIGN OF CHESTERFIELD

PI	No	CI	Name	Machine	Laps	Time	MPH	Best Lap on	MPH
1	41	SF	Alex GALLEMORE	Honda	8	9:29.02	75.92	1:09.13	6 78.11
2	29	SF	Dean EPHGRAVE	Honda	8	9:36.35	74.95	1:09.77	8 77.40
3	87	SF	Steve PRICE	Honda	8	9:36.42	74.95	1:09.96	6 77.19
4	110	SF	Stephen SMITH	Honda	8	9:56.90	72.37	1:11.03	7 76.02
5	23	SF	Lloyd HARRISON	Honda	8	10:09.47	70.88	1:14.08	7 72.89
6	76	SF	Mark SUMNER	Honda	8	10:36.81	67.84	1:15.89	3 71.16
7	30	SF	David SUTTON	Honda	8	10:42.84	67.20	1:18.09	4 69.15

Fastest Lap

41 SF Alex GALLEMORE Honda 1:09.13 6 78.11

Race Qualifying Time - 10:25.92

Start Time : 15:55

HS Sports Timing and Results Systems - www.hssports.co.uk

07 May 12 16:07

Clerk of Course :

Time Issued :

Chief Timekeeper : Ken Cooper

THESE RESULTS REMAIN PROVISIONAL FOR A MINIMUM OF 30 MINUTES FROM THE TIME OF ISSUE

STEEL FRAME 600 & PRE INJECTION 600

LAP TIMES - RACE 15 / 15A

11	Anthony PORTER										
	Lap	1	2	3	4	5	6	7	8	9	10
	1	1:19.06	1:15.84	1:15.73	1:17.13	1:17.05	1:16.32	1:17.81	1:20.97		
16	Stu RILEY										
	Lap	1	2	3	4	5	6	7	8	9	10
	1	1:15.15	1:10.56	1:09.30	1:10.76	1:09.02	1:10.02	1:10.41	1:10.84		
18	Justin STEPHENSON										
	Lap	1	2	3	4	5	6	7	8	9	10
	1	1:22.45	1:15.50	1:14.95	1:13.68	1:12.48	1:12.31	1:12.65	1:13.04		
22	Richard SHIPLEY										
	Lap	1	2	3	4	5	6	7	8	9	10
	1	1:15.66	1:11.59	1:12.55	1:12.03	1:12.47	1:11.56	1:09.97	1:11.81		
23	Lloyd HARRISON										
	Lap	1	2	3	4	5	6	7	8	9	10
	1	1:18.03	1:15.90	1:14.67	1:15.84	1:15.24	1:14.69	1:14.08	1:14.59		
27	Marcus GOOSE										
	Lap	1	2	3	4	5	6	7	8	9	10
	1	1:25.66	1:20.54	1:20.25	1:20.90	1:21.29	1:20.81	1:20.08			
29	Dean EPHGRAVE										
	Lap	1	2	3	4	5	6	7	8	9	10
	1	1:14.46	1:12.63	1:11.09	1:10.77	1:10.01	1:10.30	1:11.40	1:09.77		
30	David SUTTON										
	Lap	1	2	3	4	5	6	7	8	9	10
	1	1:25.81	1:19.82	1:18.11	1:18.09	1:19.14	1:18.75	1:18.31	1:18.14		
41	Alex GALLEMORE										
	Lap	1	2	3	4	5	6	7	8	9	10
	1	1:12.81	1:11.22	1:09.49	1:10.24	1:09.79	1:09.13	1:10.00	1:10.14		
63	Jon SKELSON										
	Lap	1	2	3	4	5	6	7	8	9	10
	1	1:13.82	1:13.15	1:12.56	1:12.31	1:12.46	1:12.42	1:12.40	1:12.69		
76	Mark SUMNER										
	Lap	1	2	3	4	5	6	7	8	9	10
	1	1:21.31	1:16.69	1:15.89	1:18.91	1:19.16	1:20.34	1:19.03	1:18.86		
87	Steve PRICE										
	Lap	1	2	3	4	5	6	7	8	9	10
	1	1:12.67	1:12.04	1:12.29	1:10.87	1:12.27	1:09.96	1:10.24	1:10.47		
110	Stephen SMITH										
	Lap	1	2	3	4	5	6	7	8	9	10
	1	1:20.89	1:15.70	1:13.93	1:12.90	1:12.97	1:11.42	1:11.03	1:11.33		

122 Brian SUDDS

Lap	1	2	3	4	5	6	7	8	9	10
1	1:16.64	1:13.29	1:14.85	1:12.72	1:13.30	1:12.39	1:11.83	1:12.36		

Lap Chart

STEEL FRAME 600 & PRE INJECTION 600 - RACE 15 / 15A

Lap 1		Lap 2		Lap 3		Lap 4		Lap 5		Lap 6		Lap 7		Lap 8		Lap 9		Lap 10	
No	Time	No	Time	No	Time	No	Time	No	Time	No	Time	No	Time	No	Time	No	Time	No	Time
87	1:18.28	41	2:30.23	41	3:39.72	41	4:49.96	41	5:59.75	41	7:08.88	41	8:18.88	41	9:29.02				
41	1:19.01	87	2:30.32	16	3:41.21	16	4:51.97	16	6:00.99	16	7:11.01	16	8:21.42	16	9:32.26				
63	1:19.57	16	2:31.91	87	3:42.61	87	4:53.48	29	6:04.88	29	7:15.18	87	8:25.95	27	9:36.26	*1			
29	1:20.38	63	2:32.72	29	3:44.10	29	4:54.87	87	6:05.75	87	7:15.71	29	8:26.58	29	9:36.35				
16	1:21.35	29	2:33.01	63	3:45.28	63	4:57.59	63	6:10.05	22	7:21.90	22	8:31.87	87	9:36.42				
22	1:21.70	22	2:33.29	22	3:45.84	22	4:57.87	22	6:10.34	63	7:22.47	63	8:34.87	22	9:43.68				
122	1:22.93	122	2:36.22	122	3:51.07	122	5:03.79	122	6:17.09	122	7:29.48	122	8:41.31	63	9:47.56				
23	1:24.46	23	2:40.36	23	3:55.03	110	5:10.15	110	6:23.12	110	7:34.54	110	8:45.57	122	9:53.67				
11	1:25.42	11	2:41.26	11	3:56.99	23	5:10.87	18	6:25.75	18	7:38.06	18	8:50.71	110	9:56.90				
110	1:27.62	110	2:43.32	110	3:57.25	18	5:13.27	23	6:26.11	23	7:40.80	23	8:54.88	18	10:03.75				
76	1:27.93	76	2:44.62	18	3:59.59	11	5:14.12	11	6:31.17	11	7:47.49	11	9:05.30	23	10:09.47				
18	1:29.14	18	2:44.64	76	4:00.51	76	5:19.42	76	6:38.58	76	7:58.92	76	9:17.95	11	10:26.27				
27	1:32.39	30	2:52.30	30	4:10.41	30	5:28.50	30	6:47.64	30	8:06.39	30	9:24.70	76	10:36.81				
30	1:32.48	27	2:52.93	27	4:13.18	27	5:34.08	27	6:55.37	27	8:16.18			30	10:42.84				



OPEN SOLOS

RESULT - RACE 16

SUPPORTED BY TWO WHEEL CENTRE & PROTYRE LTD

Pl	No	Cl	Name	Machine	Laps	Time	Behind	MPH	Best Lap on	MPH
1	4	OP	Jim HODSON	Yamaha	8	8:29.92		84.72	1:01.75	3 87.45
2	86	OP	Phil WORTHINGTON	Suzuki	8	8:36.47	6.55	83.64	1:02.93	8 85.81
3	36	OP	Jamie PEARSON	Honda	8	8:37.01	7.09	83.56	1:01.87	8 87.28
4	95	OP	Danny SMITH	Yamaha	8	8:48.36	18.44	81.76	1:04.23	6 84.07
5	10	OP	James PROFFITT	Yamaha	8	9:20.52	50.60	77.07	1:08.40	5 78.95
6	16	OP	Dean CULLEY	Yamaha	8	9:22.90	52.98	76.75	1:08.13	8 79.26
7	12	OP	Peter SYMES	Suzuki 750	8	9:24.23	54.31	76.56	1:08.26	7 79.11
8	78	OP	Mark MEAKIN	Suzuki	7	8:51.47	1 Lap	71.12	1:13.06	6 73.91
9	96	OP	Simon GIBBONS	Honda	7	9:00.16	1 Lap	69.98	1:13.62	7 73.35

Fastest Lap

4	OP	Jim HODSON	Yamaha	1:01.75	3	87.45
---	----	------------	--------	---------	---	-------

Race Qualifying Time - 9:20.91 (OP)

Start Time : 16:10

HS Sports Timing and Results Systems - www.hssports.co.uk

07 May 12 16:19

Clerk of Course :

Time Issued :

Chief Timekeeper : Ken Cooper

THESE RESULTS REMAIN PROVISIONAL FOR A MINIMUM OF 30 MINUTES FROM THE TIME OF ISSUE

OPEN SOLOS

LAP TIMES - RACE 16

4	Jim HODSON									
Lap	1	2	3	4	5	6	7	8	9	10
1	1:04.60	1:02.44	1:01.75	1:03.57	1:03.40	1:04.29	1:02.52	1:02.12		

10	James PROFFITT									
Lap	1	2	3	4	5	6	7	8	9	10
1	1:12.71	1:09.40	1:08.43	1:09.26	1:08.40	1:08.88	1:08.44	1:08.65		

12	Peter SYMES									
Lap	1	2	3	4	5	6	7	8	9	10
1	1:10.78	1:09.75	1:09.95	1:11.07	1:10.78	1:08.87	1:08.26	1:08.75		

16	Dean CULLEY									
Lap	1	2	3	4	5	6	7	8	9	10
1	1:12.23	1:09.74	1:10.27	1:09.50	1:09.53	1:08.66	1:08.76	1:08.13		

36	Jamie PEARSON									
Lap	1	2	3	4	5	6	7	8	9	10
1	1:06.99	1:05.36	1:04.32	1:02.48	1:02.57	1:03.82	1:03.85	1:01.87		

78	Mark MEAKIN									
Lap	1	2	3	4	5	6	7	8	9	10
1	1:14.34	1:15.18	1:16.54	1:16.28	1:14.91	1:13.06	1:14.06			

86	Phil WORTHINGTON									
Lap	1	2	3	4	5	6	7	8	9	10
1	1:06.89	1:04.10	1:03.47	1:03.05	1:03.40	1:03.54	1:03.59	1:02.93		

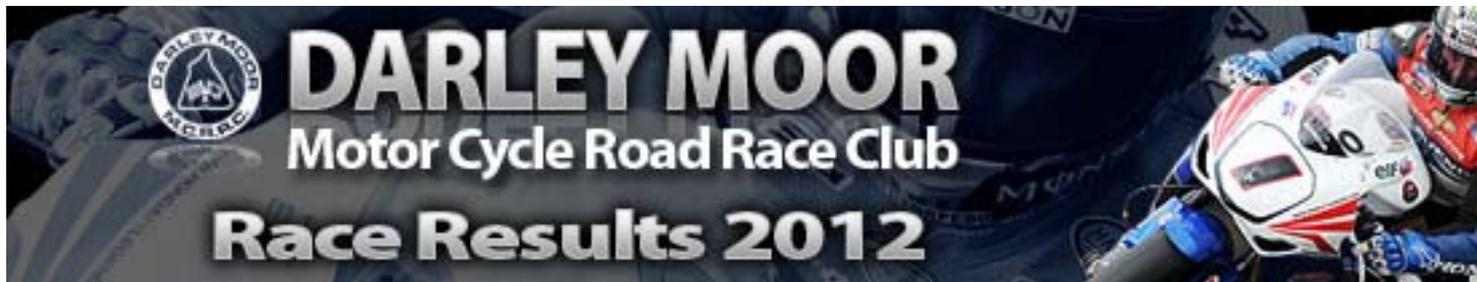
95	Danny SMITH									
Lap	1	2	3	4	5	6	7	8	9	10
1	1:07.48	1:05.07	1:04.69	1:04.72	1:04.44	1:04.23	1:05.79	1:06.77		

96	Simon GIBBONS									
Lap	1	2	3	4	5	6	7	8	9	10
1	1:17.89	1:18.34	1:16.19	1:16.31	1:15.17	1:15.21	1:13.62			

Lap Chart

OPEN SOLOS - RACE 16

Lap 1		Lap 2		Lap 3		Lap 4		Lap 5		Lap 6		Lap 7		Lap 8		Lap 9		Lap 10	
No	Time	No	Time	No	Time	No	Time	No	Time	No	Time	No	Time	No	Time	No	Time	No	Time
4	1:09.83	4	2:12.27	4	3:14.02	4	4:17.59	4	5:20.99	4	6:25.28	4	7:27.80	4	8:29.92				
86	1:12.39	86	2:16.49	86	3:19.96	86	4:23.01	86	5:26.41	86	6:29.95	86	7:33.54	86	8:36.47				
95	1:12.65	95	2:17.72	95	3:22.41	36	4:24.90	36	5:27.47	36	6:31.29	36	7:35.14	36	8:37.01				
36	1:12.74	36	2:18.10	36	3:22.42	95	4:27.13	95	5:31.57	96	6:31.33 *1	78	7:37.41 *1	95	8:48.36				
12	1:16.80	12	2:26.55	12	3:36.50	10	4:46.15	10	5:54.55	95	6:35.80	95	7:41.59	78	8:51.47 *1				
16	1:18.31	16	2:28.05	10	3:36.89	12	4:47.57	16	5:57.35	10	7:03.43	96	7:46.54 *1	96	9:00.16 *1				
10	1:19.06	10	2:28.46	16	3:38.32	16	4:47.82	12	5:58.35	16	7:06.01	10	8:11.87	10	9:20.52				
78	1:21.44	78	2:36.62	78	3:53.16	78	5:09.44	78	6:24.35	12	7:07.22	16	8:14.77	16	9:22.90				
96	1:25.32	96	2:43.66	96	3:59.85	96	5:16.16					12	8:15.48	12	9:24.23				



FORMULA 600 & FORMULA DARLEY

RESULT - RACE 17 / 17A

SUPPORTED BY HEATHYARDS LTD & BROOKSIDE PRESS DESIGN & PRINT LTD

Pl	No	Cl	Name	Machine	Laps	Time	Behind	MPH	Best Lap on	MPH
1	46	F6	Richard WARDLE	Kawasaki	4	4:13.92		85.07	1:01.66	3 87.58
2	4	F6	Jim HODSON	Yamaha	4	4:19.66	5.74	83.19	1:02.26	4 86.73
3	60	F6	Phil GIBBON	Honda	4	4:20.13	6.21	83.04	1:02.06	4 87.01
4	44	F6	Rob HODSON	Yamaha	4	4:21.64	7.72	82.56	1:03.45	4 85.11
5	6	F6	Jim BARNETT	Suzuki	4	4:43.07	29.15	76.31	1:08.25	4 79.12
6	80	F6	Jarvis ADAMS	Honda	4	4:46.30	32.38	75.45	1:08.44	4 78.90
7	36	FD	Gary DANGERFIELD	Suzuki SV 650	4	4:47.53	33.61	75.12	1:08.34	4 79.02
8	26	F6	Steve MELLOR	Kawasaki	4	4:51.74	37.82	74.04	1:10.64	4 76.44
9	24	FD	Phil JOHNSON	Suzuki SV 650	4	4:51.80	37.88	74.02	1:09.75	3 77.42
10	78	F6	Steve HALL	Suzuki	4	4:57.06	43.14	72.71	1:10.71	4 76.37
11	771	FD	Dominic HERBERTSON	Suzuki SV650	4	4:57.39	43.47	72.63	1:10.51	4 76.58
12	88	FD	David CARSON	Suzuki SV 650	4	5:00.91	46.99	71.78	1:11.88	3 75.13
13	27	FD	Gary GITTINS	Suzuki SV 650	4	5:03.59	49.67	71.15	1:12.84	2 74.14
14	153	FD	Martin HARVEY	Kawasaki ER650	4	5:05.90	51.98	70.61	1:13.06	3 73.91
15	144	FD	Keith SHEPHERD	Suzuki SV650	4	5:10.96	57.04	69.46	1:11.71	3 75.30
16	77	FD	Kev CARRINGTON	Hornet 600	4	5:12.47	58.55	69.13	1:14.85	2 72.14
Not-Classified										
17	F6	Martyn GREEN	Triumph 675	4	4:38.89	DNF	77.45	1:06.06	4 81.74	
71	F6	Adam SMITH	Suzuki	3	4:11.04	DNF	64.53	1:20.59	2 67.01	
22	FD	Michael OLDKNOW	Honda CB 500	3	4:12.99	DNF	64.03	1:19.71	3 67.75	

Fastest Lap

46	F6	Richard WARDLE	Kawasaki	1:01.66	3 87.58
36	FD	Gary DANGERFIELD	Suzuki SV 650	1:08.34	4 79.02

RED FLAGGED RACE ===== No. 144 - Time includes a 10 second jump start penalty

Race Qualifying Time - 4:39.31 (F6)

Race Qualifying Time - 5:16.28 (FD)

Start Time : 16:24

HS Sports Timing and Results Systems - www.hssports.co.uk

07 May 12 16:33

Clerk of Course :	Time Issued :	Chief Timekeeper : Ken Cooper
-------------------	---------------	-------------------------------

THESE RESULTS REMAIN PROVISIONAL FOR A MINIMUM OF 30 MINUTES FROM THE TIME OF ISSUE



CLASS RESULT - RACE 17 / 17A

FORMULA 600

SUPPORTED BY HEATHYARDS LTD & BROOKSIDE PRESS DESIGN & PRINT LTD

PI	No	Cl	Name	Machine	Laps	Time	MPH	Best Lap on	MPH
1	46	F6	Richard WARDLE	Kawasaki	4	4:13.92	85.07	1:01.66	3 87.58
2	4	F6	Jim HODSON	Yamaha	4	4:19.66	83.19	1:02.26	4 86.73
3	60	F6	Phil GIBBON	Honda	4	4:20.13	83.04	1:02.06	4 87.01
4	44	F6	Rob HODSON	Yamaha	4	4:21.64	82.56	1:03.45	4 85.11
5	6	F6	Jim BARNETT	Suzuki	4	4:43.07	76.31	1:08.25	4 79.12
6	80	F6	Jarvis ADAMS	Honda	4	4:46.30	75.45	1:08.44	4 78.90
7	26	F6	Steve MELLOR	Kawasaki	4	4:51.74	74.04	1:10.64	4 76.44
8	78	F6	Steve HALL	Suzuki	4	4:57.06	72.71	1:10.71	4 76.37

Not-Classified

17	F6	Martyn GREEN	Triumph 675	4	4:38.89	DNF	77.45	1:06.06	4 81.74
71	F6	Adam SMITH	Suzuki	3	4:11.04	DNF	64.53	1:20.59	2 67.01

Fastest Lap

46	F6	Richard WARDLE	Kawasaki					1:01.66	3 87.58
----	----	----------------	----------	--	--	--	--	---------	---------

RED FLAGGED RACE ===== No. 144 - Time includes a 10 second jump start penalty

Race Qualifying Time - 4:39.31

Start Time : 16:24

HS Sports Timing and Results Systems - www.hssports.co.uk

07 May 12 16:34

Clerk of Course :	Time Issued :	Chief Timekeeper : Ken Cooper
-------------------	---------------	-------------------------------

THESE RESULTS REMAIN PROVISIONAL FOR A MINIMUM OF 30 MINUTES FROM THE TIME OF ISSUE



CLASS RESULT - RACE 17 / 17A

FORMULA DARLEY

SUPPORTED BY HEATHYARDS LTD & BROOKSIDE PRESS DESIGN & PRINT LTD

PI	No	CI	Name	Machine	Laps	Time	MPH	Best Lap on	MPH
1	36	FD	Gary DANGERFIELD	Suzuki SV 650	4	4:47.53	75.12	1:08.34	4 79.02
2	24	FD	Phil JOHNSON	Suzuki SV 650	4	4:51.80	74.02	1:09.75	3 77.42
3	771	FD	Dominic HERBERTSON	Suzuki SV650	4	4:57.39	72.63	1:10.51	4 76.58
4	88	FD	David CARSON	Suzuki SV 650	4	5:00.91	71.78	1:11.88	3 75.13
5	27	FD	Gary GITTINS	Suzuki SV 650	4	5:03.59	71.15	1:12.84	2 74.14
6	153	FD	Martin HARVEY	Kawasaki ER650	4	5:05.90	70.61	1:13.06	3 73.91
7	144	FD	Keith SHEPHERD	Suzuki SV650	4	5:10.96	69.46	1:11.71	3 75.30
8	77	FD	Kev CARRINGTON	Hornet 600	4	5:12.47	69.13	1:14.85	2 72.14

Not-Classified

22	FD	Michael OLDKNOW	Honda CB 500	3	4:12.99	DNF	64.03	1:19.71	3 67.75
----	----	-----------------	--------------	---	---------	-----	-------	---------	---------

Fastest Lap

36	FD	Gary DANGERFIELD	Suzuki SV 650					1:08.34	4 79.02
----	----	------------------	---------------	--	--	--	--	---------	---------

RED FLAGGED RACE ===== No. 144 - Time includes a 10 second jump start penalty

Race Qualifying Time - 5:16.28

Start Time : 16:24

HS Sports Timing and Results Systems - www.hssports.co.uk

07 May 12 16:34

Clerk of Course :

Time Issued :

Chief Timekeeper : Ken Cooper

THESE RESULTS REMAIN PROVISIONAL FOR A MINIMUM OF 30 MINUTES FROM THE TIME OF ISSUE

FORMULA 600 & FORMULA DARLEY

LAP TIMES - RACE 17 / 17A

4	Jim HODSON										
	Lap	1	2	3	4	5	6	7	8	9	10
	1	1:05.65	1:03.60	1:02.85	1:02.26						
6	Jim BARNETT										
	Lap	1	2	3	4	5	6	7	8	9	10
	1	1:11.29	1:09.03	1:08.63	1:08.25						
17	Martyn GREEN										
	Lap	1	2	3	4	5	6	7	8	9	10
	1	1:13.49	1:06.89	1:06.36	1:06.06						
22	Michael OLDKNOW										
	Lap	1	2	3	4	5	6	7	8	9	10
	1	1:24.89	1:20.62	1:19.71							
24	Phil JOHNSON										
	Lap	1	2	3	4	5	6	7	8	9	10
	1	1:15.13	1:10.54	1:09.75	1:10.27						
26	Steve MELLOR										
	Lap	1	2	3	4	5	6	7	8	9	10
	1	1:12.75	1:11.24	1:11.34	1:10.64						
27	Gary GITTINS										
	Lap	1	2	3	4	5	6	7	8	9	10
	1	1:17.96	1:12.84	1:13.09	1:13.25						
36	Gary DANGERFIELD										
	Lap	1	2	3	4	5	6	7	8	9	10
	1	1:14.41	1:09.56	1:08.97	1:08.34						
44	Rob HODSON										
	Lap	1	2	3	4	5	6	7	8	9	10
	1	1:05.28	1:03.50	1:04.13	1:03.45						
46	Richard WARDLE										
	Lap	1	2	3	4	5	6	7	8	9	10
	1	1:03.34	1:02.04	1:01.66	1:01.68						
60	Phil GIBBON										
	Lap	1	2	3	4	5	6	7	8	9	10
	1	1:06.04	1:03.53	1:03.10	1:02.06						
71	Adam SMITH										
	Lap	1	2	3	4	5	6	7	8	9	10
	1	1:22.07	1:20.59	1:21.17							
77	Kev CARRINGTON										
	Lap	1	2	3	4	5	6	7	8	9	10
	1	1:20.00	1:14.85	1:15.86	1:15.07						

78	Steve HALL										
	Lap	1	2	3	4	5	6	7	8	9	10
	1	1:16.11	1:12.67	1:11.72	1:10.71						

80	Jarvis ADAMS										
	Lap	1	2	3	4	5	6	7	8	9	10
	1	1:12.74	1:10.56	1:08.58	1:08.44						

88	David CARSON										
	Lap	1	2	3	4	5	6	7	8	9	10
	1	1:17.30	1:13.01	1:11.88	1:12.21						

144	Keith SHEPHERD										
	Lap	1	2	3	4	5	6	7	8	9	10
	1	1:17.44	1:12.94	1:11.71	1:12.21						

153	Martin HARVEY										
	Lap	1	2	3	4	5	6	7	8	9	10
	1	1:19.13	1:13.74	1:13.06	1:13.38						

771	Dominic HERBERTSON										
	Lap	1	2	3	4	5	6	7	8	9	10
	1	1:16.47	1:12.29	1:11.83	1:10.51						

Lap Chart

FORMULA 600 & FORMULA DARLEY - RACE 17 / 17A

Lap 1		Lap 2		Lap 3		Lap 4		Lap 5		Lap 6		Lap 7		Lap 8		Lap 9		Lap 10	
No	Time	No	Time	No	Time	No	Time	No	Time	No	Time	No	Time	No	Time	No	Time	No	Time
46	1:08.54	46	2:10.58	46	3:12.24	46	4:13.92												
44	1:10.56	44	2:14.06	4	3:17.40	4	4:19.66												
4	1:10.95	4	2:14.55	60	3:18.07	60	4:20.13												
60	1:11.44	60	2:14.97	44	3:18.19	44	4:21.64												
6	1:17.16	6	2:26.19	17	3:32.83	17	4:38.89												
26	1:18.52	17	2:26.47	6	3:34.82	6	4:43.07												
80	1:18.72	80	2:29.28	80	3:37.86	80	4:46.30												
17	1:19.58	26	2:29.76	36	3:39.19	36	4:47.53												
36	1:20.66	36	2:30.22	26	3:41.10	26	4:51.74												
24	1:21.24	24	2:31.78	24	3:41.53	24	4:51.80												
78	1:21.96	78	2:34.63	78	3:46.35	78	4:57.06												
771	1:22.76	771	2:35.05	771	3:46.88	771	4:57.39												
88	1:23.81	88	2:36.82	88	3:48.70	88	5:00.91												
144	1:24.10	144	2:37.04	144	3:48.75	27	5:03.59												
27	1:24.41	27	2:37.25	27	3:50.34	153	5:05.90												
153	1:25.72	153	2:39.46	153	3:52.52	144	5:10.96												
77	1:26.69	77	2:41.54	77	3:57.40	77	5:12.47												
71	1:29.28	71	2:49.87	71	4:11.04														
22	1:32.66	22	2:53.28	22	4:12.99														



SIDECARS

RESULT - RACE 18

SUPPORTED BY THE DARLEY DINER & WILLOW CATERING

Pl	No	Cl	Name	Machine	Laps	Time	Behind	MPH	Best Lap on	MPH
1	4	SC	HANKS/ HANKS-ELLIOTT	Molyneux Rose 600	8	9:37.23		74.84	1:10.24	2 76.88
2	46	SC	EADES/ GREENSMITH	Greenant 1000	8	9:45.08	7.85	73.84	1:11.32	4 75.72
3	75	SC	SHIPLEY/ CUNLIFFE	Suzuki 600	8	9:59.30	22.07	72.08	1:12.86	2 74.11
4	11	SC	ALFLATT/ LANE	Baker 600	8	10:01.54	24.31	71.82	1:12.35	5 74.64
5	36	SC	THOMAS/ ASLAKSEN	REA 1000	8	10:06.80	29.57	71.19	1:12.40	6 74.59
6	6	SC	WILLIAMS/ WILLIAMS	MRE Kawasaki 600	8	10:11.91	34.68	70.60	1:13.77	6 73.20
7	13	SC	BROADSTOCK/ TRUMAN	STR 1000	8	10:16.42	39.19	70.08	1:14.69	2 72.30
8	128	SC	HORTON/ GASSON	Suzuki 600	8	10:17.66	40.43	69.94	1:13.53	8 73.44
9	12	SC	ELLISON/ KEMP	RCN 1000	7	10:00.85	1 Lap	62.91	1:20.89	7 66.76

Fastest Lap

4	SC	HANKS/ HANKS-ELLIOTT	Molyneux Rose 600						1:10.24	2 76.88
---	----	----------------------	-------------------	--	--	--	--	--	---------	---------

Race Qualifying Time - 10:34.95 (SC)

Start Time : 16:43

HS Sports Timing and Results Systems - www.hssports.co.uk

07 May 12 16:53

Clerk of Course :

Time Issued :

Chief Timekeeper : Ken Cooper

THESE RESULTS REMAIN PROVISIONAL FOR A MINIMUM OF 30 MINUTES FROM THE TIME OF ISSUE

SIDECARS

LAP TIMES - RACE 18

4	HANKS/ HANKS-ELLIOTT									
Lap	1	2	3	4	5	6	7	8	9	10
1	1:13.40	1:10.24	1:10.82	1:11.51	1:10.50	1:11.63	1:10.83	1:10.99		

6	WILLIAMS/ WILLIAMS									
Lap	1	2	3	4	5	6	7	8	9	10
1	1:19.32	1:17.00	1:15.38	1:14.86	1:15.03	1:13.77	1:14.33	1:14.38		

11	ALFLATT/ LANE									
Lap	1	2	3	4	5	6	7	8	9	10
1	1:17.00	1:15.67	1:14.50	1:12.95	1:12.35	1:13.11	1:14.56	1:13.92		

12	ELLISON/ KEMP									
Lap	1	2	3	4	5	6	7	8	9	10
1	1:28.96	1:27.78	1:26.13	1:23.71	1:23.54	1:20.98	1:20.89			

13	BROADSTOCK/ TRUMAN									
Lap	1	2	3	4	5	6	7	8	9	10
1	1:19.67	1:14.69	1:15.59	1:14.75	1:15.58	1:15.52	1:16.13	1:16.38		

36	THOMAS/ ASLAKSEN									
Lap	1	2	3	4	5	6	7	8	9	10
1	1:18.58	1:14.96	1:14.89	1:16.93	1:12.91	1:12.40	1:13.64	1:14.79		

46	EADES/ GREENSMITH									
Lap	1	2	3	4	5	6	7	8	9	10
1	1:14.26	1:11.49	1:11.89	1:11.32	1:11.97	1:12.42	1:11.96	1:12.15		

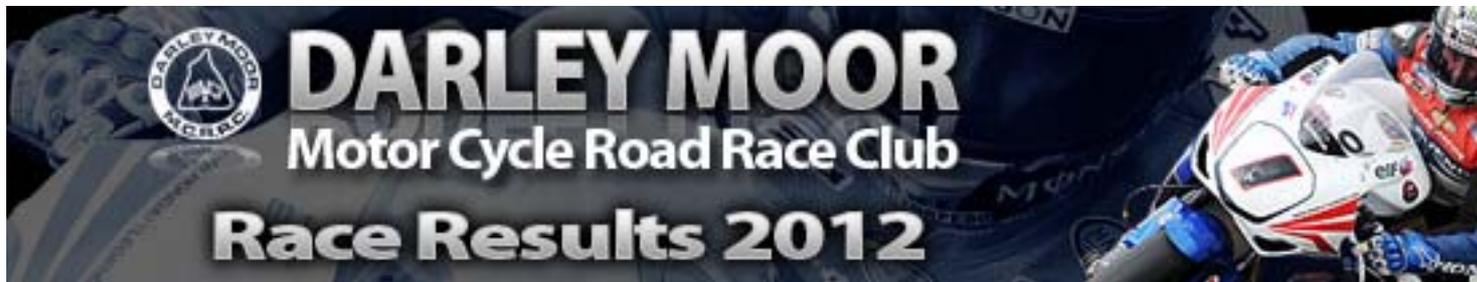
75	SHIPLEY/ CUNLIFFE									
Lap	1	2	3	4	5	6	7	8	9	10
1	1:14.16	1:12.86	1:13.16	1:13.04	1:12.95	1:14.39	1:13.68	1:17.89		

128	HORTON/ GASSON									
Lap	1	2	3	4	5	6	7	8	9	10
1	1:20.39	1:19.08	1:16.11	1:16.18	1:15.09	1:14.73	1:14.94	1:13.53		

Lap Chart

SIDECARS - RACE 18

Lap 1		Lap 2		Lap 3		Lap 4		Lap 5		Lap 6		Lap 7		Lap 8		Lap 9		Lap 10	
No	Time	No	Time	No	Time	No	Time	No	Time	No	Time	No	Time	No	Time	No	Time	No	Time
4	1:20.71	4	2:30.95	4	3:41.77	4	4:53.28	4	6:03.78	4	7:15.41	4	8:26.24	4	9:37.23				
75	1:21.33	46	2:33.37	46	3:45.26	46	4:56.58	46	6:08.55	12	7:18.98 *1	46	8:32.93	46	9:45.08				
46	1:21.88	75	2:34.19	75	3:47.35	75	5:00.39	75	6:13.34	46	7:20.97	12	8:39.96 *1	75	9:59.30				
11	1:24.48	11	2:40.15	11	3:54.65	11	5:07.60	11	6:19.95	75	7:27.73	75	8:41.41	12	10:00.85 *1				
36	1:26.28	36	2:41.24	36	3:56.13	13	5:12.81	36	6:25.97	11	7:33.06	11	8:47.62	11	10:01.54				
6	1:27.16	13	2:42.47	13	3:58.06	36	5:13.06	13	6:28.39	36	7:38.37	36	8:52.01	36	10:06.80				
13	1:27.78	6	2:44.16	6	3:59.54	6	5:14.40	6	6:29.43	6	7:43.20	6	8:57.53	6	10:11.91				
128	1:28.00	128	2:47.08	128	4:03.19	128	5:19.37	128	6:34.46	13	7:43.91	13	9:00.04	13	10:16.42				
12	1:37.82	12	3:05.60	12	4:31.73	12	5:55.44			128	7:49.19	128	9:04.13	128	10:17.66				



NEWCOMERS RESULT - RACE 19

SUPPORTED BY

Pl	No	Cl	Name	Machine	Laps	Time	Behind	MPH	Best Lap on	MPH
1	36	N	Jamie PEARSON	Honda 1000	8	9:50.83		73.12	1:04.54	3 83.67
2	122	N	Brian SUDDS	Yamaha 600	8	9:56.17	5.34	72.46	1:08.24	7 79.13
3	48	N	Chris GARDNER	Triumph 675	8	10:00.37	9.54	71.96	1:06.06	7 81.74
4	41	N	Mark TOMKINSON	Triumph 675	8	10:02.32	11.49	71.72	1:06.09	7 81.71
5	16	N	Dean CULLEY	Yamaha 1000	8	10:02.80	11.97	71.67	1:06.19	6 81.58
6	10	N	James PROFFITT	Yamaha 1000	8	10:11.13	20.30	70.69	1:07.44	5 80.07
7	26	N	Steve MELLOR	Kawasaki 600	8	10:21.11	30.28	69.55	1:09.78	4 77.39
8	28	N	Kennan ARMSTRONG	Aprilia 125	8	10:22.24	31.41	69.43	1:16.19	8 70.88
9	74	N	Joey THOMPSON	Aprilia 125	8	10:35.61	44.78	67.97	1:17.81	3 69.40
10	96	N	Simon GIBBONS	Honda 1000	8	10:38.35	47.52	67.67	1:10.38	5 76.73
Not-Classified										
303	N	Aiden WALKER	Aprilia 125	4	5:26.99	DNF	66.06	1:19.57	4 67.86	
78	N	Mark MEAKIN	Suzuki 1000	3	4:42.03	DNF	57.44	1:11.53	3 75.49	
Fastest Lap										
36	N	Jamie PEARSON	Honda 1000						1:04.54	3 83.67

Race Qualifying Time - 10:49.91 (N)

Start Time : 16:59

HS Sports Timing and Results Systems - www.hssports.co.uk

07 May 12 17:10

Clerk of Course :

Time Issued :

Chief Timekeeper : Ken Cooper

THESE RESULTS REMAIN PROVISIONAL FOR A MINIMUM OF 30 MINUTES FROM THE TIME OF ISSUE

NEWCOMERS

LAP TIMES - RACE 19

10	James PROFFITT										
	Lap	1	2	3	4	5	6	7	8	9	10
	1	1:09.44	1:07.90	1:07.71	1:07.71	1:07.44	1:08.08	1:08.36	1:07.78		

16	Dean CULLEY										
	Lap	1	2	3	4	5	6	7	8	9	10
	1	1:08.23	1:07.76	1:06.93	1:07.19	1:07.24	1:06.19	1:06.59	1:06.38		

26	Steve MELLOR										
	Lap	1	2	3	4	5	6	7	8	9	10
	1	1:12.42	1:10.58	1:10.33	1:09.78	1:10.26	1:10.60	1:10.72	1:10.56		

28	Kennan ARMSTRONG										
	Lap	1	2	3	4	5	6	7	8	9	10
	1	1:18.68	1:17.53	1:16.80	1:16.74	1:16.79	1:16.53	1:16.44	1:16.19		

36	Jamie PEARSON										
	Lap	1	2	3	4	5	6	7	8	9	10
	1	1:05.94	1:06.38	1:04.54	1:04.84	1:06.06	1:05.47	1:05.72	1:06.01		

41	Mark TOMKINSON										
	Lap	1	2	3	4	5	6	7	8	9	10
	1	1:12.92	1:10.19	1:07.30	1:07.02	1:07.14	1:07.23	1:06.09	1:08.38		

48	Chris GARDNER										
	Lap	1	2	3	4	5	6	7	8	9	10
	1	1:12.59	1:10.98	1:08.61	1:06.10	1:07.27	1:06.71	1:06.06	1:06.22		

74	Joey THOMPSON										
	Lap	1	2	3	4	5	6	7	8	9	10
	1	1:18.38	1:19.07	1:17.81	1:19.30	1:18.49	1:18.69	1:19.08	1:18.40		

78	Mark MEAKIN										
	Lap	1	2	3	4	5	6	7	8	9	10
	1	1:11.97	1:12.01	1:11.53							

96	Simon GIBBONS										
	Lap	1	2	3	4	5	6	7	8	9	10
	1	1:12.85	1:10.69	1:11.99	1:11.94	1:10.38	1:10.67	1:11.20	1:11.00		

122	Brian SUDDS										
	Lap	1	2	3	4	5	6	7	8	9	10
	1	1:13.65	1:10.61	1:10.39	1:10.17	1:09.72	1:09.19	1:08.24	1:08.41		

303	Aiden WALKER										
	Lap	1	2	3	4	5	6	7	8	9	10
	1	1:20.79	1:19.72	1:20.02	1:19.57						

Lap Chart

NEWCOMERS - RACE 19

Lap 1		Lap 2		Lap 3		Lap 4		Lap 5		Lap 6		Lap 7		Lap 8		Lap 9		Lap 10	
No	Time	No	Time	No	Time	No	Time	No	Time	No	Time	No	Time	No	Time	No	Time	No	Time
74	1:24.77	28	2:42.75	28	3:59.55	28	5:16.29	122	6:30.33	36	7:39.10	36	8:44.82	36	9:50.83				
28	1:25.22	74	2:43.84	74	4:01.65	122	5:20.61	28	6:33.08	122	7:39.52	122	8:47.76	122	9:56.17				
303	1:27.68	303	2:47.40	303	4:07.42	74	5:20.95	36	6:33.63	41	7:47.85	41	8:53.94	48	10:00.37				
122	1:49.44	122	3:00.05	122	4:10.44	303	5:26.99	74	6:39.44	48	7:48.09	48	8:54.15	41	10:02.32				
26	2:08.28	36	3:18.19	36	4:22.73	36	5:27.57	41	6:40.62	28	7:49.61	16	8:56.42	16	10:02.80				
48	2:08.42	26	3:18.86	41	4:26.46	41	5:33.48	48	6:41.38	16	7:49.83	10	9:03.35	10	10:11.13				
41	2:08.97	41	3:19.16	48	4:28.01	48	5:34.11	16	6:43.64	10	7:54.99	28	9:06.05	26	10:21.11				
36	2:11.81	48	3:19.40	26	4:29.19	16	5:36.40	10	6:46.91	74	7:58.13	26	9:10.55	28	10:22.24				
16	2:14.52	16	3:22.28	16	4:29.21	26	5:38.97	26	6:49.23	26	7:59.83	74	9:17.21	74	10:35.61				
10	2:16.15	10	3:24.05	10	4:31.76	10	5:39.47	96	7:05.48	96	8:16.15	96	9:27.35	96	10:38.35				
78	2:18.49	78	3:30.50	78	4:42.03	96	5:55.10												
96	2:20.48	96	3:31.17	96	4:43.16														